

ELECTRONIC TODAY INTERNATIONAL TODAY



UNIQUE SPEAKERS

Technics SB10s examined in detail

BUILD A CAR ALARM

With exit/entry delay

System 80 reviewed



WIN A RADOFIN TELETEXT DECODER

The easiest way to get a better sound system.



Put in a Maxell Cassette.

You'll soon discover why most critics recognise Maxell as the finest recording tape money can buy.

For example, every batch of the magnetic oxide particles we use to coat our tape is run through an electron microscope.

If it isn't perfect, we don't use it.

On some brands of

tape the magnetic oxide particles fall off as the tape gets older, taking some of your music with them.

So we developed a special binding process to make sure they stay on, even after years of use.

Why do we go to so much trouble?

It stands to reason that if you use better tape, your sound system will sound better.




ADDITIONS TO 'THE FAMILY'

THESE PAST FEW WEEKS have seen the culmination of some nine months or more of planning and production effort here with the launch of not one, but two new magazines from the ETI group. First off the rank was COMDEC Business Computer Magazine. This publication will be of special interest to many ETI readers as well as people you undoubtedly know who need or want to know about computers but are unfamiliar with the jargon and the technicalities. COMDEC is written in English — probably a first for a magazine of this type! This first issue is the 1981/82 Yearbook and contains a range of feature articles covering many aspects of choosing and using computer systems, from 'personal' micros through to the larger minicomputer systems. Many ETI readers will be particularly interested in the directory sections at the rear, which list who sells what and specialist companies. Our announcement on page 81 will tell you a little more about it.

Our second new publication we feel fulfils a long-felt need. Hobby Electronics is its name ('son of ETI' to the irreverent) and this magazine is intended for the newcomer or 'non-expert'. Projects are a big feature of Hobby Electronics and Editor William Fisher plans to present four every month along with 'learning' features about components and construction techniques. In addition, the magazine will include articles on broader topics such as AM radio, hobby computing and CB radio, etc. More information is given in our News Digest feature on page 8.

We've long felt there was a need for a 'simpler' electronics publication in Australia and have felt frustrated that we could not properly cater for newcomers to the hobby within the pages of ETI. We have to appeal to a very wide spectrum of readers and because of this, many newcomers and others not so advanced in their hobby were, we felt, 'put off' because much of the material was above their heads. Economics dictates that there's only a limited amount of space available within the magazine each month that can be devoted to these readers, so we hope Hobby Electronics solves that problem. Almost every electronics hobbyist knows another who is a beginner or a dabbler. We recommend you draw their attention to Hobby Electronics.



Roger Harrison Editor



QUICK INDEX

FEATURES

- 14 Radar for the Blind
- 22 Superconducting Sensors
- 38 Win a Radofin Teletext Decoder!
- 114 Special Offer Bone Fone
- 154 Dreas

PROJECTS & TECHNICAL

- 25 Series 5000 Preamp, Part 1
- 31 330: Car Alarm
- 47 258: Mini-drill Controller
- 53 154: Logic Pulser Probe
- 63 Lab Notes: Attenuators
- 41 Short Ccts: Photocell Switch
- 129 Short Ccts: Cassette Booster
- 139 Short Ccts: Stereo Balance Meter
- 68 Ideas For Experimenters
- 75 Shoparound

COMPUTING TODAY

- 81 New Magazine!
- 83 Printout News and Views
- 85 For Sorcerer Apprentices
- 90 Touch Typing Tutor
- 93 System 80 Review
- 98 Spellguard Review
- 105 Advanced BASIC, Part 2

SIGHT & SOUND

- 111 Sixth C.E. Show Cancelled!
- 122 Technics SB-10 Speakers
- 131 Series 4000/1 Revamped
- 140 Pioneer TX-710 FM Tuner

GENERAL

- 8 News Digest
- 58 Electronics Books Mail Order
- 73 Letters
- 79 Communications News
- 115 Sight & Sound News
- 148 Mini Mart Readers' Adverts
- 153 ETI Services
- 143 Superb Binders Special Offer

advertisers

A																	
~	Hance C	omr		or													7
	udla Ea	aina	201	2.5			•		•							*	12
	udio En	gine	Brii	ıg													13
A	Itronics.					*									18	5,	19
A	pplied T	echr	lor	00	Y			0			4				3	6,	69
A	&R Elec	tron	ics		-								-				57
Δ	schive C	Ome		0 **			•	•			2			100	70	*	77
~	ED C	Onip	u c	013												*	00
A	ED								*	*			1				80
A	ustraliar	Go	Ver	nı	ne	n'	t.						1	0	2,	1	03
A	&R Electric Representation of the countries of the countr		200													1	12
A	ssociate	d Ste	las													1	28
Δ	5000	000	,										4	2	0	4	22
7	Tella.			,						*				2	0,	ı,	32
A	coustic	- our	nar	γ.			۰									1	37
В	ish op Gr	raphi	C5.														37
В	ishop Gross Vision, W.D onsolida ougar															1	19
R	est Visio	00														1	20
0	IAI D				*			*	*	*	*						44
0																	44
C	onsolida	ted	Ma	rk	et	ın	9			(8)					20	},	21
C	ougar																23
C	omputer	Cou	in1	TV													80
C	ommode	DEG															27
~	oniniou.	010.				*		۰	0.	*				•			40
-	ooper Tonvoy.	OOIS						4								9	40
C	onvoy.							9.		*	1	17	, 1	2	1,	1	37
D	ick Smit	th	.6	, 3	10,	. 4	2	. 4	43	3,	45	. 7	74	. :	78	, 8	38,
	. 9/9 55		. 8	39	51	1	8	1	13	0	1	33		13	8	1	46
n	avid Rai	d			'				ĭ				-		٠,		16
0	avid Rei	-													0		46
-	ata Max																61
D	indy Ma aneva.	rket	ing													1	24
D	aneva.			181												1	47
E	mona.													0			51
E	lectronic	· An	and	io					-						- 0		51
-	llistronic lectroma lectrocra lectronic		0110	,,,	٥,	*		٠									E 7
-	instronic																22
E	ectroma	ark .									*				×	7	24
E	ectrocra	aft .														-1	32
E	lectronic	Cal	cui	at	Or	C	Dis	SC	01	ur	ts			-		1	45
E	mac nergy Co erguson.													ā		1	47
-	norme Ce		1		٠		۰	•	*	۰	•		-			4	40
- 5	inergy Co	Jiller	, 10					*	•								49
	erguson.							٠			*			*	*		44
H	itachi														0	1	42
H	itachi . agemeye nagineer	er							-						2.	1	55
-10	nanineer	ina						٥							-,		7
Lo	nack					•	•		•							•	E 4
	IIOIK. , .								•								9 I
Ja	ycar			*				*									24
K																	77
	it Parts .												1				
	it Parts .	p								-							91
L	it Parts , ogic Sho nokey V	p						•								1	91
L	ogic Sho	p.														1	91
LLM	ogic Sho ookey V oss Corr	ideo	en	ts												1	91 49 23
	nark. ycar it Parts ogic Sho ookey V oss Com ensa Co																
M	icro 80	при	rei	3.	*								•	•			02
M	icro 80	при	rei	3.	*								•	•			02
M	icro 80	при	rei	3.	*								•	•			02
M	icro 80	при	rei	3.	*								•	•			02
M	icro 80	при	rei	3.	*								•	•			02
M M M	icro 80 . J. Pratallory . arantz .	t														1 1 1 1	92 04 06 10
M M M	icro 80 . J. Pratallory . arantz .	t														1 1 1 1	92 04 06 10
M M M	icro 80 . J. Pratallory . arantz .	t														1 1 1 1	92 04 06 10
M M M	icro 80 . J. Pratallory . arantz .	t														1 1 1 1	92 04 06 10
M M M	icro 80 . J. Pratallory . arantz .	t														1 1 1 1	92 04 06 10
M M M M N N Per	icro 80 J. Pratallory arantz agnatic . utek orth Poi	Medint H	i-F	i.												1 1 1 1 1 1 1 1 1 1 1 1 1 1 1 1 1 1 1 1	92 04 06 10 24 77 45 28
N N N N N N N N N N N N N N N N N N N	lcro 80. J. Prat allory. arantz agnatic utek. orth Poi eterson S hillps Eld e Pak.	Medint H	i-F	i.										5 .	0,	1 1 1 1 1 1 1 1 1 1 1 1 1 1 1 1 1 1 1 1	92 04 06 10 24 77 45 28 42
N N N N N P P P P	icro 80. J. Pratallory. arantz agnetic utek. orth Poi eterson Shillps Elde	Medi nt H	i-F	i												1 1 1 1 1 1 1 1 1 1 1 1 1 1 1 1 1 1 1 1	92 04 06 10 24 77 45 28 42
N N N N N P P P P	icro 80. J. Pratallory. arantz agnetic utek. orth Poi eterson Shillps Elde	Medi nt H	i-F	i												1 1 1 1 1 1 1 1 1 1 1 1 1 1 1 1 1 1 1 1	92 04 06 10 24 77 45 28 42
N N N N N P P P P	icro 80. J. Pratallory. arantz agnetic utek. orth Poi eterson Shillps Elde	Medi nt H	i-F	i												1 1 1 1 1 1 1 1 1 1 1 1 1 1 1 1 1 1 1 1	92 04 06 10 24 77 45 28 42
N N N N N P P P P	icro 80. J. Pratallory. arantz agnetic utek. orth Poi eterson Shillps Elde	Medi nt H	i-F	i												1 1 1 1 1 1 1 1 1 1 1 1 1 1 1 1 1 1 1 1	92 04 06 10 24 77 45 28 42
N N N N N P P P P	icro 80. J. Pratallory. arantz agnetic utek. orth Poi eterson Shillps Elde	Medi nt H	i-F	i												1 1 1 1 1 1 1 1 1 1 1 1 1 1 1 1 1 1 1 1	92 04 06 10 24 77 45 28 42
M M M M N N P P P P O R R R	lcro 80. J. Pratallory. arantz agnatic utek. orth Poi eterson S hillps Eld e Pak. J.B. Sys T. Com adofin obtronic	Medint H Speak come terms	i-F ker	i. 's.					10	6.	66	5,	67		0,	1 1 1 1 1 1 1 1 1 1 1 1 1 1 1 1 1 1 1 1	92 04 06 10 24 77 45 28 42 70 97 97 97
M M M M N N P P P P P O R R R	lcro 80, J. Pratallory. arantz agnetic utek. orth Poi oterson Stillips Elde Pak. J.B. Sys. T. Comadofin obtronicadio Par	Medint H Speak come terms pute	i-F ker	i. 's.					10	6.	66	5,	67		0,	1 1 1 1 1 1 1 1 1 1 1 1 1 1 1 1 1 1 1 1	92 04 06 10 24 77 45 28 42
M M M M M M M M M M M M M M M M M M M	lero 80, . J. Pratallory. arantz , agnatic utek, orth Poi eterson S nilips Eld inlips Eld J.B. Sys T. Com adofin, od Irving obtronic adio Par adio Par	Medint H Speak come tems pute	i-F ker	i. s.					10	6.		5,	67		0,	1 1 1 1 1 1 1 1 1 1 1 1 1 1 1 1 1 1 1 1	82 92 04 06 10 24 77 45 28 42 70 97 97 76 23
M M M M M M M M M M M M M M M M M M M	lero 80, . J. Pratallory. arantz , agnatic utek, orth Poi eterson S nilips Eld inlips Eld J.B. Sys T. Com adofin, od Irving obtronic adio Par adio Par	Medint H Speak come tems pute	i-F ker	i. s.					10	6.	66	5,	67		0,	1 1 1 1 1 1 1 1 1 1 1 1 1 1 1 1 1 1 1 1	92 04 06 10 24 77 45 28 42 70 97 56 76 23
MANANAN PPPPPORRERS.	lcro 80, . J. Prat allory arantz . agnetic utek orth Poi terson S . hillps Eld	Medint H Speak come tems pute	i-F ker	i. s.					10	6.	66	5,	67		0,	1 1 1 1 1 1 1 1 1 1 1 1 1 1 1 1 1 1 1 1	92 04 06 10 24 77 45 28 42 70 97 56 623 20 51
MM MM N N PPP PP. Q R R R R S. SS	lcro 80, . J. Prat allory. aarantz aagnetic utek. orth Poi bterson S hilips Eld e Pak. J.B. Sys T. Com adofin obtronic adio Par adio Des I. Micro ony	Medint H Speak come tems pute	i-F ker	s. S.	· · · · · · · · · · · · · · · · · · ·				10	6.	66	5,	67		0,	1 1 1 1 1 1 1 1 1 1 1 1 1 1 1 1 1 1 1 1	92 04 06 10 24 77 45 28 42 70 97 56 62 32 00 13
MM MM N N PPP PP. ORRES. SS	lcro 80, . J. Prat allory	Medint H Speal come tems pute	i-F ker h.	i. s.	· · · · · · · · · · · · · · · · · · ·				10	6.	66	5,	67		0,	1 1 1 1 1 1 1 1 1 1 1 1 1 1 1 1 1 1 1 1	92 04 06 10 24 77 45 28 42 70 97 56 623 20 51
MM MM N N P P P P O R R R R S S S S S S S S S S S S S S S	loro 80, J. Prat allory. arantz arantz arantz agnetic utek. oorth Poi terson Schillps Elder Pak. J.B. Sys. T. Com adofin od Irviniobtronicadio Par adio Des I. Microony cope Latinsul allores Cope Latinsul allores Cope Latinsul allores arangements allores allores Cope Latinsul allores allores cope Latinsul allores care allores cope Latinsul allores care allores cope Latinsul allores care allores care care care care care care care care	Medint H hppeaacoma tems pute g ss. ts spatc	i-F kerrs.	i.s.	· · · · · · · · · · · · · · · · · · ·				10	6.	66	5,	67		0,	1 1 1 1 1 1 1 1 1 1 1 1 1 1 1 1 1 1 1 1	92 04 06 10 24 77 45 28 42 70 97 56 62 32 00 13
MM MM N N P P P P O R R R R S S S S S S S S S S S S S S S	loro 80, J. Prat allory. arantz arantz arantz agnetic utek. oorth Poi terson Schillps Elder Pak. J.B. Sys. T. Com adofin od Irviniobtronicadio Par adio Des I. Microony cope Latinsul allores Cope Latinsul allores Cope Latinsul allores arangements allores allores Cope Latinsul allores allores cope Latinsul allores care allores cope Latinsul allores care allores cope Latinsul allores care allores care care care care care care care care	Medint H hppeaacoma tems pute g ss. ts spatc	i-F kerrs.	i.s.	· · · · · · · · · · · · · · · · · · ·				10	6.	66	5,	67		0,	1 1 1 1 1 1 1 1 1 1 1 1 1 1 1 1 1 1 1 1	92 92 94 96 10 24 77 45 28 42 70 97 76 76 76 20 13 20 27
MM MM N N P P P P P O R R R R S S S S S S S S S S S S S S S	lcro 80, J. Prat allory. arantz agnetic utek. orth Poi oterson S oterson S oterson S J.B. Sys T. Com adofin od Irvin od R	Medint H Speaacoma tems pute ss. tts spatc	i-F kerrs.	i.s.	· · · · · · · · · · · · · · · · · · ·				10	6.	66	5,	67		0,	1 1 1 1 1 1 1 1 1 1 1 1 1 1 1 1 1 1 1 1	92 92 94 96 10 24 77 45 28 42 70 97 75 66 23 20 13 20 27 28
MM MM N N P P P P P P P P P P P P P P P	loro 80, J. Prata allory. arantz agnetic utek. orth Poloterson Stillips Elde Pak. J.B. Sys. T. Comadofin addofin addofin addofin addofin proper Labinsul aka Furnifitware St.	Medint H Speaacoma tems pute ss. tts spatc	i-F kerrs.	i.s.	· · · · · · · · · · · · · · · · · · ·				10	6.	66	5,	67		0,	1 1 1 1 1 1 1 1 1 1 1 1 1 1 1 1 1 1 1 1	92 04 06 10 24 77 45 28 42 70 97 97 56 67 67 67 67 67 67 67 67 67 67 67 67 67
MM MM N N P P P P P P P P P P P P P P P	lcro 80, . J. Prat allory. arantz arantz agnetic utek. orth Poi terson S hillps Elc e Pak. J.B. Sys T. Com adofin obtronic adio Par adolo Des I. Micro ony cope Lat unsul &R Furn oftware S anton	Medint H Speaacoma tems pute ss. tts spatc	i-F kerrs.	i.s.	· · · · · · · · · · · · · · · · · · ·				10	6.	66	5,	67		0,	1 1 1 1 1 1 1 1 1 1 1 1 1 1 1 1 1 1 1 1	92 04 06 10 24 77 45 42 70 97 97 97 97 67 67 67 67 67 67 67 67 67 67 67 67 67
MMM MM N N P P P P P P P P P P P P P P P	lcro 80, J. Prat allory. agnetic utek. orth Poi eterson S disterson S disterson S J.B. Sys T. Com adofin od Irvin od Irv	Medint H Mepeaacoma tems pute ss. ts spatc coma is is is is is is	i-F ker rs. rs.	i.s.					10	6.	66	5,	67		0,	1 1 1 1 1 1 1 1 1 1 1 1 1 1 1 1 1 1 1 1	92 04 06 10 24 77 45 28 42 70 97 75 66 76 23 20 13 20 27 28 49 50 60 60 60 60 60 60 60 60 60 60 60 60 60
MMM MM N N P P P P P P P P P P P P P P P	lcro 80, J, Prat allory arantz agnetic utek, orth Pol eterson S tilips Ele e Pak, J.B. Sys T. Com adofin od Irvin obtronic adof Par adof P	Medint H Mepeaacoma tems pute ss. ts spatc coma is is is is is is	i-F ker rs. rs.	i.s.					10	6.	66	5,	67		0,	1 1 1 1 1 1 1 1 1 1 1 1 1 1 1 1 1 1 1 1	92 04 06 10 24 77 45 42 70 97 97 97 97 67 67 67 67 67 67 67 67 67 67 67 67 67
MMM MM N N P P P P P P P P P P P P P P P	lcro 80, J. Prat allory. agnetic utek. orth Poi eterson S disterson S disterson S J.B. Sys T. Com adofin od Irvin od Irv	Medint H Mepeaacoma tems pute ss. ts spatc coma is is is is is is	i-F ker rs. rs.	i.s.					10	6.	66	5,	67		0,	1 1 1 1 1 1 1 1 1 1 1 1 1 1 1 1 1 1 1 1	92 04 06 10 24 77 45 28 42 70 97 75 66 76 20 13 20 27 28 49 50 60 60 60 60 60 60 60 60 60 60 60 60 60
MMMMNN PEPPP. ORRERS. SSSSSSSSSSSSSSSSSSSSSSSSSSSSSSSSS	lcro 80, J, Prat allory arantz agnetic utek, orth Pol eterson S tilips Ele e Pak, J.B. Sys T. Com adofin od Irvin obtronic adof Par adof P	Meddint H Speal come tems pute g ss. tts spatc com orat ilshir Sour	i-F ker rs. rs.	i. s. telles					10	6.	66	5,	67		0,	1 1 1 1 1 1 1 1 1 1 1 1 1 1 1 1 1 1 1 1	92 04 06 10 24 77 45 28 42 70 97 75 66 76 23 20 13 20 27 28 49 50 60 60 60 60 60 60 60 60 60 60 60 60 60



Technics new range of loudspeakers clearly benefits from new design approaches - as Louis Challis' review in this issue testifies. Cover photograph courtesy National Panasonic. It's a cutaway view of the 320 mm woofer Technics developed for their new speaker range.

*Recommended retail price only.

NOTICE: The ETI-660 Learners' Microcomputer has been held over owing to a number of difficulties beyond our control. We apologise for any disappointment and trust you understand.

news

NEWS DIGEST

'Hobby Electronics' - new magazine for beginners; Electric vehicles; New reference books; Solar cell sun tracker; and more.

PRINTOUT

Australian single-board computer; The Z80 naked at last; For Sorcerer apprentices; Commodore advisory programme for schools; etc.

COMMUNICATIONS NEWS

79 Sky Ace available again; Digital storage RF spectrum analyser; etc.

features



RADAR FOR THE BLIND

Until technology can produce 'synthetic vision', the sonic torch may be the most practical method for blind people to move more freely around their environment.

SUPERCONDUCTING **MAGNETIC SENSORS**

Scientists at an IBM research centre have constructed experimental superconducting magnetic sensing devices whose operating characteristics approach limits imposed by fundamental laws of physics.



RADOFIN TELETEXT CONTEST

Win a Radofin Adam 180 Teletext adaptor in this simple competition! Features of the Adam 180 include handheld remote control, presettable switch-on, adaptability to any colour or B&W TV set. and many more. Don't miss out!

computing

COMPUTING TODAY

83

Introducing a computer magazine for non-experts written in an amazing new computer language -English; Understanding and using computer graphics; Dicker Data to supply navy.

TOUCH TYPING TUTOR

Touch typing is a skill which, however useful, eludes most computer hobbyists. Here's how to program your computer to help you to learn to touch type.



DICK SMITH SYSTEM 80 REVIEW

The System 80 Mark II was recently released by Dick Smith Electronics, and seems to be settling down to a position amongst the top sellers in the 'middle range' home computer market. Phil Cohen takes a closer look at it.

SPELLGUARD - FVFRY PROOFREADER'S DREAM!

Spellguard is a software system for use with microcomputers that proofreads a text file typed into a word processor or text editor. Elaine Ray takes a

ADVANCED BASIC: PART II - CHAINING

105 The second in Phil Cohen's series on advanced BASIC programming, this month's article looks at 'chaining', with example programs and flowcharts.

projects

SERIES 5000 PREAMPLIFIER

Designed as the 'perfect partner' to our Series 5000 MOSFET stereo amplifier, this preamp offers many unique features.



330: CAR ALARM

This 'current trip' car alarm features exit/entry delay and no false alarms. It uses the battery earth strap as a sensor and involves only simple circuitry

258: MINI-DRILL CONTROLLER

This simple circuit fixes the usual drawback with mini-drills - their poor speed regulation under load.

154: LOGIC PULSER PROBE

The logic probe is one of the most useful and convenient test instruments for designing and trouble-shooting digital circuitry. A five-mode logic pulser in conjunction with the probe makes it just about the perfect test instrument!

sight&sound

SIGHT & SOUND NEWS

C.E. Show cancelled; Mordaunt-Short speakers available; Telex 'tape transport'; etc.

SPECIAL OFFER -**BONE FONE**

114

TECHNICS' SB-10 **LOUDSPEAKER REVIEW**

Louis Challis gives the SB-10 speakers the accolade of being "the finest Japanese loudspeakers I have yet heard". What more is there to

SERIES 4000 LOUDSPEAKERS -A PERSONAL REVAMP

A reader, Garth Pennington, has constructed a pair of ETI Series 4000 speakers adding concrete damping and extra bracing. He was very pleased with the results.

PIONEER TX-710 TUNER

Louis Challis found that the Pioneer TX-710, one of the new breed of Japanese FM tuners, gave excellent FM reception out of a simple, uncluttered

general

SHORT CIRCUITS

25

41, 129, 139

Photocell switch activated by change in light level; Boost the output of your portable radio-cassette; Stereo balance meter.

ELECTRONICS BOOKS FROM ETI 58 Beginners' books, data books, circuit books, etc.

LAB NOTES 63

Attenuator ups and downs.

68

IDEAS FOR EXPERIMENTERS VLF ramp generator, Modifications to ETI-084 car alarm; Parametric equaliser; etc.

LETTERS	73
SHOPAROUND	75
SUPERB BINDERS FROM ETI	143
MINI-MART	148
ETI SERVICES	153
DREGS	154

next month



ELECTRONIC DISTANCE MEASUREMENT

Until recently, electronic distance measuring instruments have mainly benefited land surveyors. Hewlett Packard have developed an instrument that. measures distance to both stationary and moving targets using an optoelectronic technique employing an Infrared light beam. This article explains the technique.

COMPUTER SPECIAL

Data '81 is the name of this year's Computer Exhibition — the largest annual exhibition of its kind in Australia. Our feature gives a rundown on what's new and who's who this year in the world of computers and computing.

ALPHASORT PROGRAM

Sorting information alphabetically is one of the most common requirements of file handling and data sorting. You can arrange your printout with this program and never lose track of that special lady's phone number again!

AUDIO-TECHNICA ATH-8 HEADPHONES

What with all the trumpeting about loudspeakers recently, one would have thought headphones were a dying breed. Not so! This recently released model from Audio Technica is a top-line, top price set of phones that Louis Challis considers " offer a standard of fidelity, total frequency response and other acoustical attributes for which many audiophiles have long aspired but could not otherwise

REMOTE CONTROL SYSTEMS

Multi-channel remote control systems have many applications outside the radio control of models. Ray Marston describes and discusses a variety of circuits that you may find useful - all using commonly available components.

Although these articles are in an advanced state of preparation, circumstances may affect the final content. However, we will make every attempt to include all features mentioned here.

DICK SMITH NEW ZEALAND RETAIL STORE NOW OPEN!

Compare these prices with what you've been paying until now! All prices are in New Zealand Dollars, and are available from the Dick Smith retail store or any of our re-sellers throughout New Zealand.

DICK SMITH Q-1024

If you're into electronics. or a hobbyist, and you want an economical, reliable multimeter, this is the one for you! Offers N the normal measurements plus high sensitivity. Why pay more!

Cat. O-1024





Thinking of a personal computer? Check out the System 80, you'll be pleasantly suprised. It's Australia's fastest selling computer and soon to be New Zealands. Call in for more details.

CHEAPEST DISKETTES IN TOWN!

Soft or hard sectored mini floppy diskettes. Look at the price! Cat. X-3510 Cat. X-3505

AUCKLAND STORE OPENED 19t JULY

NZ customers, we are pleased to announce the opening of our first NZ store in AUCKLAND.



98 Carlton Gore Rd. Newmarket, Auckland New Zealand.



Every professional knows how valuable an oscilloscope is: and now Dick Smith puts a CRO within the reach of every hobbyist. 6.5MHz bandwidth 75mm screen - 10mV/division. Try beating this for value!

Cat. Q-1280



WOULD YOU? BUY A PROGRAM THAT WOULD...

- MAKE YOU TEAR YOUR HAIR OUT?
- MAKE YOU SCREAM WITH FRUSTRATION?
- GIVE YOU NIGHTMARES?
- TURN YOU TO DRINK?

- GIVE YOU A SEVERE CASE OF BRAIN STRAIN?
- INDUCE MILD HEART ATTACKS?
- TURN YOU INTO AN ADDICT?
- KILL YOU WITH CURIOSITY?
- KEEP YOU UP LATE AT NIGHT?

YOU WOULD??? BUY FROM THE SOFTWARE HEADQUARTERS & SAVE

HOTITEMS

OTHER VENTURE

No. 1 Classic Adventure for APPLE II 48K

No. 2 The Curse of Crowley Manor for TRS-80 16K

No. 3 Escape from TRAAM for TRS-80 16K

TRS-80 & APPLE at \$15.95

Adventures 1 to 10!! Sensational! The ultimate in adventure.

GALACTIC SAGA — 4 in the series. A space jaunt that takes you from the war torn world of Sparta across the galaxy to the industrial empire of Galactica thru battles, revolutions and danger. Warning these games are highly addictive!

TRSO, TRS-80 at \$15.95

STARTREK 3.5 — the ultimatel With sound. — 3D galaxy — black holes — impressive battle graphics.

SAVE YOUR 20c PIECES.

Here they are! The SUPERGRAPHICS ARCADE GAMES
* With sound \$17.95 each

SUPER NOVA * ATTACK FORCE * METEOR MISSION II * GALAXY INVASION * COSMIC FIGHTER * LUNAR LANDER

Huge range of other programs in stock — 3D Flight Simulator, Animation Packages — Newdos '80-Visicaic-Maxi Micro Manager-Utilities galore — The list is endless. Write for catalogue and enclose \$1 P&P refundable with order.

All mail orders include \$1 per item up to \$3. CISA AGENTS.

We sell — APPLE II PLUS COMPUTERS — ring us for an unbeatable price.

ATARI COMPUTERS — the graphics games are unbeatable.

Hi-res 80 boards, stringy floppies, cassettes, diskettes, books and magazines.

INTERTRON MICRO SYSTEMS 11 Cracknell Road, Chardons Cnr., Annerley Brisbane QLD. Phone (07) 392-1152

TELLS digest

Hobby Electronics blasts off!

Forget the space shuttle, the launch of the year was definitely that of ETI's protege, Hobby Electronics!

The new magazine took off precisely on schedule, and according to mission control it's 'right on target'.

Hobby Electronics is aimed at everyone who's interested in electronics, but isn't yet expert enough to feel comfortable with any of the existing electronics magazines.

Some readers will already know a bit of electronics, others will be complete beginners.

Editor William Fisher makes it clear that, "This won't just be a gee-whiz sightseeing tour.

"Sure, our readers are going to be excited and enthralled a lot of the time, but they're also going to learn a lot, both practically and theoretically, from our projects and features."

Fisher, a lean 33-year-old refugee from the British Isles, is quietly confident of success. Hobby Electronics is his first independent command, but he has a solid background in magazine publishing. A physics graduate, he trained as a technical writer in the UK with the huge Marshall Cavendish publishing house and came to Australia in 1979. He joined ETI's staff in May 1980.

He takes his job seriously, but he has a sense of humour, too. Asked to substantiate his claim to have the 'world's fastestgrowing magazine', he pointed out that sales of the first issue of Hobby Electronics represented an infinite percentage increase on the previous month's zero figure!

Four projects are presented month in Hobby every Electronics.

The opening issue featured a Radio Microphone, AM Tuner, Transistor Tester and Bench Amplifier.

The August issue follows up

with a Guitar Phaser, Power Supply, Electronic Die and Extra Flash Trigger.

The aim with all projects is to keep them as easy and cheap to build as possible, with one proviso — the design must be utterly reliable.

Feature articles cover a wide range. For beginners there's a series explaining the functions of fundamental components. The July issue discussed capacitors; diodes are on the menu for August.

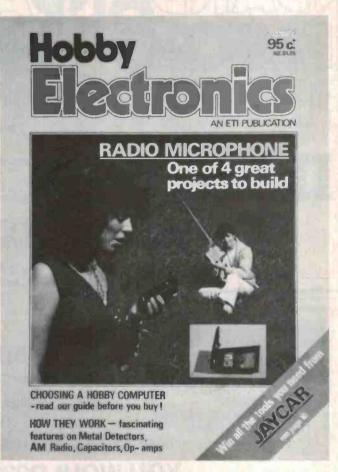
For more advanced readers there are articles about how common electronic functions are performed. Op-amps were the subject in the first issue and August introduces oscillators.

Then for general interest there are features on broader subjects, like AM radio and metal detectors in the first issue.

From time to time in Hobby Electronics there will also be articles about activities which have grown out of electronics but are not exactly part of it. The July issue kicked off with an introduction to hobby computing, August introduces CB radio, and the joys of shortwave DX will be explained in the near

Hobby Electronics has introduced a new service to the Red for danger? leisure electronics industry. Kit information on an issue's projects two months in advance so that pc boards, parts and kits will be in the shops when the issue goes on sale. Article reprints are also available from set

Hobby Electronics is aimed at the beginner in electronics — be beginner can understand. It costs just 95 cents, available through all newsagents plus selected electronics stores.



Look for the first issue of Hobby Electronics in your newsagent now!

and component suppliers get The Natron Multi-colour Digital Panel Meter (CDPM) is designed to give clear and quick indication of readouts below or in excess of critical limits by changing the colour of

> The input levels at which the removal of the snap-off bezel.

Standard colours are green, for industrial processes. he 5 or 50 - and is written yellow and red, but other throughout in language the colours can be substituted on contact Technico Electronics, request (for volume require- P.O. Box 50, Lane Cove NSW ments) and the sequence of 2066, or P.O. Box 520, Clayton colour changes can be Vic. 3168. arranged as specified.

The CDPM could be of use to colours need to change can be indicate critical parameters in by adjusting trimmer medical electronics, remote potentiometers, accessible by control of oil, gas, water and electricity supply systems, and

For further information



Videotex in 1982?

1982 has been tentatively scheduled by Telecom for the introduction of Videotex, a public information network which will give Australians armchair access to massive databanks through the domestic TV set and telephone.

Modified TVs with \$200-\$300 adaptor and a individuals.

The consumer will be able to the comfort of the living room. telephone charges.

The databases will be pro-

a vided by companies or who calculator-like keypad will give Telecom for the privilege, and access to information ranging although searching the indexes from simple news and weather will cost the consumer nothing, reports to travel timetables and once the information file is fares, restaurant profiles in-reached costs start to accrue cluding menus and prices, based on a charge per page of entertainment and sports direc- information and an hourly tories, city guides, the latest gold computer connection fee. The and share market dealings, etc, final cost of this will reach you on your telephone account.

Services should open first in reply to the information on the Sydney and Melbourne, with screen by keying into a re- one central computer complex sponse frame on the page to hosting four minicomputers make an airline booking, hotel and multiplexing to provide or theatre reservation, etc, from interstate services, all at local

for dc and ac voltage ranges of

ranges.

operated by four 1.5 V dry cells 200 mV, 2 V, 20 V, 200 V, or complete with leads, prods and 1000 V; dc and ac current insulated clips, a 20 mm high-

ranges of 200 ua, 2 mA, 20 mA, 2 A, or 10 A; and resistance ranges of 200 ohms, 2 k, 20 k, spare fuses. 200 k. 2 M or 20 M.

a button. The instrument is information.

The multimeter can be portable, and measures approximately 185 mm x 145 mm x 85 mm. It is supplied top cover to house the leads, a fuse-removing key and two

Contact the Australian agent. Readout is on LCDs, and Electrical Equipment Ltd, Inchangeover from auto-ranging dustrial Division, P.O. Box 210, to manual is at the touch of Arncliffe NSW 2205, for more

New Natsemi regulator offers highest output power

Immediate-response DMM

The Avometer Auto DA117 digital multimeter is claimed to have response times of less than 1 s for dc (voltage or current) and resistance ranges, and less than 3 s for ac

The LM196 is a 10 A monolithic adjustable voltage regulator manufactured with National Semiconductor's revolutionary MOOSE process, which is said to offer the highest output power available.

This process combines standard linear bipolar technology with high-power discrete transistor techniques, resulting in a 2:1 reduction in die size, plus significant improvements in efficiency, according National.

The LM196 is said to have performance features equal to on-chip to better than 1% accu- temperature of 125°C. racy, which simultaneously reduces temperature drift to a contact quaranteed to 0.01%; maximum (02)439-6455.



or better than existing lower junction temperature is 200°C power IC regulators, specifically: in the power transistor; 45 W internal reference is trimmed power dissipation at a case

For further information Ed Schoell typical value of 0.003%/°C; TC is 729-6333 or Chris Mason

Probe gives multimeter a temperature output

Digitron Instrumentation of the UK recently introduced a pushbutton-operated probe to convert virtually any analogue or digital multimeter into an accurate temperature indicator.

probes are offered in versions measurements. for millivolt or microamp output temperature range. Type 2 for liquids, semi-solids, NSW 2116. air, gas, granular materials and

Known as the 600 Series, the plastics; Type 4 for surface

further information For in the -25°C to +350°C contact the Australian agent, Two Pacific Communications Ptv standard probes are available: Ltd, 4 Euston St, Rydalmere

NOTE ON THE CORE-BALANCE RELAY ETI-567

A reader has drawn to our attention a problem he experienced when using the core-balance relay with a long lead plugged into its output where a number of fluorescent lights were operating nearby. The core-balance relay would not trip on test with loads over about 25 watts. On investigation, he found severe RF noise generated by the fluorescent lights was preventing the unit's trip circuit from functioning. Looking at each end of L3 (secondary of T2, the sense transformer) using an oscilloscope, he found high amplitude noise on each, but of markedly differing amplitudes. The cure is simple a 4n7 capacitor connected directly across L3. The unit still functions as designed, even with highly inductive loads plugged Into the output. Our thanks to Bill Waters for passing that on.

MEMS digest

Electric vehicles

— for governments and people!

The first electric vehicle to be tested for use by the NSW State Government, a van manufactured by Silent Power Pty Ltd, was recently delivered to the NSW Energy Authority.

eventually receive nine electric private life. vehicles as part of its Electric delivery situations.

The Silent Power van can be equipped to seat four people or two people and a small cargo. It has a range of 40-45 km or more in a single battery charge, and is powered by the mains electricity supply of 240 V. It is recharged by connecting the power source to a socket at the rear of the vehicle.

salvage operator, has become of a petrol car." the first private individual in setter' and bring an alternative ing to the SEQEB.

The NSW Government will energy source into the realm of

The South East Queensland Vehicle Programme, designed Electricity Board has been in to rationalise and conserve close liaison with Mr Jones, and energy within government de- has agreed to provide technical partments. Electric vehicles are advice and assistance regarding being considered particularly the van; it will also install a for application in short-distance separate metered power point so that exactly how much electricity the van uses can be measured.

Vic Jones is so far extremely pleased with the performance of his electric van, in particular with the on-board battery charge, which allows him to charge up at any power point. He said of the vehicle, "It is smooth, silent and has plenty of power in traffic. It is beautifully finished, Meanwhile, up on the Gold the driver's vision is good, and it Coast Vic Jones, a retired has all the comforts and luxuries

The vehicle will eventually be Queensland to own an electric equipped with longer range vehicle. He bought the Silent batteries, which will make it Power van because he felt that eminently suitable for Gold someone had to be a 'trend- Coast/Brisbane travel, accord-



According to Vic Jones, nothing can beat this 'plug-in' transportation.

Hitachi probes deeper

Hitachi Denshi Ltd have recently released a new probe, AT 100 AG 1.5, as an accessory for their range of oscilloscopes.

The AT 100 AG 1.5 is a 100 to 1 and 10 to 1 switchable device usable up to 35 MHz. The input impedance is 100 Mohm on 100 to 1 and 10 Mohm on 10 to 1 setting. It is rated at 1000 Vdc, and is fitted with a 10 Hill St, Leichhardt NSW 1.5 m cable and BNC connector. 2040, for \$76 plus tax.

Hitachi reckon that this new probe will be particularly useful to field technicians, laboratory engineers and TV servicemen.

The probe is available from Standard Components Pty Ltd,

Books for the student, or your reference library

Two recent releases from the McGraw-Hill Book Company Australia Pty Ltd should be of interest to students embarking on an electrical trades or electronics/ communications trades course.

Both books would also be secondary cells, dc circuit valuable reference works for the analysis, magnetism, electroradio amateur.

covering units and physical mathematical tables. quantities, fundamentals of The text is well written and electricity, primary

keen hobbyist, experimenter or magnetic effects, generation of emf, dc machines, funda-Electrical Principles for the mentals of alternating current, Electrical Trades by J.R. ac circuit analysis, multi-phase Jennison, a lecturer at the generation and distribution, Regency Park Community Col-three-phase synchronous malege, South Australia, is the chines, three-phase induction theory text recommended motors, single-phase motors, Australia-wide by the National transformers, rectifiers and filter Core Syllabus Committee in circuits and electrical measur-Electrical Trades. The book ing instruments. Also included consists of seventeen chapters, are exercises, problems and

and clearly set out. The subject

treatment is traditional (starting at the electric charge and the structure of matter, etc). The text is copiously and clearly illustrated using both photographs and line drawings. The book is 378 pages long and bound with a stiff card cover. It measures 210 x 280 mm. Price is \$9.95.

Electrical and Electronic Drawing by James F. Lowe, head teacher of Electrical Trades at the Newcastle Technical College, is a somewhat smaller tome running to 198 pages in a 182 x 240 mm format with a heavy card cover. It is the third book in a series of three on drawing and drawing techniques for electrical and electronics students.

The text of Lowe's book is also very thorough and clearly circuit artwork production.

written. He has made copious and effective use of photographic illustrations along with line drawings and second colour. Practical examples are used to illustrate various techniques of drawing and design. Some knowledge of electrical and electronic principles is assumed, but background to the processes of which the drawings are part and parcel is explained in detail. An informative text, it covers units 23 to 33 inclusive of the relevant course. It introduces students to ink drawings and techniques and covers four broad areas of electrical drawing design: motor starter and controller diagrams. switchboard layout and wiring diagrams, electronic circuit drawing and design, and printed

Energetic water?

The world's cleanest fuel, hydrogen, could be produced from one of the planet's most abundant resources — water - if scientists can find a cheap and reliable method of extracting it using the energy of the sunlight.

which cause hydrogen bubbles to form in water under the action of light.

The key compounds act as catalysts; they trigger the production of hydrogen from water using light energy, but are not involved in the chemical reaction themselves, and in theory should therefore last almost indefinitely. The CSIRO team specialises in finding out why the reality does not match up to the theory — why the formation of hydrogen eventually stops.

The only other energy source other fuels.

The CSIRO's Division of with similar potential is fusion Applied Organic Chemistry in power, which aims to duplicate Melbourne is engaged in a study the nuclear reaction which of recently discovered combina- powers the sun. Like fusion tions of chemical compounds power, hydrogen energy is not expected to provide a shortterm solution to the world's energy problems, but one advantage of hydrogen energy is that it can replace fuels such as petroleum and natural gas in engines and power stations without the radical changes in existing technology required for nuclear fusion.

> Another advantage of hydrogen is that when it is burned it turns back into water, thus virtually eliminating the pollution problems associated with most

Christie Rand to distribute Sabtronics International products

Following the appointment of Christie Rand Pty Ltd of Sydney as sole distributor for Sabtronics International, Christie Rand have the following products for sale in either assembled or kit form (they say kits can be easily built within one evening):

 0.1% Digital Multimeter 2010 this measures dc and ac voltage in five ranges from 100 µV to 1000 V, with 0.1% accuracy on dc and 0.55% accuracy on ac. On dc and ac current there is similar accuracy, with measurement in six ranges from 100 nA to 10 A. The 2010 has several other useful features, and costs \$138 including tax in kit form and \$161 including tax assembled

● 600 MHz Frequency Counter 8610 guarantees 10 Hz to 600 MHz, with a claimed typical performance of 5 Hz to 750 MHz. Its price is \$202.40 with tax for the kit, \$225.40 assembled.

Christie Rand also expects to


be marketing the following items in the near future:

• 1 GHz Frequency Counter 8000 — the 15 mV - 30 mV sensitivity will resolve 10 Hz at 1 GHz, with an aging rate of ±5 ppm/year. Price for the kit will be \$534.75 including tax, assembled \$563.50 including

 Function Generator 5020: the specifications are for 1 Hz to 200 kHz in five ranges, sine, square and triangle wave. It costs \$230 in kit form including tax, \$253 assembled.

For information on any of these products contact Christie Rand Pty Ltd, P.O. Box 48, Epping NSW 2121. (02) 477-5494.

A rather obvious, but potentially dangerous error occurred in the circuit on the top left of page 60 ('Power Monitor') in the March issue. It shows the mains active input connected to the earth at the output. The mains active input should instead go to the fuse. Correct your copy now. Correction slips were inserted in the majority of copies distributed.



New range of Japanese oscilloscopes soon available

GFS Electronics of Victoria have announced the imminent release of a range of five oscilloscopes, including a portable, from the Japanese SOAR Corporation.

All models use rectangular terrestrial magnetism. CRO tubes with a built-in graticule, which gives high resolution and brightness with a minimum of parallax error; all are dual trace and supplied with dual x1 and x10 probes. A frontpanel-mounted trace rotation control is fitted to allow easy compensation for variation in

The models in the range are the MS-3015 (a portable), MS-6020, MS-6021, MS-6040 and MS-6045.

For further information contact GFS Electronic Imports, 15 McKeon Rd, Mitcham Vic. 3132. (03)873-3939.

Solar cell sun tracker

A novel tracking device that locates the sun and controls drive motors to keep a solar collector facing it has been invented by Burrel E. Hammons of Sandia National Laboratories, Albuquerque, New Mexico.

The device's shape partially shades four of eight small solar cells mounted on the sides and the base of a small, square pedestal when the solar collector is properly oriented to the sun. Until this spot is reached, unequal voltages from the cells cause the drive motors to move the solar collector until the voltages are equalised.

A ninth cell, mounted atop the pedestal, deactivates the tracking mechanism when the sun is obscured.

device boasts unmatched track- the collector is facing away from ing accuracy on a clear day — to it.



better than ±0.1° — and the The simple and inexpensive ability to find the sun even when



Temperature-controlled soldering station from Weller

Claimed to be technologically the most advanced soldering station on the market, the Weller EC2000D has been released by the Cooper Tool Group.

Tip temperature range from temperature setting, allowing 175°C to 450°C may be selec- complete versatility in use. ted and locked at any desired 1°C.

maintained at the desired housing

pencils are interchangeable 21-6866. without recalibration of the

Safety features of the temperature by the operator. EC2000D include a circuit Actual tip operating tempera- breaker to prevent overloading, ture is displayed on a three-digit non-burning rubber silicone LED digital display to within iron cord, ceramic-filled iron elements for long life and dura-Innovative technology en-bility, and an unbreakable, highsures that the tip temperature is impact flame retardent plastic

For further information con-The EC2000D is ideal for tact a Weller distributor or delicate and precision soldering the Albury sales office of the applications and where continu- Cooper Tool Group at P.O. Box ous use is necessary. Soldering 366, Albury NSW 2640. (060)

Intelsat to purchase more satellites

With the first of its Intelsat V satellites only launched on December 6 1980, the Intelsat organisation has decided to purchase three advanced Intelsat V-A satellites. These will be in addition to the nine satellites planned in the Intelsat V series.

with the world demand for satel- calls plus lite communications, which is programmes. doubling every three or four years.

reliability and boost their com- US\$100 million.

According to Intelsat, the new munications carrying capacity satellites will be required to by 25% - from 12 000 to about enable the organisation to cope 15 000 simultaneous telephone two television

The cost of the three satellites, to be manufactured by The Intelsat V-As will be Ford Aerospace and Communibasically similar to the Vs, but cations Corporation and an will incorporate modifications international team of conand improvements to increase tractors, will be approximately

Sky spy!


As Europe's first authority to do so, West Germany's post office, the Bundespost, has started a radio-monitoring service that keeps tabs on satellite-based transmitters from a ground terminal in Leeheim, near Frankfurt.

their transmitters' frequency, communications. polarisation, and radiated power.

With the increasing number monitors

A Siemens-built antenna operators keep the transmitters system spots, tracks and identi- adjusted to the assigned specififies communications satellites cations and thus to prevent and determines their orbits and interference with other radio

In its present configuration, the Leeheim antenna system three frequency of communications satellites ranges: from 130 MHz to aloft — around 200 at present 1.3 GHz, from 1.5 to 2.3 GHz, this monitoring task is and from 10.95 to 11.8 GHz. becoming more and more im- Later, the system will cover the portant to ensure that satellite entire 130 MHz to 13 GHz range.



INFRARED SENSOR TO DETECT MISSILES IN SPACE

An optical engineer carries out final checks on a new type of infrared sensing spacecraft, soon to be sent to an altitude of about 100 nautical miles, from where it will scan a wide area of space, its main purpose will be to detect and track ballistic missiles by the infrared radiation they emit and so to provide as early a warning as possible of any such missite

When the sensor has carried out its work it will fall into the sea after a slow parachute descent, from where it will be recovered to be used again.

The sensor has been developed by Hughes Aircraft Company, California, under contract to Boeing Aerospace, and will form part of a US Army programme.



fact: dramatic freedom from distortion comes to a mid-priced cartridge: the new Shure M95HE...



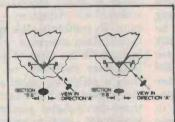
an affordable, audible improvement

One of the critically acclaimed advances introduced in Shure's incomparable V15 Type IV pickup is its revolutionary and unique distortion-reducing Hyperelliptical stylus. Now, you can enjoy this standard of sound purity in a new, ultra-flat frequency response, light tracking, high trackability cartridge that will not tax your budget: the new Shure Model M95HE.

the Hyperelliptical stylus tip



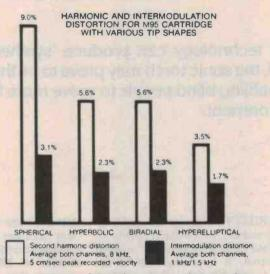






STYLUS OF THE M95HE

The Hyperelliptical nude diamond tip configuration represents a significant advance in tip design for stereo sound reproduction. As the figures show, its "footprint" (represented by black oval) is longer and narrower than the traditional Biradial (Elliptical) tip-groove contact area. Because the Hyperelliptical footprint geometry is narrower than both the Biradial and long-contact shapes such as the Hyperbolic, it is pre-eminent for reproduction of the stereo-cut groove.



a measurable drop in distortion

As a result of the optimized contact area of the Hyperelliptical tip, both harmonic distortion (white bars in graph above) and intermodulation distortion (black bars) are dramatically reduced.

upgrade your present M95 If you already have a Shure M95 Series Cartridge, you can improve its freedom from distortion right up to the standards of the new M95HE cartridge simply by equipping it with a Model N95HE stylus. The cost is extraordinarily low—yet the difference in sound will be immediately apparent. Takes only seconds to install — requires no tools whatsoever.

M95HE cartridge & N95HE stylus



AUDIO ENGINEERS P/L 342 Kent Street SYDNEY 2000 NSW AUDIO ENGINEERS (Qld.) 51A Castlemaine Street MILTON 4064 Qld. NOMIS ELECTRONICS P/L 689 South Road BLACK FOREST 5035 SA AUDIO ENGINEERS (Vic.) 2A Hill Street THORNBURY 3071 Vic. ATHOL M. HILL P/L 33 Wittenoom Street EAST PERTH 6000 WA

Radar for the blind

James W. Park

Until technology can produce 'synthetic vision' for the blind, the sonic torch may prove to be the practical answer to enabling blind people to move more freely around their environment.



THE ABILITY to sense the environment accurately, particularly within an immediate neighbourhood of around five metres, is a prerequisite of the mobility and lifestyle of the higher animals, including man. In man and many of the primates the sense of sight is the most important of the senses providing information about the environment; hence the incapacitation and relative helplessness of the blind.

Other species of mammals, however, rely chiefly on different senses, and in considering the problems of the blind the bat becomes particularly relevant.

Most species of bats are totally blind in the visual sense, but achieve an awareness of their surroundings in great detail by emitting high frequency sounds (many of them above the frequency range of human audibility) and listening to the echoes received from nearby objects. In the ocean dolphins and whales also use sophisticated high frequency echo-location, although aided by actual vision.

In this electronic age it is not too difficult to see the possibilities for the blind in an adaptation of this 'sounding' system for recognising the environment. As a principle, using radio waves, radar has been developed over the past forty years, mainly for locating the position of aircraft and ships, so echolocation for the blind is not drawing on totally innovatory ideas.

In adapting the principles of radar as an aid for the blind it became apparent that over the short distances involved (less than ten metres), sound waves of ultrasonic frequency, say in the range of 20 kHz to 100 kHz, were more convenient than radio waves. This is mainly because of the much lower speed of propagation of sound waves — 340 metres per second as compared with 300 million m/sec for radio waves. The method of echo-location using ultrasound is therefore similar to that used by the bat except that the echoes have to be translated into frequencies audible to the human ear.

The most practical and cost-effective way of converting the bat's sounding system to human use has proved to be the 'sonic torch'. The first commercially produced device was developed by Ultra Electronics in the UK, and about 1000 of these units were manufactured before it went out of production. Now an improved 'torch' has been developed in Melbourne, called the Radarsonic Lantern.

Weighing less than 350 g, the Lantern is hand-held like a normal torch. A beam of ultrasonic energy radiates from the front of the unit, much like the beam from a flashlight, and the small fraction of this energy reflected from objects in the path of the beam is detected and converted into audible sound in a listening device worn either in the ear or on the lapel.

The sound heard takes the form of a series of 'beeps', each lasting a quarter of a second and separated by a silent

period of about 20 milliseconds (.02 sec). If the Lantern is pointed directly towards a hard, flat surface like a door or a plate-glass window a few feet away, the beeps are heard as strong, pure tones. The pitch or frequency of the tones is a direct measure of the distance separating the Lantern from the reflecting object.

A blind person can therefore determine the lateral separation of objects in his vicinity by sweeping the 'direction of gaze' of the instrument either vertically or horizontally. The beam is fairly directional, having a width of +/- 8 degrees - 16 degrees in total. By combining the information obtained from sweeping or scanning the beam with the pitch of the beeps (beep frequency decreases as the distance from a reflecting object decreases and vice-versa), the blind user can obtain a three-dimensional picture of his environment, with a range from about 10 mm to 6 m.

Further differentiation of the surroundings is provided by the variation of the beeps. They are not always heard simply as pure audio tones, but for different reflecting surfaces take the form of chirps, tweets, warbles, swishes, etc. With experience the blind person can learn to distinguish between many different features of his environment.

A blind American, Fred Gissoni, experienced in the use of a sonic torch, clearly describes the effectiveness of this aid to the blind:

"Once, while demonstrating the use of the aid in a room which was totally unfamiliar to me, I was asked to walk about the room describing objects that I found. I was able to walk about finding clear aisles, chairs and doorways. Suddenly near the centre of the room I found an object which gave a most curious set of signals. Against my better judgment I described the object as giving the impression of being a table but at the same time having a fence in the middle of it. This description was greeted with a combination of laughter and applause. The object I was examining was a ping-pong table.

"Another time, again in an area which I was visiting for the first time, I was asked to point the aid at an object and describe what I observed. After a few seconds I said that the impression I received was of a rock fence with foliage sticking through it. Upon examining the object by touch I found it to be just that: a rock fence with foliage sticking through it."

Gissoni also describes how he developed a memory bank of sounds, not necessarily restricted to the sound of an individual beep. For example, when standing at the foot of a flight of steps and scanning the beam upwards, the frequency of the signal increases in steps (rather like a musical scale), and this kind of effect is soon memorised.

When walking at a normal pace and carrying the aid in a natural position so that it points forwards, all stationary objects in the path of the beam will cause the pitch of the beeps to fall with closer approach. The presence of a constant frequency signal in this situation could indicate another pedestrian walking ahead at the same pace, and of course the absolute pitch of this signal would indicate how far away he or she was.

Better than such written examples of the use of the Lantern are tape-recorded demonstrations or, best of all, actually listening to the signal while handling the Lantern. The blind are therefore best trained to use the device by an interested sighted person, using a set of printed instructions supplied with each unit. There are 16 illustrated lessons, each an hour long, and the sighted instructor simply directs the blind pupil through a series of exercises of increasing difficulty.

After the first quarter of an hour the blind person can already use the aid as a simple obstacle detector, and after ten hours of training can easily perform such tasks as locating and picking up small objects like a ball of string or even an envelope lying on a table. The instru-

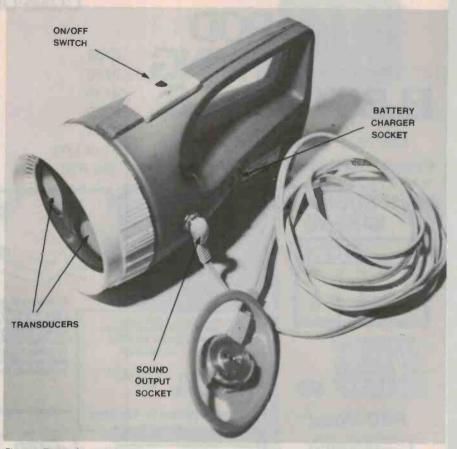


Figure 1. The Radarsonic Lantern.

ment can sense and discriminate very small objects, for example being able to detect and render identifiable a pencil at a distance of 2 m, making the Lantern a true and extremely efficient environmental sensor.

In summary, there are four features of the sonic torch which the blind user combines to form a mental picture of his environment:

- 1. The lateral discrimination inherent in scanning a narrow beam;
- 2. The range or distance information provided by the pitch or frequency of the beeping tone;
- The quality or timbre of the signal showing characteristics of the reflected surface;
- 4. The intensity or loudness of the signal this gives some information on the extent of the reflected surface, and will also vary when the angle of the instrument's 'direction of gaze' is altered with respect to a reflecting surface, the loudest signal being received when the Lantern is pointed in a direction perpendicular to the surface.

Technical details

Although the blind user has no need to be aware of the technical details of the Lantern's operation in order to use it effectively, they are easily explained and illustrated.

The Lantern has an overall length of 165 mm, weighs 330g, and is housed in a moulded high-impact plastic case with carrying handle. Power is supplied by a self-contained 9 V rechargable nickel-cadmium battery of 150 mAh capacity. Current drain during operation is nominally 24 mA, so that a fully charged battery provides six hours of operation. A small battery charger is supplied with the Lantern, which will fully charge the battery in 15 hours.

Two ultrasonic transducers (one transmitting and one receiving) are housed in the front of the unit (see Figure 1); these are electrostatic types, identical for transmit and receive. They require a dc bias voltage of 150 V, which is supplied by a six-stage diode/capacitor voltage multiplier driven from the ultrasonic transmit amplifier (see Figure 2).

The electronic components include 11 bipolar transistors, one FET and two integrated circuits. These and associated resistors, capacitors, etc. are mounted on two printed circuit boards contained within the rectangular portion of the case (see Figure 1). The battery is housed to the rear of the pc boards.

Only two controls are required: an

ELECTRONICS

425 High St. Northcote. Vic. Phone (03) 489-8131. Telex 38897

1-9 10+ 2708 \$6.50 \$5.90 2716 \$7.90 \$6.90 4116 \$2.90 \$2.30 2732 \$17.90 \$16.90 \$2.40 2114 \$2.75 \$2.50 2114 LP3 \$2.80 Z80 P10 \$5.25 \$5.90

COMPONENT SPECIALS

********** AUDIO NEW



 2 Hi-Low microphone inputs 2 Magnetic/Ceramic phono inputs • Also tape and tuner inputs • 2 VU meters • Stereo or mono • Independent CUE on each chan a Compact size, 26 x 20 x 6.5cm a 9V. battery operation, ext. DC input socket.

\$89

PRO Model



 Facilities for 4 stereo program input and 2 mic. inputs a Built-in low noise preamplifier for magnetic phonos and low or high impedance microphones a Professional stereo slide controls o Headphone circuits to monitor each input and output a Talk switch to attenuate music volume 14db so mic's can be used without and circuit for monitor love to the second without and circuit for monitor love to the second without and circuit for monitor love to the second without and circuit for monitor love to the second without and circuit for monitor love to the second without and circuit for monitor love to the second without and circuit for monitor love to the second without and circuit for monitor love to the second without and circuit for monitor love to the second without and circuit for monitor love to the second without and circuit for monitor love to the second without and circuit for the second without and circuit without readjusting music levels • 5 channel stereo graphic equalizer section using separate slider controls • Meters monitor the output of left and right channels independently

\$169

***** "Selectalott"

With this great little kit you don't have to bother about thinking up numbers anymore. It features 40 LEDs and tells you what numbers to choose Great for picking a winner.

\$22.50



CYLON VOICE

Are you sick and tired of that boring voice? Build this delightful little kit and impress your friends with the Cylon Voice.

\$18.50

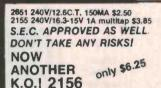
'LE GONG' door bell kit

Are you sick of ding-dongs? You don't have to spend a fortune to hear a pleasant sounding doorbell. This great little kit does the job simply and cheaply. (pushbutton not included)

\$15.00

8" TWIN CONE **SPEAKER**

Incredible frequency range from \$7.00 which beats our competitors hands down. Imagine, for a fraction of the usual pair of hi-fi speakers you can achieve the same gutsy sound. PURRY AT THIS PRICE THEY CAMT LASTI! 1 only \$7.50, 2 for \$14.75, 10 up \$8.90



2 AMP VERSION OF THE 2155



WELLER SOLDERING STATION

A transformer powered soldering station, complete with a low voltage, temperature controlled soldering pencil. The Special Weller features a 'closed loop' which controls maximum tip temperature, thereby protecting temperature sensitive components while the grounded tip protects voltage and current sensitive components. Features:

• quick connect/disconnect plug for the soldering iron

• extra large wiping sponge • tip tray to store extra tips • 2m flexible 3-wire power cord.

ONLY \$56.90

INCREDIBLE TRANSFORMER

240V/15-30V 1A multitap HURRY!!!!

\$4.90

REED SWITCH AND COIL NOW THRASHED TO RIBBONS

60°

RACK MOUNTING



Beautiful fashionable sturdy durable matt black finish

1-4 \$39 95 5 up \$35.00 Standard 19" (48.3cm) stacking

 8-12 V DC operation • 225 OHM coil resistance • Silver change over (S.P.D.T.) contacts handle up to massive 2 amps at 24 V DC or 100 V AC • Mounts directly on to PCB • Meal for many amplications. for many applications

10'8 \$1.50 \$1.20 \$1.00



LCD PANEL METER KIT

This economical evaluation kit features on-board clock and reference, accuracy guaranteed to ±1 count over entire ± 2000 counts, single reference voltage for ratiometric operation plus many more important features. Kit includes PC Board & hardware, A/D converter, LCD display, resistors, capacitors, wiring diagram, application notes and data sheet (power supply not included).

\$34.50

BUILD YOUR OWN SPEAKERS WITH PHILIPS



QUALITY **SPEAKERS** ETI-4001 4-WAY 150W kits: Pair \$529 Cabinets \$190





Bankcard Mail Orders Welcome

Please debit my Bank	card
Bankcard No	
Expiry Date	
Name	
Signature	
	#ETI 7/81 =

TO ORDER: Heavy Items sent Comet Freight on. Mail Order phone 481-1436. Wholesale Customers phone: RITRONICS WHOLESALE 489-7099 or 469-1923. Mall Orders to P.O. 235 Northcote 3070. Minimum mall order \$2. Add extra for heavy items and registration, certified mail. Prices, spec. subject to change without notice.

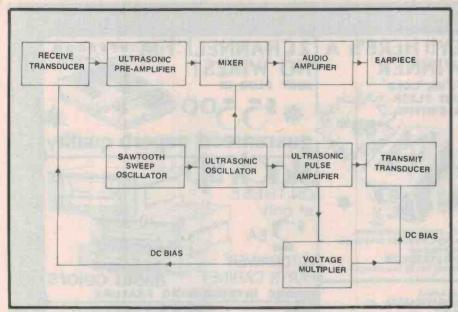


Figure 2. Block dlagram of how the Radarsonic Lantern works.

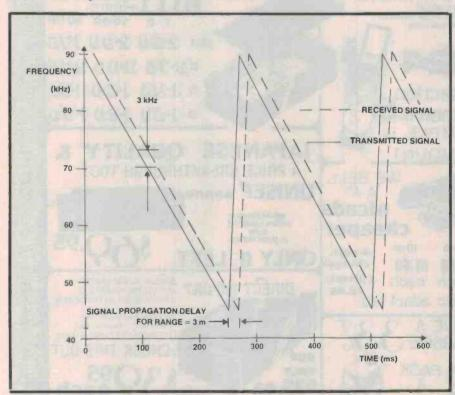


Figure 3. Transmitted and received signals.

ON/OFF switch on top of the unit and a sound volume control on the right hand side. On the left hand side of the case are the two sockets for the earpiece and the battery charger.

The unit is basically a frequency-modulated radar set, and the principle of operation may be explained easily with reference to the block diagram of Figure 2 and the graph of Figure 3.

The sweep oscillator (see Figure 2) produces a sawtooth sweep voltage having a rise-time of 250 ms and a flyback time of 20 ms. This voltage

frequency-modulates the ultrasonic oscillator, causing its frequency to sweep downwards from 90 kHz to 45 kHz and then to return, as shown by the unbroken line in Figure 3. The ultrasonic oscillator is simply a two-stage multivibrator with constant current stages supplying timing currents. These constant current stages are controlled by the output of the sweep generator.

The broken line in Figure 3 shows the frequency of the echo signal reflected from a flat, vertical object 3 m from the

Lantern. It will be seen that during the 250 ms duration of the sweep there is a frequency difference between transmitted and reflected signals of 3 kHz. The echo signal is detected by the receive transducer, amplified and fed to the mixer (which uses an MPF104 FET). Since the transmitted signal is also fed to the mixer (see Figure 2) there appears at the mixer output the difference frequency of 3 kHz. This signal, being in the audio range, is amplified by the audio amplifier and fed to the earpiece, thus producing the beeping sound characteristic of the device.

A variation in the distance of the reflecting object from the Lantern alters the time-lapse between transmission and reception, with a subsequent proportional variation in the difference (audio) frequency.

Obviously, two reflecting surfaces at different distances but both within the lateral width of the beam will produce two quite clear audio frequencies. In the buzzing confusion of the real world, surrounded by objects both stationary and moving, of various shapes and surface textures, very complex intermodulation of the audio signals results, and the signal heard is far removed from the pure tone situation illustrated in Figure 3. However, although it would be difficult to differentiate all these signals analytically, after some experience with the Lantern the blind person learns to memorise and discriminate between the various sounds heard, and to know from the quality or timbre of the beep exactly what he is confronting.

As presently supplied the Lantern contains commercial quality components of temperature rating 0 to 70 degrees C, and the battery is expected to operate over the range 0 to 50 degrees C. The instrument might therefore fail in sub-zero temperatures. It is suitable for operation in the rain, but cannot withstand immersion. These conditions, however, are fairly common for commercial electronic products, and permit consistently reliable operation in Australian conditions as well as in the majority of conditions in most other countries. The cost of the Radarsonic Lantern in Australia, including battery charger and training lessons, is \$300.

The ultimate technological solution to the plight of the blind may be the provision of 'synthetic vision' by coupling some kind of minute television camera to electrodes implanted in the brain. Research in this area is still in a very primitive stage, however, and until such a solution is feasible, the sonic torch may well be the most practical aid yet developed to help the blind.





THESE ARE AN ABSOLUTELY
FANTASTIC SWITCH (2 POLE x MAKE)
MOMENTARY ACTION WITH A
FIRM & POSITIVE 'CLICK' ACTION
USE FOR ALARMS / INTERCOMS ETC ETC.

model

DLP-1

S

MON

STOCK

PACK

SAVE A

MASSIVE

1~9

\$1 **90**

ideal P·C·B mounting





10up

\$1.60

a.c./d.c. adapt req

each each

4 cell

* (illust)

charger

12.45



HO500 HO501 HO502 HO512 TO3 Minifin TO3 Univ 'U' Mini 'U' TO5 Round .60 .20 \$3.50 \$8.50 \$4.50 \$4.95 HO522 75mm Fan HO522 / 5mm Fan HO526 225mm Fan HO560 HD 75x110x33 No Holes HO561 HD 75x110x33 Twin TO3 HO570 MD 75x102x25 No Holes HO571 MD 75x102x25 Twin To3 \$2.75 ONLY II LEFT

IN DASH MODEL SENSATIONAL RACK MOUNTING CABINETS DIRECT IMPORT



ANONIDISED SATIN BLACK

₹

STOCK

MON

 \equiv

STOCK

MON

Z

STOCK

MON

STO

 \equiv

Q

MON

S Q

Get a Real Pro-Finish Like "Nakamichi" - 'Technics' etc (Try the MOSFET AMP in One!) CHECK THIS OUT

each



SORRY WE COULDN'T CELEBRATE "THE WEDDING"

WE WERE TOO BUSY **GETTING YOUR ORDERS OUT** IN OUR USUAL SUPERFAST MANNER ... IF YOU HAVE NOT TRIED US . . . YOU ARE LOSING TIME AND MONEY!!

AUSTRALIA'S FASTEST MAIL DROER SERVICE

ALTRONICS P.O. Box 8280
PERTH, STIRLING ST.. WA 6000 THE ONE-STOP ELECTRONICS SHOP FOR YOU

ALL ORDERS \$2 ONLY P. & P. FLAT CHARGE

BANKCARD/MONEY ORDER/CHEQUE - SORRY NO C O.D. ALL ITEMS IN STOCK AND DESPATCHED TO YOU SAME DAY Just compare our prices — including the \$2 P. & P. and you'll see we're streets ahead — and weeks in delivery time too — THAT really is dynamic and original.



YOUR NEAREST

Sinclair 2x80

DEALER IS

NEW SOUTH WALES

City Personal Computer, 75 Castlereagh Street, Sydney, NSW, 2000. Phone 233-8992.

Emona Enterprises Pty. Ltd., Suite 206/611 George Street, Sydney, NSW, 2000. Phone 212-4815.

Electron 2000, 181 Wharf Road, Newcastle, NSW, 2300. Phone (049) 26-2918.

David Reid Electronics Pty. Ltd., 127 York Street, Sydney, NSW, 2000. Phone 29-6601.

A.C.T.

Computer World, Shop G71, Gallery Level, Woden Plaza, A.C.T., 2606. Phone 81-1368.

ALBURY

Minit Computer Service, 530 Kiewa Street, Albury, NSW, 2640. Phone 21-5933.

SOUTH AUSTRALIA

Acuis Trading, 185 Pirie Street, Adelaide, S.A., 5000. Phone 223-1900.

VICTORIA

Minit Computer Service, 119 McCrae Street, Bendigo, Vic., 3550. Phone 43-2589.

David Reid Electronics Pty. Ltd., 356 Lonsdale Street, Melbourne, Vic., 3000. Phone 602-4673.

Radio Parts Group, 562 Spencer Street, West Melbourne, Vic., 3003. Phone 329-7888.

Rod Irving Electronics, 425 High Street, Northcote, Vic., 3070. Phone 489-8131.

QUEENSLAND

Datacom, 101 F.E. Walker Street, Bundaberg, Qld., 4670. Phone (071) 71-4740. Software 80, 200 Moggill Road, Taringa, Qld., 4068.

Phone (07) 371-6996. WESTERN AUSTRALIA

Micro-Base, 127 Fitzgerald Street, Perth, W.A., 6005. Phone 328-9308.

expand your sinclair 2008

8K ROM \$75 16 K RAM \$150 available now! The perfect way to upgrade

The perfect way to upgrade your simulair inexpensively.

CASSETTES, BOOKS ... and FLICKER FREE, REAL TIME MOVING GRAPHICS

•BREAKOUT • LUNA LANDER • SPACE BATTLE • PING PONG •
• GRAPHICS • MUSIC • HEXADECIMAL • ACTIVE DISPLAY • MOVIES •

No modifications to hardware whatsoever. All software is thoroughly tested and claimed to be the most advanced developed so-far. Games are written in machine code to make maximum use of memory and provide continuous live action without loss of TV synchronisation. All programs run in 1K memory unless otherwise stated.

ORDER FORM: SINCLAIR EQUIPMENT (AUSTRALASIA) PTY. I	
86-88 Nicholson Street, Abbottsford, Victoria, 3067. Telephone 419 3033.	

Quantity	l(em	Item Price	Total
	Ready-assembled Sinclair ZX80 Personal Computer(s) Price incl. ZX80 BASIC manual, excl. mains adaptor	\$199.00	
	Mains Adaptor(s) (600 Ma at 9V DC Nominal unregulated).	\$ 16.00	
	8K ROM	\$ 75.00	
	I6K RAM	\$150.00	

l enclose cheque/Bankcard/Diners Club/Amex

Name

Address

Postcode

EAS



Until now, building your own computer could cost you around \$600 — and still leave you with only a bare board for your trouble. The Sinclair ZX80 changes all that. For just \$199 you get everything you need including leads for direct connection to your own cassette recorder and television. The ZX80 really is a complete, powerful full-facility computer matching or surpassing other personal computers costing much more. The ZX80 is programmed in BASIC and you could use it for anything from chess to running a power station.

Two unique and valuable components of the Sinclair ZX80: the Sinclair BASIC interpreter and the Sinclair teach-yourself BASIC manual. The unique Sinclair BASIC interpreter: offers remarkable programming advantages — unique one touch key word entry. The ZX80 eliminates a great deal of tiresome typing, Key words (RUN, PRINT, LIST etc) have their own

single key entry. Unique syntax check. Only lines with correct syntax are accepted into programs. A cursor identifies errors immediately, preventing entry of long and complicated programs with faults only to discover them when you run.


Excellent string handling capability — takes up to 26 string variables of any length. All strings can undergo all rational tests (e.g. comparison). The ZX80 also has string input to request a line of text; strings do not need to be dimensioned. Up to 26 single dimension arrays, FOR/NEXT loops nested up to 26. Variable names of any length. BASIC language also handles full Boolean arithmatic, conditional expressions, etc.

Exceptionally powerful edit facilities, allows modification of existing program lines. Randomise function, useful for games and secret codes. Timer under program control. PEEK and

POKE enable entry of machine code instructions. USR causes jump to a user's machine language sub-routine. High resolution graphics with 22 standard graphic symbols. The Sinclair teach-yourself-BASIC manual 96 page book free with every kit.

Fewer chips, compact design, volume production means MORE POWER FOR YOUR DOLLAR! The ZX80 owes its low price to its remarkable design; the whole system is packed onto fewer, newer more powerful and advanced LSI chips. A single SUPER ROM, for instance, contains the BASIC interpreter, the character set, operating system and monitor. And the ZX80's IK byte RAM is roughly equivalent to 4K bytes in a conventional computer because the ZX80's brilliant design packs the RAM so much more tightly. (Key words occupy just a single byte). You can add to the memory via the expansion port, giving a maximum potential of 16K.

ZX80 8K BASIC ROM



THE CHIP

A drop-in replacement for the existing 4K BASIC ROM, comes with a new keyboard template and a supplementary operating manual. Designed for high-level, full facility computing.

Available NOW from:

SINCLAIR EQUIPMENT (AUSTRALASIA) PTY. LTD., 86 Nicholson St., Abbottsford, Vic., 3067. Tel. 419 3033.

Superconducting magnetic sensors


Scientists at the IBM Thomas J. Watson Research Centre have constructed experimental superconducting magnetic sensing devices whose operating characteristics approach limits imposed by fundamental laws of physics.

THE PROMISE of an increase of two orders of magnitude in sensitivity is spurring on research into new magnetic sensing devices containing Josephson junctions. The devices belong to a family called SQUIDs, Superconducting QUantum Interference Devices, which employ superconducting metals that lose all electrical resistance at temperatures close to absolute zero (273 degrees Celsius below zero).

When incorporated in complete measurement systems, the devices could permit measurement of changes in magnetic fields as small as one millionth of a millionth of the field of the earth when those changes occur at frequencies above 10 kilohertz. Such measurement capability would represent a 100-fold increase in sensitivity over existing commercial measurement systems that use similar magnetic sensing devices, for a range of application areas that includes geophysics, biomedicine, and pure science.

SQUIDs have been used in measuring variations in the magnetic field at the earth's surface, which is important in searches for geothermal energy sources and minerals and possibly in earthquake prediction. They have been used in detecting heart and brain waves (magnetocardiography and magneto-encephalography). SQUIDs have also been used to make voltage comparisons to one part in 100 million and current comparisons to one part in 109. In addition, SQUIDs have played roles in attempts to detect gravity waves and in searches for quarks - fractionally charged particles believed to be the building blocks of elementary particles such as neutrons and protons. They have also been used in studies of magnetic materials. Significant improvements in SQUID performance thus have, potentially, both practical and scientific importance.

The advances discussed here were recommunity by several IBM research California, Berkeley.



This shows a 10-turn square spiral input coil coupled to a SQUID (Superconducting Quantum Interference Device). The structure just below the coil in the photo contains the Josephson tunnel junctions that are the basis for the SQUID operation. The coil is approximately 175 micrometres (0.007 inches) wide.

groups beginning early 1979 and have stimulated further work at IBM as well as elsewhere. The work relates to SQUID devices made using several different technologies.

Fabrication of the "Josephson tunneljunction" SQUIDs relies heavily on technology developed in the long-term IBM research effort to build a laboraprototype superconducting computer that uses related SQUID devices in experimental memory and logic circuits. Those lead-alloy tunneljunction SQUIDs, designed and studied by researchers Dr. Mark B. Ketchen and Dr. Richard F. Voss, showed a factor-of-30 less noise than the previous best example of such a device. This performance has recently been equalled by a tunnel-junction SQUID made with a different technology based on superconducting niobium that moreover exhibits exceptional durability, according to IBM researchers Voss, Dr. Robert B. Laibowitz, Dr. Stanley I. Raider and Dr. Christina M. Knoedler, and Dr. ported to the worldwide scientific John Clarke of the University of

Yet another SQUID technology involves IBM's recently achieved ability to construct the world's narrowest metallic stripes (as little as eight nanometers wide) with high-resolution. electron-beam lithography. The resulting ultra-small "nanobridge" SQUIDs, also fabricated out of the superconducting metal niobium, display a factor-of-two improvement over the above tunnel-junction SQUIDs when measured at a temperature of 4.2 degrees above absolute zero. This was the work of Voss, Laibowitz, and Dr. Alec N. Broers.

Technical background

The SQUIDs discussed here consist of two Josephson elements connected together in a thin-film ring of superconducting metal. Each Josephson element has two superconducting electrodes that are separated by a "weak link", either a very thin layer of insulator that is placed sandwich-like between the electrodes (to form a tunnel junction), or an ultra-small superconducting stripe connected between coplanar electrodes (to form a nanobridge). These weak links give rise to so-called Josephson coupling effects by allowing supercurrents of electron pairs to "tunnel" or pass from one electrode to the other, up to some maximum supercurrent.

SQUID operation is based on such Josephson tunnelling and magnetic-flux quantisation. In the latter phenomenon, when a superconducting ring is placed in an external magnetic field, supercurrents are set up in the ring such that the net magnetic flux (magnetic field times area) through the plane of the ring takes on values that can only be integral multiples of a fundamental unit of magnetic flux called the flux quantum. The essential point is that fields external to the SQUIDs affect the supercurrents through them: the fields change the maximum amount of supercurrent that can exist in the SQUIDs.

Currents greater than this critical supercurrent cause SQUIDs to enter the nonsuperconducting or voltage state.

In a complete measurement system. an input coil is used to extend the versatility of the SQUID for measurement of quantities such as voltage and current as well as to optimise magneticfield measurements. Overall system performance, or sensitivity, thus depends on the input circuit as well as the SQUID. Achievement of nearultimate low noise levels in SQUIDs consequently increases the importance of optimising the input circuit for the purpose of improving overall system measurement sensitivity.

IBM researcher Ketchen, together with Mr. Jeffrey M. Jaycox, an MIT graduate student working at IBM, most recently reported such an optimised input coupling scheme. They devised and tested a method for lithographically constructing a lead-alloy thin-film multiple-turn coil directly above a SQUID loop. The input coil is in the shape of a square planar spiral. A leadalloy SQUID and a tightly coupled 100turn input coil occupy an area of approximately two square millimetres.

Noise is the ultimate limit to the sensitivity of a SQUID sensing device. It can result, for example, from random motion of electrical charge produced by

peratures. But even at absolute zero, noise still exists as so-called zero-point fluctuations, a manifestation of the uncertainty principle of quantum mechanics. Indeed, the IBM researchers showed that the noise in the niobium nanobridge SQUID is only somewhat greater than the limit set by fundamental physical theory.

In agreement with circuit theory, SQUID-noise reduction was a result of decreased size of the Josephson

Supercooled AD converter produces 6 bits at 2 GHz rate

Researchers at the National Bureau of Standards in Boulder, Colorado, have succeeded in building an experimental Josephson analog-to-digital, converter capable of two billion 6-billion per second — the highest conversion rate ever achieved.

The converter built of Squids (Supercooled Quantum Interference Devices), works like a flash converter but uses only six elements (rather than 36) and fits on a 1 sq. mil. silicon die.

A study has shown that an 8-bit part operating at somewhat lower rates is also feasible. The Jab setup — consisting of a 2 GHz sine-wave generator, sampling scope, ransmission lines and refrigerator - cost about US\$60-000.

the thermal agitation at elevated tem- elements as well as optimisation of circuit parameters. The cross-sectional area of the weak links in the nanobridge SQUID (that is, the cross-sectional area of the metallic stripes) was 0.001 square micrometres. For the lead-alloy tunnel junctions, the weak-link or insulator area was 10 square micrometres. Finally, for the niobium tunnel junctions, the weak-link area was 1.0 square micrometres.

> The reported low-noise behaviour has been demonstrated only when magneticfield changes occur at relatively high frequencies (10 kHz to 100 kHz). At sufficiently low frequencies, performance of all devices is degraded by the presence of so-called 1/f noise. Such noise (read "one over f noise") becomes more and more pronounced as the frequencies of the magnetic-field changes decrease.

> Measurements of the 1/f noise have been made for the lead-alloy SQUID by Ketchen and Dr. Chang C. Tsuei. This noise was found to be comparable to that in commercially available SQUIDs. indicating that the strength of the IBM SQUIDs is in their higher frequency performance. The origins of 1/f noise are not well understood. Continuing research on these SQUIDs could improve our understanding of the origin of that

MOSS COMPONENTS.

PO BOX 324, FAIRFIELD, NSW 2165.

RESISTORS

%W Carbon Film 5% 4¢ 1/4W Carbon Film 5% 3¢

DIODES

IN40048¢ IN4007 ... 14¢ IN5404 ... 38¢ IN4148 5¢

5mm RED LED., 15¢

Mounting Holder.....4¢

TAG TANTALUMS 60¢ each

Write for Catalogue Pack & Post 10% Min \$1.00 Max \$5.00 Office, 68 Dawson St., Fairfield, NSW.

HIGH QUALITY

Baked Enamelling Hammertone Wrinkle etc.

SPECIALIST IN ALL OFFICE EQUIPMENT INDUSTRIAL AND SPRAY PAINTING

COUGAR INDUSTRIAL SPRAY PAINTERS

86 Robey Street, Mascot, NSW 2020 Phone (02) 667-1325

Travelling into the city may be a health hazard. Why not shop in Dandenong for all your electronic needs at

ofronics

295 Thomas Street, Dandenong. Ph. 791 2900

OPENING SPECIAL

Dick Smith.

SYSTEM 80 COMPUTER Only \$699, save over \$50

(\$10 Freight Charge for Interstate Orders)

We also sell Bargain Priced **ELECTRONIC SURPLUS** (from United Trade Sales)

JAYCAR - FOR HARD-TO-GET COMPONENTS

Listed below are just some of the products that we stock that are not normally available from your present supplier or are scarce at the moment.

NESS 34 N 3/-2	EA NESSSUAN \$2.2011
	\$ 1.35
	111. \$2.55
\$39.50 2SK134/2SJ49 Power I	Mosfet Transistors \$ 7.50 ea.
BF469/BF470	\$ 1.65 ea.
26.50 ea. 74C14 (watch out for in	ferior substitutes) \$ 1.50
9.75 ea. OM350 Masthead amp/	VHF Converter I.C. \$ 9.50
1.75 ea. TEA1002 Colour Encod	ler I.C. \$17.50
8.86 MHz X TAL	\$ 7.50
\$	\$39.50 \$49.50 \$59.50 \$39.50 \$254.50 ea. \$9.75 ea. \$1.75 ea. \$26.50 ea. \$1.75 ea. \$1.75 ea.

* See our double page kit ad in this month's E.A. *

ETONE SPEAKERS

At last you can obtain the famous Australian-made ETONE speakers from our City Showroom. We also stock the incredible Motorola Piezo horn tweeters.

P.A. SPEAKERS

10"	(250mm) 131	60W (RMS)	\$ 51.50
12"	(300mm) 246	100W (RMS)	\$ 78.00
12"	(300mm) 267	150W (RMS)	\$131.00
15"	(380mm) 801	200W (RMS)	\$214.00

Motorola Piezo: Frequency Response 2KHz — 28 KHz

100 Watts RMS \$15.00 ea. KSN 1005A

KSN 1025A

\$24.00 ea

FREE SPEAKER **CABINET DESIGNS**

We will supply at no charge profesionally designed cabinet drawings for your ETONE speaker systems. Fold back monitors, P.A. Bins and Hi-Fi systems are available.

Interstate customers: Send S.A.E. with your enquiry.

HI-FI SPEAKRS

Size	Type	Power	Handling	Price
6" (150mm)	605	Midrang	e120W (RMS)	\$32.00
6" (150mm)	608	Woofer	80W (RMS)	\$34.55
10" (250mm)	108	Woofer	50W (RMS)	\$33.00
12" (300mm)	518	Woofer	100W (RMS)	\$49.00

HIGH POWER IONIZER KIT

We have developed an "Experimental" ionizer kit that is capable of producing high intensity electric fields that are not necessarily Ozone producing. It works directly from the 240V mains and will produce around 7.5 KV.

Kit is supplied with instructions and suggestions as to how to get the best out of this unit. Short form kit - \$19.50.

ETI PEAK READING POWER METER KIT

See ETI June '81. Contains all components inc. High quality rectangular LEDS.

THIS MONTH SPECIALS!! **Electret Condenser Mic.**

inserts. Normally \$2.45.

EXTRA VALUE This month \$1.49 Grab them while they last!

40-Way Rainbow Cable

-20 twisted pairs - Mil Spec. Only \$1.95/m.

Hey! That's 40m of hookup wire for less than \$2.00!!

6 x 4" Speakers

Ideal for car radio replacement, etc. Normally around \$4.50.

This month \$2.95!! SUPER VALUE

Call in to our showroom to see the 5000 Preamp



Shop Hours: Mon - Sun -9AM - 5.30PM



Sussex St Sydney 2000, Ph 264 6688

ETI 5000 AMP COMPLETE KIT -

- THE WORKS

-ONLY \$289.00

PAP C	HARGES:	CHARGES
	S 5 - \$9 99	\$1.00
	\$ 10 \$24 99	\$2 00
	\$ 25 \$49 99	\$3 00
	\$ 50 - \$99 99	\$4 00
	\$100 or more	S5 50

Series 5000 stereo control preamplifier

Part 1.

Designed as the 'perfect partner' to our Series 5000 MOSFET stereo amplifier, this preamp offers many unique features.

IN DESIGNING the Series 5000 Stereo Control Preamplifier we have had to look closely at the facilities and options available on existing preamplifiers. The concept that evolved was to design a preamplifier with the accent on versatility and control. We judged that most Series 5000 components will be built by those interested in high quality sound, who will therefore spend a considerable time taping, either from source material or dubbing from one deck to another. The preamp should therefore offer good facilities for taping and tape dubbing.

Tape facilities

Two tape inputs have been provided, either of which can be selected as a source input or used through a conventional tape monitor circuit. Dubbing from one deck to another is simply a matter of selecting the playback deck as an input and selecting the record deck with the tape monitor facility. Now if a tape deck were put into record mode and then selected as a source, its output would be connected via the preamplifier back to its own record input. This forms a feedback loop that would lead to oscillation, probably within the audio spectrum and at full power. To prevent this, this preamplifier automatically mutes the record output to any tape deck that is selected as a source input. If any other source is selected the muting is removed. Thus, both decks can be used simultaneously to record source material.

Metering

Another facility that is essential for high quality taping is a really good set of level meters. Unfortunately, those supplied on most cassette and reel to reel decks are of the -20 to +3 VU type and as such are poor indicators of the true audio level. To overcome this problem the Series 5000 Preamp has been provided with two wide dynamic range LED level meters, each with 3 dB resolution and covering the range

-48 to +9 dB, so a dynamic range of 57 dB can be displayed. The LED level meter displays both the peak and the average of the audio signal at any instant, with the peak indicator having a rapid-attack/slow-decay characteristic that ensures any transient can be easily seen on the display. The prototype has been tested with single pulses and even with pulses as short as $50~\mu s$ the transient was accurately recorded and easily spotted.

A 400 Hz sinewave oscillator is also provided and is selected by one of the positions of the tape input selector. This enables calibration of 0 dB on the LED level meters to match the 0 dB reading on the tape deck meters.

This LED level meter will also be valuable in many other projects where accurate monitoring of an audio signal is required. For this reason we have given it a separate project number (ETI-458). Full details were given in the June issue, so many constructors may already have built the LED level meter.

The preamplifier is provided with both master and monitor volume controls. The master control varies the output to the LED level meters and to the line and tape outputs. In this way the record level can be adjusted. The monitor volume control varies the signal level on the monitor output. Normally the power amplifier would be connected to this output so that the volume can be adjusted without affecting the record level. If the monitor level control is turned fully up, however, and the master control used as the main volume control, the LED level meters indicate the output level below 1.2 V. which corresponds to full power from the power amp. So, in this configuration, the LED level meters function as output level indicators, with full power before clipping occurring at 0 dB.

Mono switching

The ability to mono the two channels is another feature essential in a preamplifier. In the Series 5000 Preamp

David Tilbrook

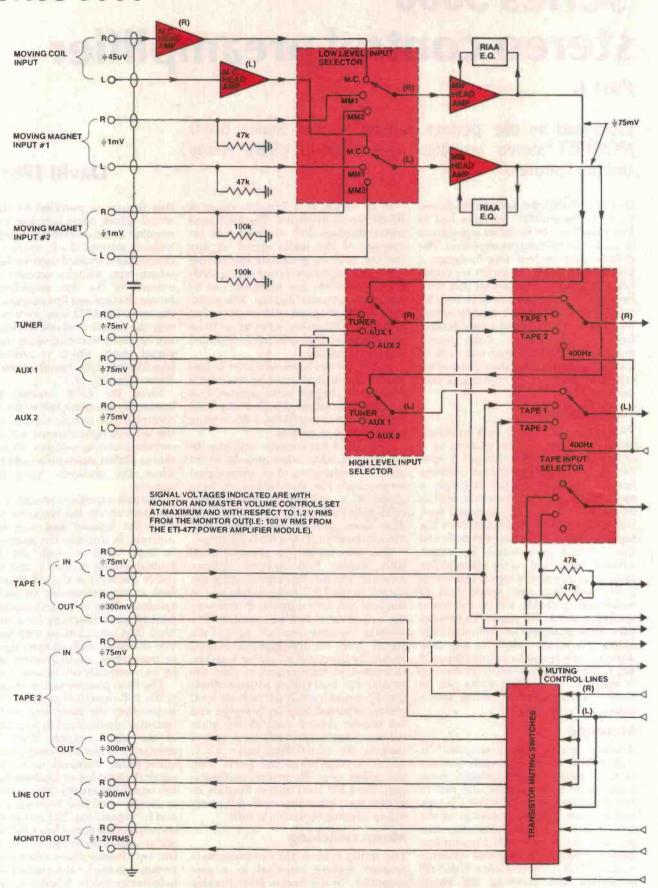
this feature is provided by the *mode* switch which offers both pre- and postmonitor mono switching. If the source mono is selected (L+R, source) the two channels are shorted together before the source-tape switch, actually at the outputs of the line amplifiers. This monos the tape and line outputs, and the inputs to the LED level meters. In this way the record levels on the tape decks can be easily matched using the source signal itself, which is virtually impossible when the two channels have a stereo signal.

Since the L+R (source) position monos the channels before the balance control it can also be used to optimise the left and right channel balance for a certain listening position. Once again, this is almost impossible to do properly when the channels have different signals.

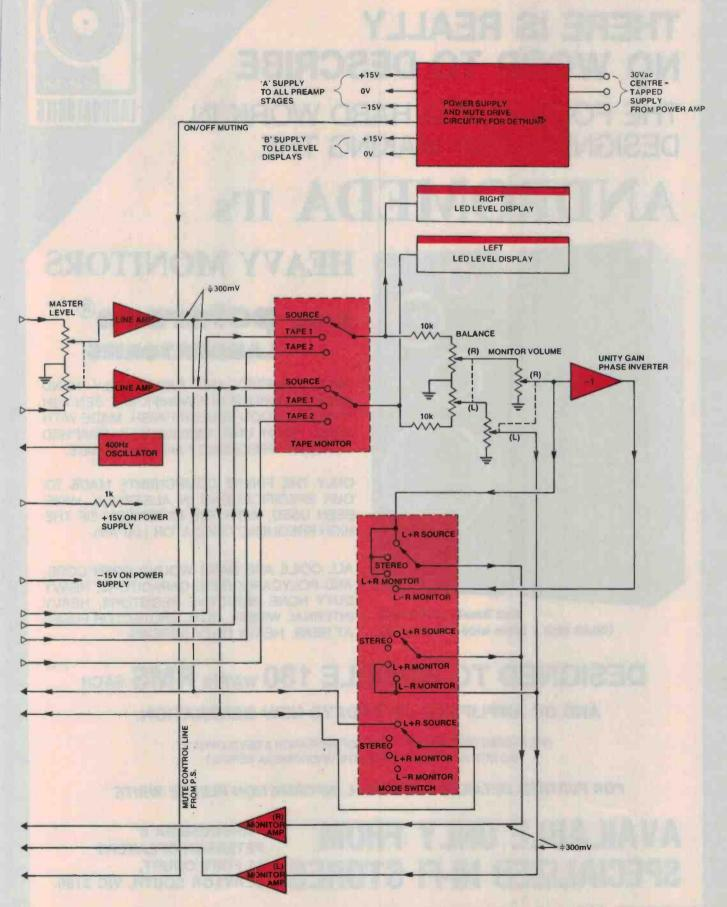
The post-monitor mono facility (L+R, monitor) shorts the channels together after the balance and monitor level controls. In this way the stereo content is kept valid through the balance control so that it can be used to select either the right or the left channel and feed it simultaneously to both loud-speakers. This is a particularly useful facility when listening for a suspected fault that may exist on only one of the two channels, such as cartridge faults, or more often, skating errors produced by an incorrectly set-up tone arm.

The final position on the mode switch is the L-R (monitor) position. This acts in precisely the same way as the L+R (monitor) position but inverts the phase of the right channel first. This is primarily to facilitate easy detection of out-of-phase channels such as would occur if cartridge or loudspeaker leads are wired incorrectly. The mode switch is simply switched between the L+R and L-R positions. The system is set up correctly if the sound has a full bass end and a stationary image in the centre of the two loudspeakers when the mode switch is in the L+R position. If the bass is better on the L-R position, however,▶

Series 5000



stereo control preamp



THERE IS REALLY NO WORD TO DESCRIBE

eterson LABORATORIS

THE FOUR YEARS HARD WORK IN DESIGNING AND MAKING THE

ANDROMEDA II's



Rec Resale \$1000.00pr 100cm high x 39cm wide x 39cm deep

HEAVY MONITORS

from peterson®

HAND CRAFTED AND INDIVIDUALLY HAND MADE TO ORDER IN MAGNIFICENT SEN-ASH AND OAK WOOD VENEER FINISH, MADE WITH CARE, EACH UNIT INDIVIDUALLY GRAPHED FOR BOTH FREQUENCY AND IMPEDANCE.

ONLY THE FINEST COMPONENTS MADE TO OUR SPECIFICATIONS IN AUSTRALIA, HAVE BEEN USED, WITH THE EXCEPTION OF THE HIGH FREQUENCY RADIATOR (JAPAN).

ALL COILS ARE HAND WOUND OPEN CORE, AND POLYCARBONATE CAPACITORS, HEAVY DUTY NONE INDUCTIVE RESISTORS, HEAVY INTERNAL WIRING, DUAL PROTECTOR FUSES AT REAR. HEAVY DUTY SCREWS.

DESIGNED TO HANDLE 130 WATTS RMS EACH

AND DC AMPLIFIERS OF TODAYS NEW GENERATION.

(WE REGRET OWING TO THE COST OF RESEARCH & DEVELOPMENT NO KITS ARE AVAILABLE ON THE ANDROMEDA SERIES.)

FOR FURTHER DETAILED TECHNICAL INFORMATION PLEASE WRITE

AVAILABLE ONLY FROM SPECIALIZED HI-FI STORES

"ANDROMEDA II"
PETERSON SPEAKERS
11 FURY COURT,
CLAYTON SOUTH, VIC 3189.

then the system has an out-of-phase channel. The surest way to perform this test is to position the loudspeakers directly facing one another and approximately 50 mm apart. The bass should drop *dramatically* when the L-R position is selected.

Block diagram

The overall configuration of the Series 5000 Stereo Control Preamp is best seen by looking at the block diagram. The preamp has both moving coil and moving magnet cartridge inputs. The moving coil phono input is fed directly to a moving coil input preamplifier which amplifies the output of the cartridge up to typical moving magnet signal voltages. The low level input selector switch determines which of the three cartridge inputs is sent to the RIAA-equalised phono preamp stage. The output of this stage is around 75 mV for a 1 mV input signal to one of the moving magnet inputs. The high level input selector switch selects between the output of the phono preamp and one of three other line level inputs (the tape input and two auxiliary inputs).

The output of the high level input selector is fed to the tape input selector together with the two tape inputs and the output of the inbuilt 400 Hz oscillator. A third set of contacts on the switch is used to drive the muting transistors whenever a tape input is selected as a source.

The output from the tape input selector switch is fed through the master level control and line amplifiers to the tape and line outputs, and to the LED level meters and tape-source switch, through the balance and monitor volume controls and via the monitor amplifiers to the main monitor output.

The signal voltages shown on the circuit are with respect to a 1.2 V signal from the monitor output and with the master and monitor level controls fully up. In this condition the average signal voltages at the input to the LED level meters will be around 300 mV. Since the preamplifier is never run with the level meters off scale it is impossible for the preamplifier to overload any stage after the line amplifiers; this is another distinct advantage offered by the LED level meters. As stated earlier, typical signal voltages at the input to the master level control are around 75 mV for a 1 mV input signal to one of the MM inputs. Most moving magnet cartridges produce maximum output signal

voltages of the order of 60 to 80 mV. Some higher output cartridges may produce signals as high as 120 to 140 mV but these are generally the exception. Allowing for a signal input voltage of, say, 140 mV, the output voltages from the main phono amplifier will be approximately 10 V RMS. So this stage must be provided with adequate supply voltage and slew rate capabilities so that overload cannot occur. Fortunately this is not particularly difficult, necessitating a supply voltage of around 15 V and a slew rate of approximately 1 V/µs.

A more detailed discussion of the slew rate requirements of phono stages will be included in part two of this series of articles on the Series 5000 Preamp.

Using op-amps?!

The basis of the Series 5000 Preamplifier is a new audio op-amp by Signetics, the NE5534N and its low noise complement, the NE5534AN. These devices capable of truly are performance. There is a popular misconception among audiophiles that opamp stages cannot 'sound' as good as discrete designs. This undoubtedly has come about due to the introduction of some earlier amplifiers that used 741s, or similar devices, which are simply not suitable for audio applications. The noise performance of these earlier opamps was mediocre and their slew rate figures were typically less than 1 $V/\mu s$. If we consider the output stage of a preamplifier, for example, the maximum output signal voltage from the stage is required to be around 1 V and this dictates a slew rate substantially higher than is possible from a 741 opamp. The result is slew limiting distortion or TIM (transient intermodulation distortion).

The slew rate figures for the 5534, however, are in excess of $10 \text{ V/}\mu\text{s}$, giving the device a large-signal bandwidth of around 10 MHz and maintaining the open-loop gain at 10 kHz at greater than 6000. This is important since it ensures that the negative feedback loop of the stage will not be degraded at higher frequencies. The noise performance of the 5534 is equally good, being equal to or better than the best discrete input stages for input impedances above 1000 ohms.

In order to test the 5534, a high quality moving magnet input stage and a line amplifier stage were built with discrete transistors. Actually these stages were originally designed for the Series 5000 Preamplifier before the

5534s were available. These stages were compared with similar stages designed around the 5534s and both objective and subjective testing was carried out. Both the discrete and IC stages gave measured distortion figures less than 0.001% at all operating frequencies up to 20 kHz. The noise figures were similar and none of the stages gave any indication of slew rate limiting. The subjective testing was carried out by comparing the two phono amps and then the two line amps. The input signal was sent via a selector switch to the inputs of the two stages and the levels matched by potentiometers at the outputs. The wipers of the pots were then connected to a second set of contacts on the selector switch. This configuration allows both the input and the output of the unused stage to be disconnected from the circuit so that no possibility of interaction exists.

After many hours of experimenting with this circuit we were still unable to determine which stage was operating at any one time. The op-amp circuit, however, contains approximately half the number of components of the discrete design

A complete data sheet for the NE5534N will be included with part two of this series.

Tone controls?

As stated earlier, the Series 5000 Preamplifier is intended as a high quality linear preamp, and as such, the conventional tone control circuits have been omitted. This is becoming the accepted practice on high quality preamplifers, since the usual tone control facilities are very seldom used in good sound systems. More importantly, their presence can impair the sound quality unless provision is available to completely remove them from the circuit. If control over the frequency response of the system is required it is usually to overcome problems associated with room acoustics, and conventional tone controls are practically useless. A 1/3-octave graphic equaliser is much more effective and can be incorporated into the system easily. The equaliser is placed in the monitor output circuit, between the output and the power amplifier input, leaving the line output of the preamp free as a general purpose non-equalised output.

In following articles we will describe the specifications and construction of the Series 5000 Preamp as well as the problems that must be overcome to ensure the best possible performance.

'ELECTROTUNE'



A mini synthesizer with 23 note touch keyboard. Has attack & delay, voicing controls. Easy to set up, no fancy test equipment required. It's incredible, the range of sounds it will produce will amaze you.

Cat. K-3506 SEE EA IULY

CORE BALANCE RELAY

earth leakage electronic circuit protector



Includes pre-wound coil

This one should be in every hobbyists workshop - it could save your life! Senses any leakage to earth from a mains appliance (e.g. through your body) and shuts off power before it has a chance to electrocute you.

SEE ETI APRIL

Cat. K-3315

UHF Downconvertor

UHF TV is here: but only a small percentage of TV's are fitted with UHF tuners. Use any standard VHF TV set with this convertor: use for a single channel

Cat. K-3235

SEE ETI MAY

INFRA RED BEAM RELAY



Cat. K-3375

minder, etc. Sounds alarm for wildlife photography.



LOOK AT THESE



The design senses current in the battery earth lead. Reliable circuit, has delay exit fatures built in. Versatile, will operate with most cars. Easy to install

Cat. K-3253 SEE ETI JULY

BENCHMATE




Just the thing for the hobbyist's and experimenters bench. A handy kit featuring a 1.25V. to 16V. @ 1A. power supply, a 1 watt amplifier with HI & LO inputs. Comes with a sturdy metal case, easy to build.

K-3478 SEE EA JUNE

Requires external speaker, you can use the Dick Smith Cat. A-2451 \$9.50

Improve your health NEGATIVE ION GENERATOR



With exclusive Dick Smith easy to build emitter head.

Completely safe - battery or plugpack operated. With an incredibly well researched article showing how beneficial negative ions can bel

Cat. K-3335 SEE ETI APRII.

dB METER

Troubled by noise? Worried about exceeding noise pollution laws? Build this simple dB meter and find out. Easy to build, save \$\$\$ on commercial units.

Easy to build

Cat. K-3476 SEE EA MAY

Random number generator picks your squares, don't blame mum. This box of tricks doesn't favour any number. It's simple to build, think of those \$\$\$

Cat. K-3392 SEE EA IULY



Ideal for audio HI-FI design, test, and repair. Look at the fantastic specs. Sine wave, typically .003% Square wave, 20nS rise and fall times. 15kHz to 150kHz with overlapping ranges. VMOS output stage, 3mV to 3V in 3dB steps.

Cat. K-3467 SEE EA JUNE



INFRA RED REMOTE CONTROL

Control any mains operated (or other) device from across the room Now you can turn the TV off from your chair - or turn the stereo on.

> Cat. K-3380 SEE EA MAY

SERIAL (For System 80) INTERFACE

Enables your System 80 or TRS-80 computer be used with many of the serial-type devices: teleprinters, etc. A must for the hobbyist buff: gives you the chance to use ex-disposals

Cat. K-3608 \$ 5 SEE EA APRIL

HOT CANARY

(short form) SEE EA MAY

A gimmick that will keep any child amused for hours! An electronic bird whistle that sounds just like the real thing.

K-3395

SPEED SENTRY

(short form)

SEE EA MAY

For safer driving. An alarm sounds if you go over a pre-set speed. You set the speed.

Cat. K-3245

DICK SMITH **ELECTRONICS**



See our other advertisements in this publication for addresses, phone numbers, post and packing etc.

'Current trip' car alarm features exit/entry delay and no false alarms

This car alarm uses the battery earth strap as a sensor to detect when a 'courtesy' light or other electrical load occurs when a thief enters a vehicle. The circuitry is simple and immune from false triggering problems.


Phil Wait

A SIGNIFICANT proportion of cars are stolen at least once in their lifetime. The thieves are generally 'joyriders' who use them for a few hours and then abandon them after vandalising such items as wheels, seats, stereo/radios etc. If you fit a good, reliable alarm you're bound to deter all but the most determined of criminals — who are usually professionals out to 'redo' the car or strip it completely for parts. There's almost nothing that will stop the latter type of thief — alarms, steering locks or any other deterrents notwithstanding.

Early car alarms were electromechanical by nature. They generally had a balanced cantilever or a pendulum with a switch contact attached. Any movement of the vehicle would close the contact and latch on a relay sounding the horn. Simple and effective — but prone to false triggering. They've all but disappeared. Others operated from a series of hood and door switches, but installation often proved a major undertaking.

Later alarms became more sophisticated — one type sensed the slight voltage-drop pulse that appears across the vehicle battery's terminals when a load is connected — such as a 'courtesy' light being operated when a door is opened. Reliability often proved a problem with these alarms as they depended on the internal resistance of the battery, which causes the voltagedrop pulse following the connection of a load (the battery terminal voltage drops momentarily and then rises again). Any variation in the terminal clamp resistance produces the same effect — giving rise to false triggering problems.

A cunning variation on this is to detect a voltage drop anywhere in the vehicle's electrical system. We pub-



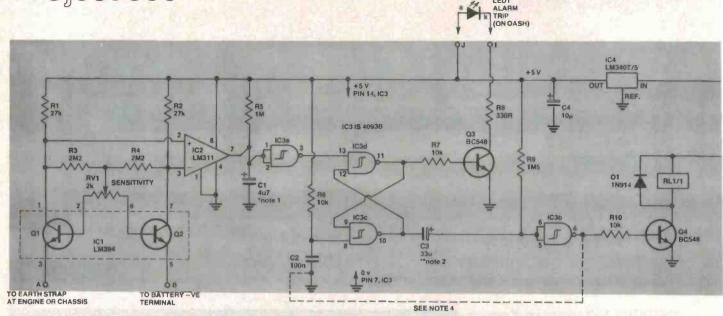
The completed unit was mounted on the lid of a diecast box with a scrap of blank pc substrate underneath as an insulating spacer. The external leads are passed through two grommeted holes.

lished the design for such an alarm some time back in our book 'Project Electronics' (ETI-084). Whilst a popular project, many constructors reported problems with false triggering. In addition, the alarm did not include entry and exit delay times, which many constructors have requested over the years.

This project employs a similar principle to the ETI-084, but rather a different technique. The battery 'earth' strap has a small, but finite, resistance. Any load on the battery will cause a current to flow through the earth strap

(since the vehicle's chassis is used as the return circuit). The current causes a small voltage drop across the earth strap resistance. This is detected and used to trip the alarm. As the 'sensing' input is essentially a very low impedance input, false triggering from magnetic induction or other sources is avoided. Other voltage drop sensing schemes essentially have a medium to high input impedance, hence their susceptibility to false triggering.

Additional measures are incorporated in this project to further reduce the possibilities for false triggering.



*NOTE 1: Value of C1 sets entry and exit delay times.

"NOTE 2: Value of C3 sets alarm-on time.

***NOTE 3: Value of C5 sets flash and horn pulse rate.

NOTE 4: If you wish the alarm to reset itself after 45 seconds following tripping, lift the 'earthy' end of C2 and connect it to pin 4 of IC3b as shown by the dotted line.

NOTE 5: Capacitors C1, C3 and C5 may be either tantalum types or so-called 'low leakage' electrolytics such as the Elna RBLL, or similar.

HOW IT WORKS — ETI 330-

Any load on the electrical circuit of a vehicle will produce a voltage drop across the small, but finite, resistance of the vehicle battery's 'earth' strap. This unit detects that voltage drop and trips an alarm circuit that operates the vehicle's horn. A thief entering the vehicle will inevitably operate a 'courtesy' light or something that draws current, thus tripping the alarm.

The circuit can be divided into five sections: the sense circuit, entry and exit delay circuit, latch circuit, alarm timing circuit and horn pulsing circuit. In addition, a three-terminal regulator provides a 5 V supply to most of the electronics, avoiding problems with false alarms.

THE SENSE CIRCUIT

The current in the earth strap is sensed by a pair of transistors connected in a common base configuration. These two transistors, Q1 and Q2, are encapsulated in an integrated circuit package and are on a single chip of silicon, ensuring that they have very closely matched characteristics. The device is known as an LM394. This device was used in much the same way in our Expanded Scale Vehicle Ammeter, ETI-329, published in the February '81 issue. The base-emitter voltages of each transistor will track within 50 microvolts of each other, a characteristic which is exploited here.

When no current is being drawn from the battery there will be no potential drop across the resistance of the battery earth strap (Ignoring the miniscule current drawn by this alarm). Thus, the emitters of each transistor in IC1 will be at the same potential. As the base-emitter voltage of each is virtually identical the collector currents will be identical. Thus initially, the collector-emitter voltage of each will be the same.

When current is drawn from the battery (when a courtesy lamp is operated, for example), a small voltage drop will appear across the battery earth strap. Thus, point A

(emitter of Q1) will be raised to a higher potential than point B (emitter of Q2). That is, point A will be more positive than point B. The voltage on the collector of Q1 will thus rise (a common base amplifier is a non-inverting amplifier).

The voltage difference between the collectors of Q1 and Q2 is monitored by a differential input comparator, IC2 — an LM311. When the voltage on its non-inverting input exceeds the voltage on its inverting input the comparator's output switches high. What happens next we'll get to shortly.

The voltage on the collector of each transistor in IC1 (Q1 and Q2) is initially set by a trimpot, which varies the current fed to each base. This compensates for any slight mismatch between Q1 and Q2 (the dc gain of this circuit is very high) and also acts as a 'sensitivity threshold' control by Introducing a preset offset which must be overcome by a certain level of current through the battery earth strap before the alarm will trigger.

ENTRY AND EXIT DELAY

The comparator IC2 has an open collector output requiring an external load resistor—this is R5. When the output of IC2 is low the timing capacitor, C1, is held discharged by IC2's output circuitry. When the alarm is tripped and the output of IC2 goes high C1 starts to charge through R5. After a time determined by the time constant of R5 and C1 the Schmitt gate IC3a toggles over and its output, pln 3, goes low.

LATCH

The Schmitt gates IC3c and IC3d form a latch circuit. On power up, the latch is automatically reset by the time constant of R6 and C2, placing a momentary low on pin 8. The output of IC3c is high and the output of IC3d is low, Q3 is turned off and LED1 is not lit.

When the output of IC3a goes low the latch (IC3d and c) toggles over. The output of IC3d goes high, turning on Q3 and lighting LED1. The output of IC3c goes low at the same time.

The latch remains in this state until it is reset when the power is turned off and then on again.

ALARM TIME PERIOD

LED1

Before the alarm is triggered the output of IC3c is high and the input of IC3b is held high by R9. As IC3b is wired as an inverter its output is low and Q4 is turned off. When the alarm is triggered the output of IC3c goes low, and since C3 is discharged, the input of IC3b is pulled low, its output goes high and Q4 is switched on, allowing the relay to operate.

The timing capacitor, C3, slowly charges through R9 and, after a period determined by the time constant of C3/R9, IC3b switches over, turning Q4 off again and stopping the horn.

HORN PULSING CIRCUIT

The relay RL1, and therefore the horn, is pulsed on and off about once per second during the horn timing period. IC5 is a 555 timer wired as a free-running oscillator. The frequency of oscillation is determined by the time constant of R12 and C5. As the 555 is capable of driving quite high currents it is connected directly to the relay, which is then switched by Q4. In other words, the 555 pulses the supply to the relay.

The output from the 555 is also used to pulse LED2 (mounted on the dash) as a warning to would-be car thieves and as an indication that the alarm is on.

REGULATOR

A three-terminal regulator, IC4, drops the battery voltage down to 5 V to supply the sense and timing circuits. This protects against false triggering from battery voltage variations and also helps to remove noise from the supply.

Using a Schmitt-triggered input quad NAND gate for IC3 provides further noise immunity and reliable timing due to the precise switching action of its inputs.

H12 VINPUT R12 100 GCS 100 GV (EARTH) R11 1 CODO SWITCHED OUTPUT ALARM ON ON DASM)

Design

A block diagram of the alarm is shown in Figure 1. The Sense and Trigger circuit detects when the voltage drop across the battery earth strap rises above a predetermined amount. When triggered, this then arms the entry/exit delay. If the alarm does not remain triggered after the delay period nothing further will happen. If it does remain triggered, the delay circuit will trip the Latch and start the Alarm Period Timer. The Alarm Trip Indicator will also light. When the Alarm Period Timer is activated the Relay Driver is also activated. The Relay Pulser will then turn the relay on and off at onesecond intervals, pulsing the horn on and off too.

The Relay Pulser circuit operates continuously and flashes a dashmounted light to indicate that the alarm unit is 'armed'.

After the Alarm Period Timer completes its period, the Relay Driver is turned off and the horn will cease pulsing on and off at one-second intervals. Car alarms are required by law to turn off within ten minutes of being triggered, but can automatically rearm.

If someone attempts to steal your car, trips the alarm and then abandons the attempt, the Alarm Trip Indicator will remain on, telling you that the alarm was tripped during your absence.

Construction

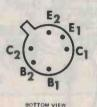
Our prototype was constructed on a printed circuit board, the artwork for which is reproduced elsewhere in this article. While this is not absolutely necessary — the project could be con-

THE LM394 FAMILY AND ALTERNATIVES-

There are a number of devices in this monolithic npn dual transistor 'family', each characterised by different tolerance specifications. The LM194 is the mit-spec version which has the tightest specifications and top price. It's also hard to get and its use is not really necessary in this application. The LM394 is available in 'H' and 'C' versions. The LM394H has tighter tolerance specifications than the LM394C and is more expensive. The cheaper LM394C is recommended for use in this project as it is the least expensive member of the family and generally obtainable in good quantities.

Philips manufacture an npn dual transistor family, designated BCY87, BCY88, BCY89, and any of these could be pressed into service in this project, although their Vbe tolerance specifications are somewhat wider than for the LM394 family. There should be sufficient adjustment available with RV1 to compensate for the wider tolerance in Vbe offset. The BCY89 is the least expensive, widest tolerance device. Note that the package pinout for the Philips devices is different — see the diagram following.

A further alternative would be to use two transistors from a transistor array IC. The CA3045/46, manufactured by RCA, is a general purpose transistor array IC containing three Isolated transistors and one differentially-connected transistor pair. Any two of the isolated transistors may be used. However, this device is encapsulated in a 14-pln DIL package which would have to be glued to the pc board in a suitable place, upside down, and connecting whres run from the appropriate holes in the pc board to the device pins. RV1 should be able to compensate for the wider tolerance in Vbe offset here too.



BCY87/88/89 FAMILY PINOUT

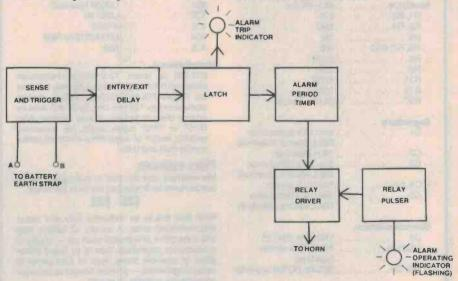
structed on matrix board — a pc board does reduce the possibility of wiring errors, which have to be sorted out when you first power up the project.

There is no particular order for assembling the components to the pc board but it is usually easier to solder the resistors and capacitors in place first. Take care with the orientation of the tantalum and electrolytic capacitors. Follow with the semiconductors. Again, watch orientation of these components. The relay should be mounted last of all.

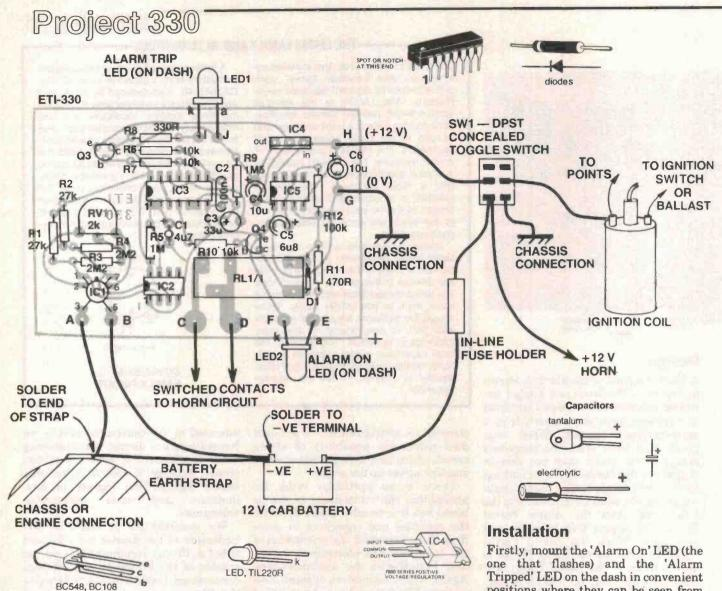
The completed pc board can be

mounted in any convenient case — we housed ours in a diecast box measuring 120 x 40 x 95 mm. A diecast box was chosen because it can be effectively sealed against the ingress of dirt, moisture and other undesirable substances.

We mounted the pc board on the underside of the diecast box's lid and fitted a 10-way terminal block on the outside of the lid for all the external connections. Leads from the pc board to the 10-way terminal block are passed through grommetted holes. These were later sealed with Silastic.



necessary — the project could be con- Figure 1. Block diagram of the ETI-330 car alarm showing the basic functional blocks of the circuit.



ů	ART	SL	IST	-E	II 3	30 -

Resistors	. all 1/2 W, 5%
R1, R2	. 27k
R3, R4	
R5	
R6, R7, R10	. 10k
R8	. 330R
R9	. 1M5
R11	
R12	. 100k
RV1	. 2k min, trimpot
Capacitors	
C1	. 4u7/16 V tantalum or
	RBLL electro. (See text)
C2	. 100n greencap
C3	. 33u/16 V tantalum or
4	RBLL electro. (See text)
C4, C6	. 10u/16 V electro.
C5	
	RBLL electro. (See text)
Semiconductors	
D1	. 1N914 or 1N4148
LED1, 2	. TIL220R or similar
	(see text).
Q3, Q4	

IC1								LM394 (see text)	
IC2		i						LM311N	
								4093B	
IC4								LM340T/5 or 7805	
IC5								555	

Miscellaneous

ETI-330 pc board; 12 V single changeover contact (10 A rating) pc mounting relay (such as the Fujitsu FRL611DO12 or similar); diecast aluminium box 120 mm long by 95 mm wide by 40 mm deep or similar; 10-way terminal strip; DPST or TPST toggle switch (for concealed switch); length of automotive electrical cable; sundry nuts and bolts.

Price estimate

We estimate that the cost of purchasing all the components for this project will be in the range:

\$25 - \$32

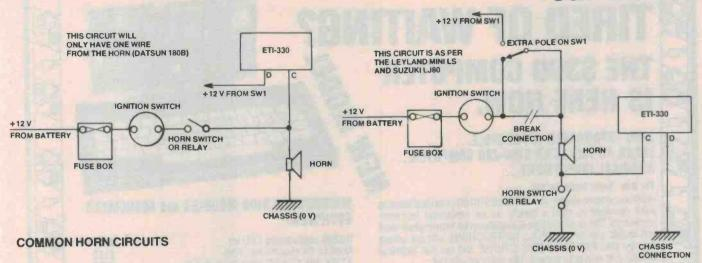
Note that this is an estimate only and not a recommended price. A variety of factors may affect the price of a project such as — quality of components purchased, type of pc board (fibreglass or phenolic base), type of front panel (if used) supplied etc — whether bought as separate components or made up as a kit.

Firstly, mount the 'Alarm On' LED (the one that flashes) and the 'Alarm Tripped' LED on the dash in convenient positions where they can be seen from outside the vehicle. You can obtain LEDs mounted in metal and plastic mounting which is secured by a nut or clip, and these are ideal for this application.

The alarm is switched on by a concealed switch which may be located under the dash or under the driver's seat. Alternatively, an externally mounted keyswitch may be used. If you install the latter, entry and exit delay may be reduced to about half a second by changing the value of C1 to 1u.

We used a two-pole switch, one pole to switch the supply to the alarm, the other to short out the points when the alarm is switched on. Thus, if somebody does gain entry to the car and ignores the alarm or disconnects the horn, they will not be able to start the car even if they jumper the ignition!

Connection to the earth strap is quite straightforward. Take a wire from terminal A and solder it to the end of the earth strap. Terminal B is taken and



soldered to the battery terminal connection. It's a good idea to keep these leads fairly short to reduce noise pickup. Ours were about one metre long.

The positive supply, via the alarm switch, should be taken through an inline fuse holder, directly from the battery positive terminal. The normal fuse holder in a car is usually under the dash and could easily be pulled out by a thief when the alarm goes off.

The output from the alarm is a pair of switched contacts, which operate the horn by bypassing the horn switch or, on some cars, the horn relay. We have shown two common horn circuits. The the first circuit the horn switch is bypassed by the relay contacts. The second circuit is a little more complex and requires an extra pole on the alarm

switch. If you want to short out the points as well you will need a three-pole double-throw switch. Make sure you break the connection from the ignition switch to the horn as shown, or when you switch the alarm on you will also switch on the ignition!

Try to make all wiring as neat as possible and try to blend it in with the car's wiring so it is not obvious to a thief what wire he has to pull out to stop the alarm.

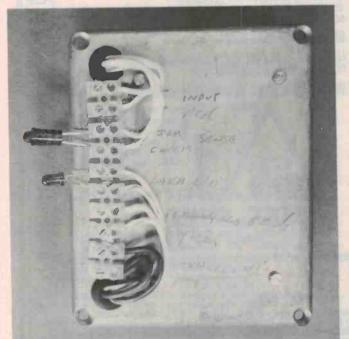
Setting up

When all the wiring is complete, all that remains is to set the sensitivity trimpot. Disable the entry and exit delay by removing C1, or alternatively connect a high impedance voltmeter across C1. With no current being drawn from the

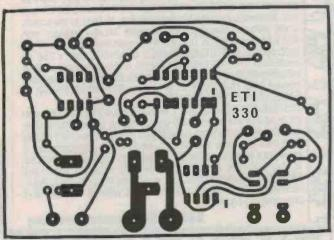
battery, adjust RV1 until the alarm just fails to trip or C1 fails to start to charge. Note the position on the trimpot. Turn on the interior light and the alarm should trip. If it does not, check your first adjustment; if it is correct, you probably have the leads to the earth strap and the battery negative terminal swapped.

Turn the trimpot until the alarm just won't trip or C1 doesn't charge when the interior light is turned on. Note this position. The correct position for RV1 is midway between these limits, for reliable operation.

Next check that the alarm doesn't trip on the car radio or the electric clock. Some mechanical clocks are rewound by a motor every few hours, or even days, and these are often a cause of false triggering. If false triggering occurs from the radio or the clock, reduce the sensitivity. In some extreme cases it may be necessary to use a higher wattage interior light, though I found operation to be extremely reliable with a five watt light, and there was sensitivity to spare!



Everything is mounted on the lid of the diecast box and terminations made via a 10-way terminal block mounted on the outside of the lid. Mark each lead, especially polarity where necessary.



RED OF WAITING?

THE \$399 COMPUTER IS HERE NOW.

\$399 EXPANDABLE, AFFORDABLE... LEARN AS YOU BUILD S100-Z80 COMPUTER. A LOGICAL INVESTMENT...

The New "Super Instructor 80"

Build your own computer! The INSTRUCTOR 80 is an ideal starting point designed to save a bundle for the newcomer to microprocessors. This proven design is available in kit form or assembled and tested and includes FULL INSTRUCTIONS and our unique step-by-step PROGRAMMING COURSE and our full technical backup and warranty service. We won't let you fail!

Best of all the INSTRUCTOR 80 is part of the MICROWORLD family of compatible modules all designed to conform to the S100 bus. This ensures you can expand your computer to virtually any configuration you may require! Watch out for cheap "throw-away" non-expandable imitations, the INSTRUCTOR 80 is based on the proven DGZ80 (ETI Nov. 1979) and has a large SOFTWARE base AVAILABLE NOW. You can add the required memory and run MICROWORLD 12K LEVEL II BASIC, EDITOR/ASSEMBLER, play games such as CHESS, SPACE INVADERS, TARGET and many more. More than that DGZ80 is also a useful microprocessor controller and you can experiment with ROBOTICS, SPEECH SYNTHESIS and MACHINE CONTROL. When expanded to include disk drives, your DGZ80 based computer will become a full business system capable of running world class software such as CP/M 2.2, WORDSTAR, and a host of powerful financial/inventory control packages.

The INSTRUCTOR 80 package includes the DGZ80 single board CPU, MW640 VDU, RCA keyboard complete with case, 4-slot motherboard, all necessary sockets and cables and, of course, full construction manuals and PROGRAMMING COURSE. Add a cassette interface such as the USCII and more memory such as the AT16K and you have what we consider to be the most cost effective and versatile 16K home computer available in Australia today. To operate your INSTRUCTOR 80 you need only connect a simple 8V power supply and connect to a video modulator or a video

monitor such as the NT50.

The INSTRUCTOR 80 sets new standards for price and performance in a kit computer. The central processor is the powerful Z80 microprocessor, backed by a wealth of software worldwide. Full S100 expandability is a big feature of the INSTRUCTROR 80. Because we use the S100 bus from the word "G0" there is no need to purchase any \$500 type expansion interface. Load and save programs using a reliable cassette interface such as the USCII and you can even connect a printer to the powerful PIO port. The VDU generates the full ASCII character set (UPPER and LOWER case with descenders!) and 64 characters/line 16 lines to the screen. Under software control you can generate "chunky graphics" with 128 x 64 bit resolution. Optional \$100 modules enable you to use such options as PROGRAMMABLE GRAPHICS (512 x 256 bit resolution), SPEECH SYNTHESISERS, additional memory to 64K isolutions. including RAM and EPROM boards. You can add disk drives and convert your INSTRUCTOR 80 into a WORDPROCESSOR or SMALL BUSINESS COMPUTER.

INSTRUCTOR 80 is TOTALLY UPWARD COMPATIBLE. You can go on adding modules to build your computer to suit virtually any application. You learn as you build your own INSTRUCTOR 80 and then once you have mastered the world of the microcomputer it becomes a sound basis for future expansion. The INSTRUCTOR 80 is your LOGICAL INVESTMENT that will introduce you to the FASCINATING and REWARDING world of the MICROPROCESSOR. INSTRUCTOR 80 in kit form complete with all manuals and

programming course:

\$399 or \$459 assembled and tested

MICROWORLD S100 MODULES and ASSOCIATED EQUIPMENT

DGZ80 single board CPU kit	\$199
MW640 64 char/16 line VDU	\$159
AT16K 16K STATIC RAM (ass/tested)	\$199
TCT16K Block locatable RAM kit	\$210
TCTPCG Programmable graphics gener	ator ¢140
SBC2650 2650 CPU on the S100 hus	(kit) \$209
SUVITUU Serial terminal (EA Oct. 80)	\$195
DG/50 I/O 2 serial, 24 parallel hits	\$175
MWWRP Wirewrap card	\$ 25
MW2516 EPROM card	\$ 99
MWEXT Extender card	\$ 30
MW1550 10 slot motherboard	\$ 49.50
MW S100 CF Card frame kit	\$ 40.50
MW S100 PS 8V @ 10A, 15-0-15 @ 2	2A \$ 75
MW S100 EC Desk top cabinet	\$ 65
MW S100 FP Front Panel	\$ 15
MW USCII Cassette interface	\$ 30
NT50 12" VIDEO MONITOR	\$139.50
COETWARE, INCOME	0103.00

SUFTWARE: (DGOS Format on cassette)

MICROWORLD LEVEL II BASIC with manual MICROWORLD Z80 EDITOR/ASSEMBER with	\$19.75
manual CAMES DAY #4 TABOET TREE	\$19.75
GAMES PAK #1 TARGET/TREK	\$14.75
GAMES PAK #2 MULTIPLE GAMES	\$14.75
MW-640 CHESS (two versions with/without PCG) MW-INVAD MICROSPACE INVADERS	\$14.75
the arcade game	\$14.75
MW-UTILITY Useful test and display programs	\$14.74

SOFTWARE: (EPROMS)

MICROWORLD LEVEL II 12K BASIC with manual \$65 DGOS Monitor program for DGZ80 \$40

WRITE FOR FREE COMPUTER CATALOG



All items expected to be available and prices correct at time of going to press. Please phone confirmation price and availability.

OFFICE/SHOWROOM 1a Pattison Avenue, Waitera 2077.

bankcard Seturdey, Ph. 487 2711 ND NOW AT GOSFORD

MAIL ORDERS TO-PO Box 311, Hornsby 2077. Please add \$2.00 per

order towards cost of post and packaging. 1 Debenham Road, West Gosford (behind the Pizza Hut) 043 24 2711

including P&P **Printed Circuit Drafting Technical** Manual & Catalog 107 THE WORLD'S LARGEST SELECTION OF PRINTED CIRCUIT DESIGN PRODUCTS

200 Pages

Packed With Work-Saving PC Design Products, Tips & Techniques

- NEW EXPANDED & SEPARATE TECHNICAL MANUAL, including "how to use" overlay drafting when creating PC artwork masters
- OVER 20,000 PC DRAFTING SYMBOLS & TAPES
 ... the world's largest selection
- NEW PRECISION MEASURING LINEAR GLASS OPTO-SCALE™ helps eliminate rejected PC artworks
- NEW ACCUFILM® DIAZO SENSITIZED DRAFTING FILMS for precise, economical production of "second originals"
- NEW MULTI-TRACE STIKON BUS PATTERNS

 combines computer plotted accuracy with the ease & economy of manual tape-ups!
- NEW OVERLAY DRAFTING SYSTEM . . . a fast, error-free method using pin registration to produce precision PC artworks without CAD costs and time delays.
- NEW DUAL IN-LINE FEED-THRU CONDUCTOR PATTERNS... use to create your own Multi-Color StikOns with drop-out conductor traces
- NEW SOLDER MASK DUAL IN-LINE PATTERNS

 designed to help insure reliable solder connections
- NEW DUAL IN-LINE PATTERNS . . . more popular DIPS in the configurations you use most
- NEW ELECTRONIC DESIGN TEMPLATES . . . specially designed with the latest symbols and shapes to streamline electronic circuit drafting
- NEW CONTINUOUS CONNECTOR PATTERNS
 ... full 18" length and exacting tolerances increase speed and insure accuracy
- NEW MULTI-PURPOSE PRESPACED PADS . . . convenient 8" length for fast row-by-row taping of axial leads
- NEW "TO" PATTERNS . . . "TO-3" & "TO-60" TYPE PATTERNS give you multi-pad convenience when applying whole sections of "TO"'s
- NEW INDIVIDUAL PUPPETS PC DESIGN LAYOUT SYSTEM PATTERNS and sizes . . . more popular PUPPETS to help you reduce PC layout time up to 75%


Trade and professional users please request on business letterhead.

STEWART ELECTRONIC COMPONENTS PTY., LTD.

44 Stafford Street
Huntingdale, 3166
AUSTRALIA
Tel: 543-3733 • Telex: AA36908

CIRCUIT COMPONENTS (A/Asia) PTY., LTD.

Post Office Box 70 383 Forrest Road Bexley, N.S.W. 2207 AUSTRALIA Tel: 59-6550 59-3720 • Telex: CIRCOM AA27197



WIN A TELETEXT ADAPTOR!

You can access an 'electronic newspaper' on your own TV set with a Teletext adaptor. Teletext information is digitally encoded and transmitted on TV stations' 'spare' lines between each picture frame. The sort of information currently transmitted via Teletext includes: weather information, the latest news, traffic details, TAB results, share prices, currency rates, food prices, theatre and travel information, plus games, jokes and puzzles.

HERE'S YOUR CHANCE TO WIN a Teletext adaptor which will enable you to enjoy all the advantages of being able to access the huge variety of information and data available on the Teletext 'electronic newspaper'.

Radofin Electronics (Aust.) has generously offered one of their Adam 180 Teletext Adaptors as a prize for this contest, which is jointly sponsored by ETI and Radofin Electronics.

The Adam 180 Teletext Adaptor by Radofin Electronics normally retails for \$575 — here's your chance to obtain one free!

FEATURES OF THE RADOFIN 'ADAM 180'

- Simple attachment into antenna lead of TV set
- Handheld remote control unit
- Can be used with any colour or B&W TV set
- AFC incorporated to lock in signal
- VHF and UHF inputs included
- Clock that permits you to turn on Teletext at preset time
- 12 months' warranty



DISPLAY CAPABILITIES

- Teletext or normal TV at touch of a button
- Teletext superimposed over normal TV reception
- Double height button (aids people with poor vision)
- Reveal button shows answers to questions, quizzes
- Subtitle capability
- Newsflash capability

RULES

This contest is open to all persons normally resident in Australia with the exception of members of the staff of Radofin Electronics (Aust.), Modern Magazines (Holdings) Ltd, K.G. Murray Ltd, Australian Consolldated Press, Offset Alpine Pty Ltd and/or associated companies.

Entries should be addressed to ETI/RADOFIN Teletext Adaptor Contest, Electronics Today International, 15 Boundary St, Rushcutters Bay NSW 2011

Closing date for the contest is 31 August 1981. Entries received within seven days of that date will be accepted if postmarked prior to and including 31 August 1981.

The contest will be judged by the Editor and Managing Editor of ETI whose decision will be final. No correspondence can be entered into regarding their decision.

In the event of one or more tied results occurring in the multl-choice questions amongst entrants, the finalists' entries will be judged on the written answer to the last question.

The winner will be advised by telegram the same day the result is declared. The name of the winner, together with the winning answers, will be published in the next possible issue of ETI.

Contestants must enter their names and addresses where indicated on each entry form. Photostats or clearly written copies will be accepted, but if sending copies you must cut out and include with each entry the month and page number from the bottom of the right hand page of the contest. In other words you can send in multiple entries but you will need extra copies of the magazine so that you send an original page number with each entry.

This contest is invalid in States where local laws prohibit entries. Entrants must sign the declaration accompanying this contest that they have read the above rules and agree to abide by their conditions.

NOTE: Please read contest rules carefully, especially if sending in multiple entries.

You may enter as many times as you wish but you must use a separate
entry form for each entry and include the month and page number cut
from the bottom right hand page of the contest. You must put your name
and address where indicated on each entry form.

ENTRY FORM

Here are five questions, each having multiple-choice answers, to sort out the 'goers' from the 'noers', followed by a question requiring a short essay answer. All questions must be answered. Put a cross (x) in the appropriate box for questions 1 to 5.

If you can't find out the right answers to the first five questions then just have a guess — you may well be right!

1. Are Teletext signals synchronised with the TV line

right:
1. Are Teletext signals synchronised with the TV line frequency? yes no
2. Can the Teletext display be superimposed over the normal TV picture when using the Radofin adaptor? yes no
3. The release of the Radofin Adam 180 Teletext Adaptor was announced in which issue of ETI this year? March April May June
4. When did Teletext officially go into service in Australia? 11 November 1979 18 January 1980 4 February 1980 27 July 1980
5. About when did TV stations first start test transmissions of Teletext signals? November 1975

June 1979

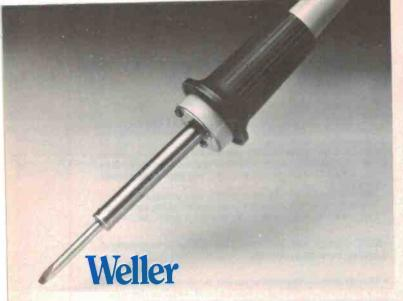
February 1980

appeals to you and why.

NAME:
ADDRESS:
POSTCODE
I have read the Contest Rules and agree to abide by their conditions.
SIGNED:
DATE:
Contest closes: 31 August 1981, Any entries reaching us after that date must be postmarked no later than 31

Send your entries to: ETI/RADOFIN Teletext Adaptor

Contest, 15 Boundary St, Rushcutters Bay NSW 2011.





The Tools. from Cooper The Toolmaker.

Weller industrial SPI non-temperature controlled line voltage soldering irons, with iron plated copper tips, stainless steel barrels. Impact and heat resistant handles are lightweight.

Available as SPI25D 25 watt or SPI40D 40 watt irons. The Weller WTCPN soldering station is temperature controlled and combines high volume capability with precision performance. The low voltage TC201 soldering pencil employs the exclusive "closed" loop method to control maximum temperature and protect

Official Supplier of Measuring Tapes to the XII Commonwealth Games in Australia 1982.

sensitive components.



The Cooper Tool Group Limited PO Box 366 Nurigong Street Albury NSW 2640, Australia

Take it easy



If you like electronics but you sometimes find you're a bit out of your depth in ETI, we've got good news for you. There's a new electronics magazine called **Hobby Electronics** that makes things a lot easier.

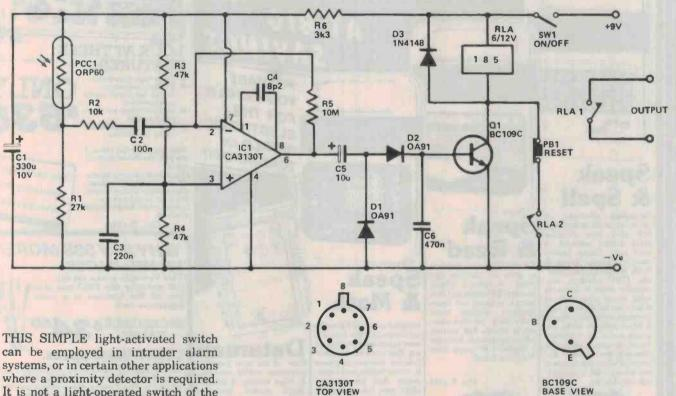
Hobby Electronics is specially designed for easy reading. That doesn't mean we use extra big print and treat you like an Imbecile—it just means that we explain everything you might not already know.

Every month Hobby Electronics has complete, detailed instructions for building several projects, as well as fascinating features on all aspects of electronics. And because it's published by the same people as ETI, you can be sure that everything has been done properly — all the projects have been tried and tested, all the features double and triple-checked for accuracy and authenticity.

On sale now at all newsagents only 95¢

Hobby Electronics AN ETI PUBLICATION

'Photocell' switch is activated by change in light level



THIS SIMPLE light-activated switch can be employed in intruder alarm systems, or in certain other applications where a proximity detector is required. It is not a light-operated switch of the type which responds to some particular ambient light level, but instead it responds to rapid changes in light level. It will, for example, trigger if a torch is shone on or near the photocell, or if someone passing in front of the unit casts a shadow onto the photocell. The unit is unaffected by natural, slow changes in light level.

changes in light level.

The photocell used in the unit is a cadmium sulphide photo-resistor (PCC1) and together with R1 this forms

a potential divider connected between the supply lines. The voltage at the junction of R1 and PCC1 depends upon the resistance of PCC1, which in turn depends on the light level to which this

component is subjected.

IC1 is an operational amplifier which is used here in the inverting mode. R2 and R5 form a negative feedback network which sets the voltage gain of the circuit; a high degree of gain is required in order to give the unit good sensitivity. The gain of the amplifier is approximately equal to R5 divided by R2, or about 1000 times (60 dB).

The output from PCC1 and R1 is coupled to the input of the amplifier, but C2 provides blocking here so that the output from these components is of no consequence. However, rapid changes in the output voltage from the photocell circuit will be passed to the input of the amplifier, and will appear greatly boosted at the output.

The output from IC1 is coupled by C5 to a voltage-doubler rectifier circuit consisting of D1, D2, and C6. When the unit is activated, the positive bias produced across C6 is sufficient to bias Q1 into conduction, so that it energises the relay coil which forms its collector load.

RLA2 then closes and maintains the supply to the relay coil, so that once triggered, the circuit latches in the on state. The alarm or other controlled equipment is operated by RLA1.

SW2 can be used to break the supply to the relay, and thus reset the circuit. SW1 is merely the on/off switch. C4 is the compensation capacitor for IC1 and D3 is the normal protective diode. Maximum supply current is about 50 mA with the relay operated.

When constructing the unit, make sure that the input components of IC1 (PCC1, R1, R2 and C2) are kept physically separate from the output components (C5, D1, D2 etc) to avoid instability problems. If the unit is too sensitive for your application, reduce the value of R5 to decrease the sensitivity.



Speak

Incredible advances microcomputer technology can give your children skills almost unheard of until now. Texas Instru-ment's amazing 'Speak & Spell' makes spelling lessons FUN: children will actually want to learn to spell words other kids at school can hardly even say! No tapes; no records: Speak & Spell actually forms the words within its computer 'brain': to praise when the answers are correct, encourage when the answers are wrong, and to encourage another try.



Dick's Price

Speak

VWBVZ BOSC

Do you want your children to grow up illiterate like many of today's school leavers? Of course not! This unique learning aid helps beginner readers build basic skills - so often miss-ing in today's fast moving education system. Includes a colourful 64 page book 'You Can Read'!

Cat. Y-1313



Dick's \$ Price

Plug-in Modules

Expand the capabilities of your Speak & Spell. Plug-in modules give more words, higher skill levels.

Cat. Nos. Y-130 Y-1302, Y-1305

\$9

ing. That same warm, friend-

ly voice · encouraging them to attain higher and higher

levels. And because the

child sets his own pace, learning is so much faster!

Your children will really need

maths skills in the years to come: why not start them off

on the right track now?

ELECTRONIC WORLD OF TOMORROW!



Imagine over 100,000 maths problems that the kids will want to just keep on attempt-

Dataman One of the most popular electronic maths trainers huge variety of games which which makes learning maths real fun from ages learning Battery operated, up. with battery saver feature: leave it turned on! Includes special 24 page illustrated manual Cat.

-1320 \$550 2800

\$2250 \$ Dick's

Cat. Y-1310 8900

The TI Programmable 59 calculator has up to 960 program steps or up to 100 memories. Magnetic card read/write capability lets you record your own custom

NOW SONLY

LOOKATTHIS PRICE FOR

HITACHI

DUAL TRACE



LOOK AT THESE FEATURES:

- Extra high sensitivity.
 TV Sync-separator
 circuit for rapid video
- enreut for rapid video measurement.
 Trace rotation via front panelcontrol.
 Built-in delay line for fast rising waveforms.

These are only just some of the features-there are much more.

Great for the service bench, the laboratory, the college, university or school-or even the serious hobbvist or amateur who simply wants the best.

Cat. 0-1242

TAX FREE PRICE AVAILABLE ON APPLICATION.

10

60

WHY PAYSSS MORE! 100 MHz PROBE

This Versatile probe set will suit virtually any CRO and give you all the features of a more expensive unit.

INCREDIBLE & VALUE

Check these specs.

600V Pk (or 600V DC) • 6 piece inc various tips and plastic wallet • 1M or 10M input impedance (switchable) • Switchable xl & x10 settings • suits virtually any CRO • Ideal for Dick Smith budget laboratory CRO tool

Cat. Q-1245



The best computer chess set you're ever likely to find! Does everything play against it, or set up various games. Includes unique chess board a men which tell you what to do. It will even play against itself if you want it to! A must for all serious chess players. Includes power supply. Cat Y-1256

> **BE QUICK!** LIMITED STOCK!



Cat. Q-3710

CHEAP



4116 RAMICs

What a bargain price for fast 4116 dynamic RAMs! Youwon't bleat our price - compare with you-know-who

Cat. Z-9310

ONLY \$7795



SUPER JAGUAR 18 Ch SSB

ONLY

If you want the By you want the performance of a large SSB unit, but lack the space, the Super Jaguar is the one for you. Gives you full power and all the punch to get those distant

Cat. D-1710

SUPER LYNX 18 Ch AM

as the Super Jaguar, but without SSB. If your mode of operation is AM, why pay \$\$\$ more for SSB.

Cat. D-1705

NOW YOU CAN AFFORD

YOUR OWN

DIGITAL MULTI-METER

This superb 20 range digital multimeter offers exceptional performance, together with a highly legible liquid crystal display. Has also overload protection so you won't 'cook' it if you make a few errors!

ONLY \$7500

VALUE PACKED PACK!

95¢

maddening it is You can never find a pot nut or washer when

Cat. Q-1450

you want one!
Dick's solved your
problems with this
new pot nut/washer
pack. Buy one for
the junk box: and
he reade! 345 be ready!

INCREDIBLY LOW PRICE

SAVE 50¢

5 200 Cat. Z-4830

WATCH THIS SPOT

d you miss out on our BELOW COST SPECIAL?

LAST MONTH: KAMBROOK TIMER

for only \$12²⁸ norm \$19⁹⁵ SAVING YOU 5767

NEXT MONTH:

SAVE UP \$40

SPEAKERS 10 inch

ONLY Cat. A-2362

12 inch ONLY

Cat. A-2364

Amazing value for such incredibly popular speakers. Your choice of 250 or 300mm sizes (that's 10 & 12 inch for the old school!) completely built-up and ready to go. Simply superb!



Get your share of 'free power'l Great for the experimenters or the hobbyist. These cells have a high output for their size.

SAVE HEAPS ON 1612° 400mW ZENERS

ONLY

We're cleaning our stocks of 400mW Zener diodes: of source divides; some stores redready getting low, so get in for your chop now! Buy some for the junk box and SAVE!

SPECIAL SEMI'S

FET input op-amps. TLO 71 Single 7.6071 50 95

TLO 74 Quad Z-6072 \$2.75 Special Hi-quad, low noise op-amp XR/NE5534 Z-6090 \$4.25

Transconductance op-amp. CA 3080 Z-6075 \$2.45

Function generator. XR 2206 Z-6820 \$5.95

Rectangular LEDS

RED (Z-4040), GREEN (Z-4042). YELLOW (Z-4044), ALL 40¢ EACH.

STAND

What better way to show off your system. Finished in simulated

ONLY

MAIOR DICK SMITH RE-SELLERS

These re-sellers stock a large range of our products. However, we cannot guarantee they will have all items in stock, or at the prices we advertise.

ATHERTON, QLO: Tableland Radio Service 2 Jack Street Phone 912 017 BENDIGO, Vic: Sumner Electronics 95 Mitchell Street, Phone 431 977

BLACKHEATH, NSW: Goodwin Electronics BROKEN HILL, NSW: Crystal TV Rentals 66 Crystal Street Phone 6897

CAIRNS, QLD: Thompson Instrument Services 79-81 McLead Street, Phone 512 404 COFFS HARBOUR, MSW: Coffs Harbour Electronics 3 Coffs Harbour Plana, Perh Ave. Phone 525 684

3 Coffs Markour Plata, Pork Ave, Phone 525 684
DARWIM, NT: Kent Electronics
42 Street Nightway, Phone 816 749
OUBBO, NSW: Selekts Sound,
31 Telbrager Street 826 978
EAST MATILAND, NSW: East Meiltand Electronics.
Cer Laws 6 Nigh Street, 337 327

FAIRY MEADOW, NSW: Trilogy Wholesale Elect.

GERALDTON, WA: K8 Electronics & Marine 361 Main Terrace Phone 212 176 GOSFORD, NSW: Tomorrow's Electronics & Hi Fi

HOBART, TAS: Aero Electronics KINGSTON, TAS: Kingston Electronics & Records
Channel Caurt Phone 295 E02 LAUNCESTON, TAS: Advanced Electronics So The Quedrant, Phone 317 075 Se The Quedrant, Phone 317 075 LISMORE, NSW: Ombro Electric Magellan St & Brusner Hwy, Phone 214 137 MACKAY, QLD: Stevens Electronics 42 Victorie Street, Phone 511 723 MARYBOROUGH, QLD: Keller Electronics 218 Adelaide Street, Phone 214 559 MORUYA, NSW: Coastal Electronics

43 Yalea Street, Phone 742 545
MT GAMBIER, S& HUTCHSSON'S Communications
5 Eicabath Street Phone 256 404
MUSWELLBROOK, MSW. Stillcon Chip Electronics
Suits 3, 98 Bridgs Street Phone 43 1095
Nambour Electronic Shop
Shap 4, Lawaen Hause, Ann St. Phone 411 804

NEWCASTLE, NSW: Eightron 2000

ORANGE, NSW: M&W Electronics ROCKHAMPTON, QLD: Purely Electronics 15 East Street. Phone 21 058 SOUTHPORT, QLD: Amateur's Paradise 121 Nerang Street. Phone 322 644 TAMWORTH, NSW: Sound Components 78 Besthane Street. Phone 661 363 TOOWOOMBA, QLD: Hunts Electronics 18 Neil Street Phone 326 944 TOWNSVILLE Qid: Tropical TV 45 Fulham Rd Vincent Village Phone 791 421

TRARALOM, VIC.; Power N'Sound 147 Argris Street. Phone 743 631 WAGGA, NSW: Wagga Wholesale Electronics 82 Fersyth Street.

WINDSOR. NSW: Nawkesbury Electronic Centre 111 George Street Phone 773 411 WOODONGA, VIC: A & M Electronics 744 Migh Street. Phone 244 588


WHYALLA NDRRIE, SA: Mellor Enterprises Shop 2. Faraythe Street, Phone 454 764

Dear Customers.

Quite often, the products we advertise are so popular they run out within a few days. Or unforseen circumstances might hold up goods so that advertised lines are not in the stores by the time the advert appears. Please don't blame the store manager of staff: they cannot solve a dock strike on the other side of the world, or even locate a shipment that has gone astray.

What we are trying to say is that, if you are about to drive across town to pick up a perticular line at a Dick Smith store, why not give the store a ring first (addresses and phone numbers opposite)...just in case! Thanks.

Dick Smith and Staff



- BLAKEHURST: 613 Princes Hwy. 546 7744. BROADWAY: 818 George Street. 211 3777 BROOKVALE: 531 Pittwater Rd. 93 0441.
- CHULLORA: 147 Hume Hwy. 642 8922. GORE HILL: 162 Pacific Hwy. 439 5311
- PARRAMATTA: 30 Grose Street. 683 1133. SYDNEY: 125 York Street. 290 3377
- WOLLONGONG: 263 Kiera Street. 28 3800. TIGHES HILL: (Newcastle) 173 Maitland Rd

DICK SMITH MAIL ORDER CENTRE:

SERVICE CENTRE: LANE COVE & WATERLOO RDS, NORTH RYDE NSW 2113. PHONE (02) 888 3200, 9AM TO 5PM, MONDAY TO FRIDAY ONLY.

ACT • FYSHWICK: 96 Gladstone Street, 80 4944. QLD .

- BURANDA: 166 Logan Rd. 391 6233.
- CHERMSIDE: 842 Gympie Rd. 59 6255 ADELAIDE: 60 Wright Street. 212 1962
- MELBOURNE: 399 Lonsdale Street. 67 9834. RICHMOND: 656 Bridge Rd. 428 1614.

SPRINGVALE: Dandenong & S'vale Rds. 547 0522. PERTH: 414 William Street. 328 6944.

CANNINGTON: Wharf St & Albany Hwy. 451 8666 PRICES CORRECT FOR MONTH OF PUBLICATION OR WHILE STOCKS LAST. PO Box 321, North Ryde, N.S.W. 2113. Ph: (02) 888 3200.

SHOP HOURS: SAM - 5.30PM Mon - Fri, SAM - NOON Sat. (Brisbane Yehr earlier) one stores open for late night shopping, please phone store before making special trip is

BUYING BY MAIL?

ORDER VALUE: P&P 55 (min) to \$9 99 \$10 00 to \$24 99 \$25 00 to \$49 99 \$50 00 to \$99 99 \$100 or more \$1 00 \$2 00 \$3 00 \$4 00 \$5 50

below what it costs us! Large end bulky items are normally sent by Comet unless you specify differently (ag by rail of air you pay freight on delivery)

We're viewing the 80's on a greater scope.

BWD have combined the expertise of highly qualified personnel with a dynamic management team to forge ahead stronger than ever before. The strength of our future is reflected in the ever increasing demand for our high quality Instruments. A policy of continuous development assures a constant output of original and innovative designs for both general and specialised needs.

BWD manufacture first class instruments, widely accepted for their simple, functional designs that can out-perform far more complex competitive products.

In the fields of research, design, education and servicing, BWD provide a wide range of instruments from pure electronics to power line systems . . . and this range will be rapidly expanded throughout the 80's.

- BWD 880 POWERSCOPE, 4 Independent differential channels for measurement of phase, voltage and current, across non-isolated power line equipment.
- BWD 845. Variable persistence storage dual trace, delayed swee oscilloscope. 30MHz bandwidth, 1mV/div sensitivity with #1cm/µ5e writing speed, auto erase and store. Mains or battery operation.
- BWD 820 Versatile portable oscilloscope Dual trace or differential 25MHz bandwidth, 2mV/div sensitivity DC coupled X-Y-Z operation.
- BWD 6038 MiNI-LAB. A portable laboratory instrument combining 5 power supplies, 2 amplifiers, a wide range function generator and sweep ramp in a single unit
- A range of power supplies with fully adjustable outputs up to 72 Volts 5 Amps and 18 Volts 12 Amps.
- BWD 804 single beam, with isolated ground, 10MHz oscilloscope, Internal or External trigger with auto or level select. BWD 540 portable dual trace 100MHz oscilloscope, 5mV/div sensitivity with delayed trigger or sweep. Mains or battery operation.



Miles Street, Mulgrave, Victoria, 3170. Phone (03) 561 2888

DISTRIBUTORS

DISTRIBUTONS:
Victoria Melbourne Ph. 1dd.
New South Wales Amalgamated Wireless (4/sio) Ltd.
New South Wales George Brown & Co. Py Ltd.
Sydney
Fh. 549 5855
South Australia
Profrontics Ph. Ltd.
Adelaide Ph. 242 3411

Queensiand LE Boughen & Co.
Bristone Ph.: 36 1277
Western Australia Warburton Frankl.
Petih Ph.: 277 7000
D&1 Agences, Hobart Ph.: 23 2842
New Zealand Warthur Fisher Limited.
Auckland Ph.: 59 2629

3





Made in Australia to Australian standards for 240V, 50Hz mains with secondaries from 1.5V to 115V.


CONVENTIONAL

Rated from 2.5 to 350VA



MICROPROCESSOR

Specially produced with 8V main secondaries and 12-15V dual auxiliary secondaries. Outputs from 200mA to 10A. Also Computer Line Conditioners.



Includes step down transformers for 115V equipment, soldering irons, mains isolation etc.



20, 40 & 60VA ratings with dual secondaries for various output voltage and current combinations. Also multitap 20VA version. Compact design.

POWER POINT ADAPTORS

Available in AC and DC versions with outputs to 6VA AC or 4VA raw DC or 3VA filtered.



P.C.B. MOUNTED

Pins located at standard 0.1" PCB grid: Ratings from 2.5 to 15VA with dual secondaries.





POWER SUPPLIES

Fixed regulated 13.8V DC supplies, variable 0-35V DC with current limiting. Battery Chargers up to 20A.



Send for data sheets and rating selection guide.

FERGUSON TRANSFORMERS PTY LTD 331 High Street, Chatswood 2067 Tel: (02) 407 0261



HELLO-BONJOUR

A manufacturer's mistake means we can sacrifice these incredible CRAIG language translators at a staggering

OVER 70% BELOW

90 DAY WARRANTY

THE CRAIG M100

This unit sold in Australia for \$250 and over 200,000 were sold world wide at similar prices. The manufacturer

made too

many

and MA

have scooped a limited

quantity at WAY BELOW the

manufacturer's cost!

How would YOU like to be able to convey your thoughts, needs and questions in

another language? Well now you can! The CRAIG M100 enables you to type in a

message and at the touch of a button translate that message into another language.

It even has whole phrases that can be called up at the touch of a button and

partial phrases to which you can add your

own ending. A truly remarkable unit that

can calculate (e.g. currency conversions)

and it has inbuilt metric conversions, a

great boon! The Craig M100, a true handheld language computer with RAM, ROM

and CPUI Ideal for businessmen on over-

seas trips, students studying languages

WAY BELOW COST

SAVE \$180 Normally over \$250!

Cat. Y-1340

Includes English Cartridge

YOU REAP THE BENEFIT

It is recommended that you use 4 Duracells (Cat. S-3280) at \$2.78 or 4 NiCads (Cat. S-3300) at \$2.05 each. If using the NiCads they can be recharged in the Craig M100 by using the M-9525 battery eliminator which also serves to power the unit from the AC. The M-9525 is great value at \$6.90.

LANGUAGE CARTRIDGES

SPELLS THE WORDS

AS THEY ARE

PRONOUNCED

Cat. Y-1347

French (Y-1341): Japanese (Y-1342): German (Y-1343): Italian (Y-1344): Bar & Wine Guide (Y-1345) and Calorie

Counter (Y-1346).

Normally \$35 ea. ALL AT \$12 ea.

7 DAY SATISFACTION GUARANTEE TRY ONE AND SEE!

If you are not totally satisfied return the unit in the same condition as received and your money will be refunded.

DICK SMITH ELECTRONICS



See our other advertisements in this publication for a full list of store addresses, phone numbers and post details.

KITS FOR EVERY AGE

	MIO I OIL EVEILI AG	
KIT 1	One Transistor Radio	\$ 5.95
KIT 2	Two Transistor Radio	\$14.50
KIT 3	10-1 Electronic Projects	\$24.50
KIT 5	Intercom KIt	
KIT 6	Stereo Preamplifier	\$34.50
KIT 10	3 Watt Audio Amplifier	\$ 7.50
KIT 15	Magnetic Preamplifier	5 7.95
KIT 17	4.5 Watt Stereo	
KIT 25	Continuity Tester Amplifier	\$ 5.50
KIT 28	Electric Train Horn	
KIT 33	Snooze Alarm Clock	\$20.00
KIT 41	Calculator	
KIT 43	Burglar Alarm	
KIT 47	Power Supply for Kits 48, 49, 51-52	
KIT 48	30 Watt Power Module	\$27,95
KIT 49	50 Watt Power Module	\$38.95
KIT 51	10 Watt Power Module	
KIT 52	20 Watt Power Module	
KIT 60	Cassette Deck Mechanism	
KIT 66	LCD Credit Card Calculator	
KIT 68	Gents 5 Function LCD Clock	
KIT 69	Ladies 5 Function LCD Clock	
KIT 81	Electronic Decision Maker	
KIT 82	Electronic Siren	
KIT 83	Electronic Organ	\$ 9.50
KIT 85	Electronic Police Car Siren	
KIT 89	Electronic Light Flasher	
KIT 90	Electronic Dampness & Water Level DEtector	
KIT 92	Solar Power Kit	
KIT 105		
KIT 106	Temperature Alarm	\$ 8,95

SOUND SUPREME STEREO POWER BOARDS

ELECTROKIT A50***

Output 47W + 47W RMS. 8 ohm.

Frequency response: Flat within 1dB 20Hz-20kHz.

Input for rated output 450mV.

Supply voltage dual ± 48V DC.

Our price only \$38.50

ELECTROKIT A70***

Output 68W + 68W RMS, MOSFET, 8 ohm.

Frequency response: Flat within 1dB 20Hz-20kHz. input for rated output

700mV.

Supply voltage dual ± 50V DC.

Our price only \$84.00

PLUGS/ SOCKETS

P38	2.5mm DC Adaptor Plug40	
S38	2.5mm DC Adaptor Socket40	
S38B	2.5mm DC Adaptor Socket Flush	
	Mount35	
P44	Standard Metal Phone Plug	
	Mono\$1.38	
P45	Standard Insulated Phone Plug -	
	Mono55	
P46	Standard Metal Phone Plug -	
1	Angled	
\$47	Standard Rean Phone Socket —	
	Mono66	
S48	Standard Metal Phone Socket —	
0.00	Mono70	
\$50	Standard Insulated Phone Cord	
\$50A	Socket — Mono50 Standard Metal Phone Cord Socket	
SOUM		
P51	— Mono	
F31		
P52	Stereo	
136	Stereo	
S53A	Standard Metal Phone Socket -	
0007	Stereo90	
S53B	Standard Metal Phone Socket -	
	Stereo (Enclosed)	
S54	Standard Insulated Phone Cord	
	Socket - Stereo	
S54A	Standard Metal Phone Cord Sockel	
	- Stereo\$1.88	
\$55	Standard Rean Phone Socket . \$ 1.25	
P57	3.5mm Plug to 6.3mm Stereo	
	Socket	
P58	6.3mm Plug to 3.5mm Socket .\$1,12	
P59	6,3mm Stereo Plug to 3,5mm	
	Socket\$1.20	
0.0		

P59A	3.5mm Plug to 6.3mm Mono	
	Socket\$1	2
P59B	RCA Plug to 6.3mm Mono	
	Socket \$1	2
P59C	Socket	2
P60	Mini Phone Plug 3.5mm	3
S60	Mini Phone Socket 3.5mm	3
S60A	Mini Phone Cord Socket 3.5mm	4
560B	Mini Phone Socket 3,5mm	
	(Enclosed)	.3
P61	Submin. Phone Plug 2.5mm	
S61	Submin, Phone Socket 2.5mm	3
P62	Quality Mini Phone Plug 3.5mm	A
P66	Metal Auto Aerial Plug	2
S66	Metal Auto Aerial Socket	3 0
P68	Quality Metal Auto Aerial Plug	
P71	2 Pin Din Speaker Plug	
S71	2 Pin Din Speaker Socket	5
S7 tB	2 Pin Din Speaker Socket Cord	5
P72	6v Battery Plug	
P73	9v Battery Plug	3
P75	Metal Coax Plug	8
P75A	Plastic Coax Plug	
P75L	Angled Coax Plug	0
S75	Metal Coax Socket Chassis	4
S75B	Plastic Coax Socket Cord	9
S75C	Flush Plate Coax Socket\$2.	5
P82	Pin Plugs Red, Black	3
S82	Pin Sockets Red, Black	3
P85	Car Cigarette Lighter Plug	
Pt	4mm Banana Plugs Red, Black	3
SI	4mm Banana Sockets Red.	
	Black.	A
PIA	4mm Banana Plugs Red, Black,	-4
	Green, Yellow — German	3
	Groom, renow — German	

SIA	4mm Banana Sockets Red, Black, Green, Yellow — German4	R.C
P18	4mm Banana Stackable Plugs Red Black	
P2	2 Pin Polarised Plug	
S2	2 Pin Polarised Socket	5
P4	4 Pin Cinch Plug	24
S4	4 Pin Cinch Socket	2
P7	3 Pin Moulded Plug	60
87	3 Pin Moulded Socket	46
P8	4 Pin Moulded Plug	1(
S8 P12	4 Pin Moulded Socket	
S 12	2 Pin Flat Cord Plug	16
P 13	2 Pin Chassis Plug Polarised	11
S13	2 Pin Chassis Socket Polarised	ii.
P14	3 Pin Din Plug	ú
S14	3 Din Din Socket	
P15	5 Pin Din Plug 180°	į
S15	5 Pin Din Socket 180°4	14
S16 P19A	5 Pin Din Socket 180° Cord8	Į,
S19	5 Pin Din Plug 270°	
P21	5 Pin Din Socket 270°	K
S21	7 Pin Din Socket 270° 5	1
P22	Small Metal Phono Plug - RCA . 2	ď
S22	Water Phono Socket - RCA3	35
S22A	Metal Phono Socket - RCA3	15
S24	Water Twin Phone Socket — RCA	
S24A	Wafer Four Phone Socket — RCA \$1.1	
P25	Quality Metal Phone Plug -	
P25A	Quality Gold Contact Phono Plug	i
PEJA	RCA	3,2
S25A	Quality Gold Contact Phono Socke — RCA	1
P27	Plastic Covered Phono Socket Red Black, Blue, Yellow — RCA4	L
S27	Plastic Covered Phone Plug Red.	
	Black, Blue, Yellow - RCA4	C
P30	2 Pin TV Outlet\$1.2	0
P31	2 Pin TV Outlet Plug6	0
P37	2.1mm DC Adaptor Plug4	0

S37A 2.1mi	n DC Adaptor Socket40 n DC Adaptor Socket Flush
Mo	unt50
S37B 2.1mi	n DC Inline Socket
BC107	42
BC 108B	
	29
BC108C	34
BC109B	34
BC109C	34
BC 142	50
BC143	
BC177B	
BC178B	45
	45
BC179B	45
BC182B	30
BC182L	
BC t82LB	30
BC183	
BC 183L	
BC183LA	
BC184	
BC184C	30
BC184L	
BC184LC	35
BC212B	30
BC212L	
BC213B	30
	30
BC213L	
BC214L	25
BC327	25
BC337	25
BC338	28
BC547	14
BC547B	
BC547C	25
BC548	14
BC548B	25
BC548C	25
BC549	18
BC549B	25
BC549C	25
003490	25

5 Watt Wire Wound Resistors .1 up to 10K our price 25 cents each Carbon Pots our price 75 cents each Multiturn Trim Pots our price \$1.60 each

SEMICONDUCTORS ZENER DIODES

Z500 500mw Zeners 3.2v — 75v .20 Z1W 1 watt Zeners 6.1v — 100v .25

B DAVID REID ELECTRONICS PTY, LTD.

SYDNEY: 127 York Street Sydney 2000 N.S.W. G.P.O. Box Q103 Sydney 2001 N.S.W.

P	hor	ne:	
(02)	29	660	1

Part No.	Description	Quantity	Price	Total	Enclose your person	onal cheque, Money
					Order or Bankcard Numbers a	Numbers as
					specified below:	
				The same	Check and fill in	nev Order Enclosed
Please print clearly. Date					Cheque or Money Order Enclose Charge to my Bankcard No.	
Tel	Р	lus Postage/Packi	ng surcharge		CARD HOLD	ER'S NUMBER
Name	********************************		Subtotal		496	
Address	***************************************		Subtotal		Signature	R-CHARLE
********************	Postcode		TOTAL		Card Evoire Date	**********************

A simple speed regulator for miniature dc electric drills

Graeme Teesdale


Mini-drills are inexpensive, handy and widely used amongst electronic hobbyists, servicemen and technicians. Their one drawback is poor speed regulation under load. This simple circuit fixes that!

'MINI-DRILLS' are widely used by a whole range of hobby and craft enthusiasts — electronics hobbyists, technicians, etc, finding them very useful for drilling holes in pc boards, deburring holes in panels and similar applications. Many mini-drills locally available incorporate a 12 Vdc motor and have a chuck speed of around 6000 to 10 000 rpm. Unfortunately, this tends to drop dramatically when you're trying to drill a pc board — particularly if it's a fibreglass pc board. Many are meant to be operated from batteries, often at a reduced voltage (and lower chuck speed, but fast enough for many applications). Operation is best with fresh batteries but the motor stall current can be as much as one amp. Operating current may be 200 mA or more under a reasonable load. The output voltage of most dry batteries 'sags' rather a lot under such loading owing to their internal resistance and the drill speed drops accordingly. The drill bit's efficiency therefore drops alarmingly and all of a sudden you have difficulty drilling the hole.

This project consists of a dc supply which senses the load on the drill motor by sampling the current drawn, then boosting the supply output to maintain the motor speed under load.

The problem, the solution

What causes the speed of the motor to drop when it is loaded? Normally, a



Perhaps the most common use for a mini-drill is drilling the holes for components in pc boards. It's a time-consuming job unless your drill has a suitably high chuck speed (over 6000 rpm) and good speed regulation.

fairly constant voltage is applied to the motor from either a battery or a fixed voltage power supply. When the motor is run without any load the speed increases until the power consumption is exactly sufficient to cover losses in the motor. When a load is placed on the motor, the speed drops, back-emf reduces and the difference between the back-emf and the supply voltage increases. This causes the motor

current to increase. A new reduced speed is reached when the losses of the motor and the power delivered to the load equal the increased power consumption. Since the motors in these mini-drills generally have a fixed flux magnetic field (i.e: permanent magnet stator), to increase the speed to the unloaded speed (or to increase the speed at all) the supply voltage to the motor must be increased.

Project 258

The circuit used in this project employs a standard three-terminal positive voltage regulator IC and a transistor differential pair in a feedback circuit to increase the output of the regulator under load. An LM340T5 (National Semiconductors) regulator was used here. A 7805 could equally well be used.

How's it used? Well, the output voltage of a 5 V three-terminal positive voltage regulator can be increased by returning the 'reference' (REF.) pin to

PARTS LIST — ETI 258 -

Resistors	all 1/2W, 5% unless noted
R1, R2	470R
R3	0R22, 5 W
R4, R5	100k
R6	220R
RV1	

Capacitors

C1 2200u/25 V electro.

Semiconductors

D1-D5	1N4004 or similar
Q1, Q2	BC547
IC1	LM340T/5 3-terminal regulator
ZD1	12 V, 400 mW or 1 W zener

Miscellaneous


ETI-258 pc board; 12-14 Vac supply (i.e: plugpack); wire; zippy box to suit, etc.

Price estimate

We estimate that the cost of purchasing all the components for this project will be in the range:

\$6 - \$8

Note that this is an estimate only and not a recommended price. A variety of factors may affect the price of a project such as — quality of components purchased, type of pc board (fibreglass or phenolic base), type of front panel (if used) supplied etc — whether bought as separate components or made up as a kit.



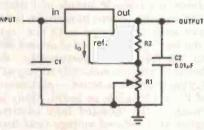
Construction is very simple — as you can see! The pc board is not absolutely essential, but convenient. The trimpot, RV1, visible just adjacent to the 0.22 ohm 5W resistor (R3), is adjusted to provide a nominal 12 Vdc at the output terminals under no load. Adjustment is relatively non-critical.

the junction of a resistive divider connected between the output terminal and 0 V, as shown in the circuit.

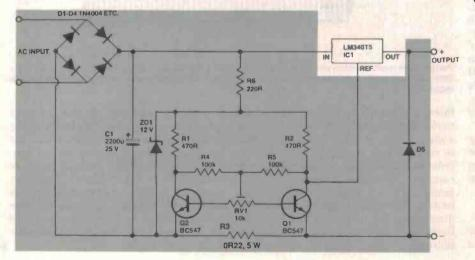
The output voltage is determined by the formula:

$$V_{\text{out}} = 5 \text{ V} + (5 + I_Q) \text{ R}1$$

The output voltage can be varied by making the resistor R1 in the circuit adjustable. In this project, R1 is replaced by a suitably biased transistor (Q1 in the circuit).



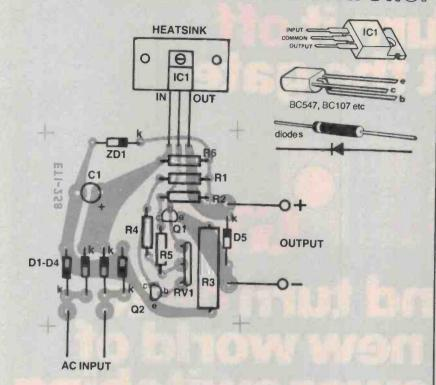
Showing how a three-terminal regulator can be arranged to have an adjustable output. The variable resistor, R 1, here is replaced by a transistor in our regulator circuit below left.



Construction

Construction is quite straightforward, no tricks here. Using our pc board will ensure you have a compact unit that can be conveniently tucked somewhere out of harm's way. The pc board is not essential, however. Layout is not really critical, but keep all leads to and from IC1 short to prevent high frequency oscillation. If you have trouble with the latter, a 10n ceramic or greencap capacitor soldered directly between the output and reference pins of IC1 will cure the problem, although we didn't find it necessary. But that's getting ahead of ourselves!

mini-drill controller

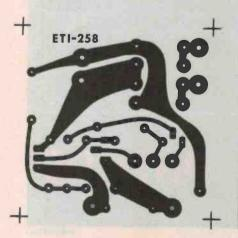


Construction is best tackled by mounting all the resistors, diodes and transistors on the pc board first leaving R3 till last as it's a bulky item. Watch the orientation of the diodes and transistors as usual. Mount C1 next. Mount IC1 last of all and then attach a small heatsink to it.

The completed unit can be housed in yourself.

Supply input

The project may be supplied from any transformer, or a plugpack, that will deliver between 9 Vac and 12 Vac at 200 to 500 mA, or up to 1 A. A transformer such as the ubiquitous model 2155 (e.g. Arlec AR-2155 or Dick Smith



M-2155, etc.) will do the job nicely using the 9.5 V tap.

A dc plugpack may be used if you leave out D1-D4 and connect the plugpack's output directly across C1 (watch the polarity!). A 12 Vdc plugpack rated at 200 mA or more would be suitable.

Although the mini-drill we used any convenient box or case, to suit originally ran off two 1.5 V batteries (i.e: 3 V) it ran quite happily from our speed regulator. If you have to use the drill for prolonged periods, rest it at intervals so that the motor temperature does not rise too high.

-HOW IT WORKS — ETI 258 -

A conventional bridge rectifier (D1 to D4) and capacitor-input filter (C1) provides dc input to the regulator circuit consisting of IC1 and Q1. Q2 plus associated components. Output with no load is set by adjusting RV1 for a nominal 12 Vdc at the output terminals. With the drill connected and operating the voltage drop across R3 causes Q2 to conduct more. As Q1 and Q2 are connected as a differential pair, the collector current through Q1 will decrease. This results in an increasing collector voltage on Q1. The reference pin of IC1 will be raised to a higher voltage with respect to the -ve line and the output voltage will increase.

Diode D5 is fitted to protect IC1 against back-emf spikes from the motor. There is no need to worry about the IC suffering damage from this source as it is internally protected. If you stall the motor, the maximum current delivered will be limited by IC1, which is internally protected to limit at a maximum current of 1 A.

Different voltage motors can be accommodated by changing the reference zener, ZD1.

The Army has a limited number of opportunities for men and women to train as Electronic Tradesmen.

Successful applicants will be trained as specialists in many aspects of Army electronics, which include installing, maintaining. modifying and repairing military communications equipment, radar equipment and laser sight systems. After basic training and trade assessment 8 months formal electronic training will begin.

Enlistment is for 6 years which includes further training and the experience necessary to obtain civil recognition as an Electronic Tradesman. Full adult pay is received during training.

Applicants must be over 17 but under 35 years of age on the day of enlistment. Parental consent is required for applicants under 18 vears of age.

All applicants must have completed Year 10 with good results in English, Mathematics and Science/Physics. The normal Army medical and selection standards must be met. Since the number of applicants is limited you should phone an Army Careers Advisor; call at your nearest Commonwealth Employment Service or send the coupon for more information.

212 1011 (Sydney); 28 6492 (Wollongong); 613731 (Melbourne); 716784 (Townsville); 890911 (Darwin); 3256222 (Perth); 25476 (Newcastle); 82 2333 (Canberra); 2262626 (Brisbane); 2121455 (Adelaide); 347077 (Hobart);

Army Adult Tradesman Scheme, GPO Box XYZ in your capital city. Name Birthdate Address Postcode Army Adult Tradesman

Turn it off at the gate



and turn on to a new world of power switching

Meet the 6.5A BTW58, the first in a range of unique power switches that use the new Philips gate-turn-off (GTO) technology. Like the thyristor and ASCR it can be turned ON at the gate. Unlike them it can be turned OFF at the gate as well. This means that when you use the BTW58 you get the fast easy-to-drive features of a bipolar transistor, with the added advantage that it can be directly driven by an IC. AND the usual high blocking voltage and high overcurrent capability of a thyristor.

It means that you open the door to a whole new world of fast power switching. A world where you can forget about commutation circuits, where a simple fuse gives you full device protection, where gate currents are low and where switching times are a fraction of a microsecond a world where a dynamic dV/dT capability of 1000 V/µs is commonplace and where device ruggedness isn't limited by SOAR curves.

Send for full data on this unique device, the first in the Philips range of GTO power switches.

For more information phone: Sydney 427 0888 Melbourne 544 2444 Brisbane 44 0191 Adelaide 45 0211 Perth 277 4199 or write to Philips Electronic Components and Materials P.O. Box 50, Lane Cove. N.S.W. 2066.

	BTW58-1500R	BTW58-1300R	BTW58-1000F	1
Max. repetitive peak off-stage voltage	1500	1300	1000	٧
Max. working peak on-state current	6.5	6.5	6.5	A
Max. non-repetitive po on-state current	eak 5 0	50	50	A
Max. controllable and current	de 25	25	25	A
Typical turn-off time a a gain of 5	t 0. 5	0.5	0.5	μs
	ents: Itage 1.5 rrent 120	1.5 120	1.5 300 r	V nA



PHILIPS



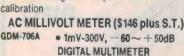
MEASURING AND TEST INSTRUMENTS

BEST OSCILLOSCOPE VALUE IN '81

For lab., school & W/shop GOS-955 (\$225 plus S.T.)

- CRT-5" (130mm)
- B/width 6.5MHz
- Sensitivity 10mV/div.
- H/sweep 10Hz-100KHz
- Internal voltage and freq.









· AC/DC, V. A. OHM . 34 digit • 0.5" LED • 200mV-1200V • 5 ranges • Acc. 0.1% rdq.

+ 1 digit • Imp. 10Mohm

GAG-808A

AUDIO SIGNAL GENERATOR (\$164 plus S.T.)

• 10Hz-1MHz • Sine/Square Wave FREQUENCY COUNTERS GFC-8025A, 10Hz-250MHz

(\$250 plus S.T.) GFC-8055A 10Hz-550MHz (\$366 plus S.T.)

Sens. 10mV

Imp. 1Mohm





OTHER GW INSTRUMENTS

Function Generator, 0.2Hz-2MHz; Sine, Square, Triangle, Pluse and Ramp (\$160 plus S.T.)

REGULATED DC POWER SUPPLIES

GPS-3020, 30V/2A (\$113 plus S.T.) GPS-1820, 18V/2A (\$100 plus S.T.) GPS-3060, 30V/6A (\$244 plus S.T.) GPD-3020, Dual Tracking, 30V/2A (\$263 plus S.T.) GPD-1820, Dual Tracking, 18V/2A (\$249 plus S.T.)

 Milliohm Meter • AF/RF Attenuator • Capacitance Meter Leakage Current Meter
 Line filter
 Puncture/Insulation

"STANDARD" MULTIMETERS



ST-303TR



\$21.70 + S.T.







SP-100 \$16.09 + S.T.

ST-303TR, 20Kohm/V, Cc't protec. Trans. Test, 12ADC. YN-360TR. 20Kohm/V, Cc't protec. Trans. Test, SP-10D, 4Kohm/V, 0:25-1000V AC/DC, 0:25-0. 5A, 0-1M ST-5, Pocket Type, Up to 1000V AC/500V DC.

ALSO - Bench meters, portable meters, clamp testers, switchboard

instruments panel meters and VU-meters.

ADD 15 PERCENT SALES TAX TO ALL ABOVE PRICES.



Sole Australian Agent: **EMONA ENTERPRISES**

PTY. LTD. CBC Bank Bldg, 661 George Street, Haymarket, Sydney. (02) 212-4815.

Available from:
NSW: Radio Despatch Service, 211-0191.
Emtronics 211-0531. David Reid Electronics 29-6601. Pre Pack Electronics 569-9797. Martin de Launsy (Wollongong) 28-6020. (Newcastle) 24-741. VIC: Radio Parts 329-7888. SA: Int. Communication Systems P/L 47-3688. WA: Letco Trading Co. 387-4966. ACT: Electronic Components P/L 80-4854. TAS: D&I Agencies 23-2842.

869 George Street. Sydney, NSW. 2000. (Near Harris Street) Phone 211-0816, 211-0191.

JULY SPECIAL S

Arco - C290 /RA micro switch with swinger \$1.50 ea Arco - \$940 /C S.P. black lever toggle switch. 50c ea SS31 - S.P. 3-way slider switch30c ea White rocker switch with red neon indictor .. 98c ea Arco - T635 DPDT black lever toggle switch\$1.10 ea Arco T606 S.P. Black lever toggle switch....60c ea A&R transformer type 9129 Prim: 240V Sec: 30V tapped at 15V 1 amp \$6.75 ea A&R transformer type 7778

Prim: 240V Sec: 38V 1.25A.....\$16.50 ea DC Power supply 13.5V 600MA\$6.00 ea Audio patchcord type PC 100

5 PIN din plug 5 PIN din plug on 1.3M lead .\$2.00 ea Stereo headphone extension curl cord type PC105/A Stereo jack plug to stereo cord socket 8M\$3.25 ea Audio patchcord type PC142

2 x RCA plug-to-2 x RCA plug on 1.3M lead \$1.25 ea Black anodised heatsink 110m/m x 75m/m\$3.00 ea

Texas Calculators

	excl. S1	incl. ST
Ti.59	\$233.09	\$260.00
TI 58c	\$141.11	\$156.00
PC100c Printer	\$216.28	\$239.00
TI 55	\$54.27	\$60.00
TI 30 Student pack	\$20.13	\$22.50
TI 35 Student Kit	\$24.57	\$27.00
TI 25	\$21.70	\$23.95
TI1750	\$16.72	\$18.50
Little Professor	\$17.20	\$19.00
Dataman	\$23.63	\$26.15
Speak & Spell	\$69.53	\$77.00
Speak & Math	\$74.29	\$82.30
Speak & Read	\$83.09	\$92.00

See us for all types of valves.

WE SPECIALISE IN

- PC Boards for ETI and EA projects.
- Scotchcal labels made under order for ETI and EA projects 1979 and onwards.

MAIL ORDER CUSTOMERS

Packing			\$1.00
	postage		\$1.00
Minimum	interstate	postage	\$1.50

OPEN: Mon-Fri 8 am to 5.30 pm. Thursday night late shopping until 8.30 pm. Saturday 8 am to 11.45 am.

Edge's

115-117 Parramatta Road Concord 2137 NEW PO BOX 185 Concord 2137 Phone (02) 745 3077 (2 lines)

Suitable for systems up to 40W. These are normally sold for \$6.50. A massive bulk buy from the manufacturer lets us offer these for less than a third of their original price—just \$1.99 each or \$1.50 each for 10 or more build a wall of tweeters! 8 ohms impedance.

cone type, 90mm.
This offer is only
valid while stocks last!

......................

Turntable 6 lids

Complete with hinges. 480mm wide, 60mm high at front, 75mm high at back, 365mm deep. Sorry no mail orders

***** MEHISY This month only &



The fabulous System 80 computer—16K for the price of 8K.

PAS25 8" 2 way \$ 10"

3 way

The ETI5000 preamp will be available next month. Please phone for details of price and

W UNISOUND LTIMETER \$29.50

Colour coded-top quality. Phone for details. ******

If you're wondering why our ad's so small this month, it's because we're flat out

working on the great new Electronic Agencies' catalogue!

RELEASED 289 LATROBE ST., MELBOURNE 3000 (03) 602-3282 602-3836 Telex AA37758 LSTRON \$1400 NEW LOGIC 3800A Max Input 10 MHz Max Input 1.5MHz Strong Aluminium Memory/Pulse Sw. TTL/CMOS Sw. \$25 30 inc tax LEDs: HI - LOW - PULSE Input Impedance 300k 80cm leads Smart black plastic KEY to LEDs on back of probe 53cm leads Input Impedance 300k NEW! **BREAD BOARDS** Now DIRECTLY imported at WB-DN 100 Holes 2 cost of other breadboards! Cut-away" view WB-TN 640 Holes WB-4N-3 100+1280 Holes \$7 753 WB-4N 400+1280 Holes 🤏 peri proprietor men con e maneros anto com con-\$2503 \$2878 INC WB-2 N-1 100 + 640 Holes 300+1280Holes WB-2N 200 + 640 Holes WB-6N 500+1920 Holes \$ 2 6 58

Post and Package for up to \$20 value is \$1. From \$20 - \$50 is \$3. \$50 up add \$5

Five-mode logic pulser probe


Undoubtedly, one of the most useful and convenient test instruments for designing and trouble-shooting digital circuitry is the logic probe. However, regardless of its sophistication it can only observe the circuit under test. The solution to this problem is a logic pulser used in conjunction with the logic probe.

Philip J. Jones

A LOGIC PULSER is an instrument which injects pulses into a digital circuit. These pulses are of opposite state to the point being injected and are of very short duration to avoid damage to the logic element whose output is being forced to the opposite state. Ideally, both single pulses and pulse trains of various frequencies should be available.

The logic pulser has many uses. Say, for example, a four-stage binary counter is suspected of being faulty. A pulse to the reset pin will reset it; single pulses are then fed to the clock and the four outputs are observed with the logic probe. Any counting fault will become evident as the various counts are cycled through. If a seven-stage counter is under test, the pulses are most conveniently injected in the form of a pulse train of the required frequency. Further examples will suggest themselves during use.

The pulser described here operates from a wide range of supply voltages and is compatible with both CMOS and TTL ICs. It has five modes: a single



The completed probe - smart and business-like!

pulse mode and four pulse trains of frequencies 1, 10, 100 and 1000 Hz. The frequencies are largely dependent on the supply voltage, but in practice a precise value is not required. Single pulse injection and mode selection are achieved through the use of a touch switch. Briefly touching the switch injects a single pulse, whilst touching the switch for more than one second advances the pulser to the next mode. The current mode is shown on an LED display.

Pulse width is $4 \mu s$, which represents a compromise between the much shorter width acceptable for normal IC inputs and the longer width required for, say, an interrupt to a microprocessor. The pulser obtains its power from the power supply of the circuit under test, which is assumed to be sufficiently regulated and filtered.

Construction

Construction of the pulser is largely left to the reader due to the varying nature

ETI LOGIC PULSER

The completed probe — but disassembled! No pc board is used, the components are wired directly together.

SPECIFICATIONS ETI-154

- CMOS or TTL compatible
- Supply voltage: 5 to 15 volts (18 V max.)
- Output impedance: approx. 10M
- Pulse width: 4 μs
- Five modes:
- single pulses
- four pulse trains of approx. frequencies 1, 10, 100 and 1000 Hz
- Current mode displayed on sevensegment LED display
- Pulse injection and mode selection by single touch switch

Project 154

of pulser housings, etc, although a detailed description of the prototype construction is given for those who wish to make a normal pen-sized pulser. Many of the details given will be applicable to most forms of construction.

The pulser housing used was a Pilot "Ball Liner" pen obtainable from stationery stores, which has a length of 120 mm and an internal diameter of 8.5 mm. Whatever housing is chosen it is essential that it be made of plastic or a similar non-conducting material.

Direct point-to-point wiring has been employed in favour of a printed circuit board due to the prohibitive amount of space a board requires. To give the components the necessary support, a unique construction technique has been used. It involves the use of the ICs themselves to form the base for construction!

Firstly, the narrow part of the IC pins are cut off and the remaining stems are pushed up tight against the IC package. Then the corners of the top face of the IC are rounded. This is most easily done with an electric sander or grinder.

PARTS LIST — ETI-154 =

lesistors all /4 VV, 5%	
R1 390k	
R22k2	
R31M	
R4, R7 10M	
R5 6M8	
R6680R	
R81M2	
R9100k	
R1010k	

Semiconductors

IC1	4081
IC2	40106
IC3	4017
IC4	4016
Q1, Q3	BC548
Q2	BC558
D1	1N914 or similar
LED.D	Small, common-cathode
	7-segment display

Capacitors

C1.	C2						150n/16V tantalum
C3							220n/16V tantalum
C4				 			10p ceramic
CE							2n2 ceramic

Miscellaneous

Twin lead with black and red alligator clips or E-Z hooks; 2.5 mm plug and socket (optional); pulser casing, tlp, and two pins.

Price estimate

We estimate that the cost of purchasing all the components for this project will be in the range:

\$9 - \$11

Note that this is an estimate only and not a recommended price. A variety of factors may affect the price of a project such as — quality of components purchased, type of pc board (fibreglass or phenolic base), type of front panel (if used) supplied etc — whether bought as separate components or made up as a kit.





To fit Inside the small pen barrel, each IC has the top ground down to a round shape and the pins cut back, as shown.

Finally, the IC packages are glued endto-end with epoxy resin or other suitable glue. This procedure is really quite straightforward and is illustrated in the diagrams on page 56.

Now, a note on the vulnerability of the CMOS ICs involved. CMOS technology has come a long way since it was first introduced and as a result the chance of an IC being damaged by the above procedure is very small. Nevertheless, as a safeguard against later disappointment, it is advisable to check the ICs at this stage.

The next step is to mount the components and wire up the circuit. As far as the components themselves are concerned, they are best purchased over the counter so that the smallest of each can be selected from the supplier's stocks. It is surprising how much the size can vary of, say, tantalum capacitors of the same value from the same manufacturer. The hookup wire should be the single strand, plastic-coated type and have a total thickness of about 0.5 mm.

The component leads should be bent and cut before soldering with a minimum of solder. It is important to hold, rather than press, the components in position while soldering, as joints soldered under stress may come apart. With care, all the components including the LED display can be mounted on top of the IC base except for the output transistors and the zener diode, which are best mounted at either end. The transistors may be filed down to make fitting easier.

At this stage, the unit should be tested. Upon applying power, segment 'd' should light up, and briefly touching the two touch wires should result in a pulse at the output. Advancing to the pulse train modes should result in the corresponding LED segments lighting and the corresponding pulse trains appearing at the output. Finally, after the 1 kHz pulse mode, the pulser should return to the single pulse mode. If some, or all, of these functions fail to work correctly, read the circuit description and track the fault down with a multimeter or logic probe. The most likely faults are incorrect wiring and dry joints.

With the pulser now functioning correctly, construction of the housing can proceed. This involves providing a window for the LED display and fitting the contacts for the touch switch. The display window can be provided as follows: drill an oversized hole with diameter, say, 4-5 mm. Insert a soft, transparent plastic disc (the plastic used in Kodak slide boxes is ideal) of sufficient diameter to ensure a tight fit. Due to the curvature of the housing, the disc will have protruding edges which can be trimmed with a razor blade. Finally, a paper label with the correct sized window cut in it can be fixed over the disc with Contact or a similar transparent, adhesive plastic covering. The circuit should be fitted in place before the plastic disc is positioned. The purpose of the oversized hole masked by the correct-sized paper window is to reduce the precision required when positioning the circuit and LED display.

The contacts for the touch switch are made from two pins. Cut each pin about 3 mm below the head. Then solder fine

- HOW IT WORKS — ETI-154 -


In the single pulse mode, touching the touch switch contacts makes the output of IC2a go low, with R1 and C1 eliminating switch bounce. The output of IC1b then goes low, producing a short, positive pulse at the output of IC2b. The pulse width is determined by R2 and C5 and is approximately 4 µS. This pulse is then fed to the two AND gates, IC1c and IC1d, one of which is enabled and thus switches on the appropriate output transistor. The AND gate enabled is determined by the state of the point being injected. If it is high, the output of IC1a is high, which enables gate IC1d through R3. Thus, TR3 turns on and injects the required negative pulse. The complementary situation occurs if the point being injected is low. The RC combination, R3 and C4, prevents the pulser from responding to its own pulses. Base resistors are not required for the output transistors due to the very short pulse width.

In the single pulse mode of operation, the zero output of the 4017 is high, which closes switch IC4d, thereby disabling the Schmitt oscillator. However, touching the switch for more than one second charges C2 sufficiently to cause the output of IC2e to go high, which advances the 4017 counter. Switch IC4d opens and IC2f begins to oscillate at 1 Hz. The square wave at the output is fed to the remaining input of IC1b and hence a 1 Hz pulse train is injected.

Further advancing the counter increases the pulse frequency by switching in resistors R8 to R10. The counter outputs are also used to drive a seven-segment LED display, which indicates the current mode. The '5' output (pin 1) from the counter is connected to the reset input, hence returning the pulser to the single pulse mode. Capacitor C6 ensures that the pulser will come on in the single pulse mode when the power is applied.

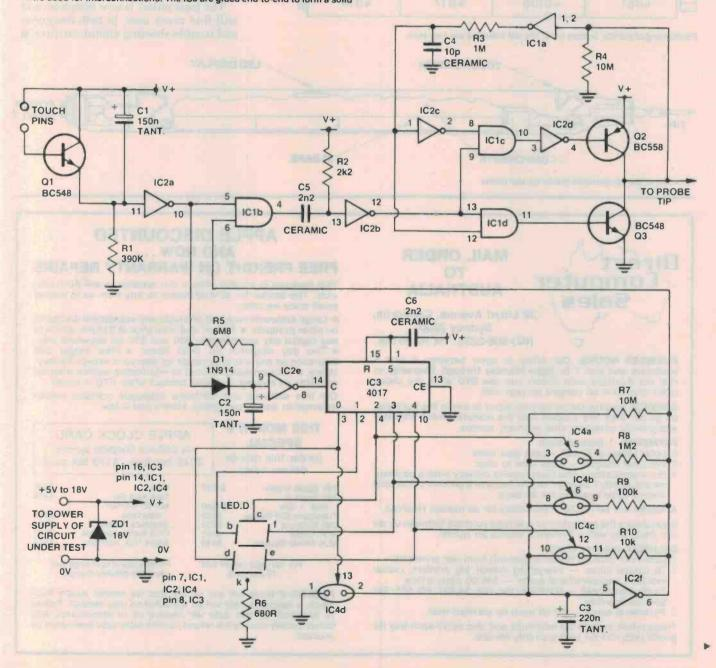
Zener diode, D1, provides overvoltage protection and reverse polarity protection should the power be incorrectly applied.

logic pulser probe



Close-up of the completed unit. Connections to the probe tip and the touch contact pins are to the left, power supply connections to the right. All the components are wired directly in place and small gauge insulated hookup wire used for interconnections. The ICs are glued end-to-end to form a solid

'base'. This form of construction is only necessary if you wish to construct the unit and house it in a pen barrel as the author has done. Otherwise, matrix board could well be used to support the components.



Project 154

enamelled or silk-covered wire to the bottom of the cut pins, ensuring that the resultant joint is not appreciably larger in diameter than the pin itself.

Drill two holes of appropriate diameter and spacing in the housing near the tip. Feed the wires from the pins through the holes and out the tip end and push the pins in position. Lightly touching the pinheads with a clean iron tip will set them in position.

The pulser tip used in the prototype was a gold-plated pin from a computer

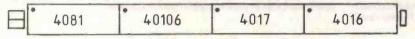
plug. It certainly looks the part, but a metal darning needle or similar object could equally well be used. The original plastic tip from the pen can be drilled to fit the tip chosen and the whole lot glued at the appropriate stage.

The circuit can now be positioned. The two wires from the touch switch circuitry should be of the type used for the pinheads and both these wires and the pulser tip wire should have lengths longer than the pulser housing. These three wires can be fed through the

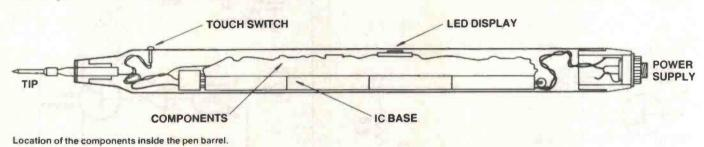
housing and the circuit then pushed into position with the LED display below the oversized hole. The five wires now protruding from the tip end can be cut to 20 mm length and the four touch wires paired, soldered, insulated, and pushed back into the housing. The remaining wire is soldered to the pulser tip, which is then glued in place. The LED display window is completed as previously described.

The two power supply leads are terminated with a 2.5 mm socket. This enables leads of various lengths with various clips to be substituted; however, the use of the plug and socket is optional.

The logic pulser is now complete, and will find many uses, in both designing and trouble-shooting digital circuitry.



Positioning of the ICs, bottom view. The dot indicates pin 1 on each.





MAIL ORDER TO AUSTRALIA

32 Lloyd Avenue, Cremorne, Sydney 2090. (02) 908-2235. Tlx AA20149.

BUSINESS HOURS: Our office is open between 9 and 5 weekdays and also 7 to 10pm Monday through Thursday so that our Australia wide clients can use STD when it's cheap (after 9pm save 60 percent on your call).

SERVICE: We provide full service, equal to any in the business, on all our lines. We support fully the manufacturer's warranty and provide complete after warranty service.

PAYMENTS: 1. Bank cheque

- 2. Local Letter of Credit ask your bank.
- 3. Personal cheque allow time to clear.
- For organizations who must receive delivery before payment we are strictly 7 days with a surcharge of 3 percent of the total Invoice value applying for 30 days.

A receipt will be issued immediately for all monies received.

If you desire the protection of a written contract between us we can Issue you with a Proforma Invoice (or quote).

DELIVERY: (door to door)

- 1. Customer pick-up (by arrangement) from our premises.
- To capital cities everything except big printers, colour monitors and peripheral cards — \$15.00 each article.
 To all other places — NSW \$20; Vic, Qld, SA \$27; WA \$38; Tas \$30; each article.
- 3. Peripheral cards \$4.00 each by certified mail.

These prices include full Insurance and also apply each way for goods returned for post warranty service.

APPLE DISCOUNTED AND NOW . . . FREE FREIGHT ON WARRANTY REPAIRS

This measure is another step in our scheme to sell Australiawide. The barrier for all Australians to buy from us is indeed small since we offer:

Large discounts on Apple products and substantial discounts on other products. ● Freight and insurance at \$15 per article to any capital city and between \$20 and \$38 for anywhere else.
 Two day despatch on most Items. ● Free freight and Insurance on any warranty repair for everyone except Sydneysiders. ● An increasing amount of informative written material available on request. ● Phone contact when STD is cheap.

Our free software and hardware catalogue contains helpful information and all our prices. Here's just a few:

THIS MONTH'S SPECIAL

(order this month deliver next)

APPLE CLOCK CARD

(by California Computer Systems) \$148 tax free \$170 tax paid

16k Apple II plus	\$1220	Disk	\$630
16k Apple II		Disk Add On	\$476
plus + 32k	\$1340	MX-80 Printer/	
Trendcom 200 Printer	\$630	Interface	\$900
Z80 Softcard	\$333	Graphics Tablet	\$744
M.H. Clock	\$245	CCS Serial Interface	\$157
M.H. Music System.	\$458	Apple H.S. Interface	\$175

For tax paid prices add 15 per cent. Prices subject to change and exclude delivery charges.

PLEDGE: If there are any orders that we cannot supply from stock, a despatch date will be specified on your receipt. Failure to despatch by this date will require us to immediately and automatically issue a full refund, unless otherwise instructed by yourself.

ARLEC 75000 SERIES P.C.B. TRANSFORMERS

Ideal for electronic instruments, power supplies, emergency lighting systems, industrial control circuits etc.



Features

- Designed to suit standard 0.1" P.C.B. grid.
- Lightweight and convenient. Simply solders into position.
- Insulated to Australian standard C 126.
- Low price.

Dimensions

All dimension in mm.

Size	1VA	2/3VA	5/7VA	10/12VA
Width	30	35	41†	48
Depth	25	30	33†	40
Height	26	30	31	36
Weight	70gm	90gm	150gm	260gm

†May also be supplied as 43×36

- Available in 7 ratings 1, 2, 3, 5, 7, 10 and 12 V.A.
- Can be supplied in multi-tapped or dual winding form.
- Telecom approved.
- Readily available in large or small quantities (min 50).

Specially designed for printed circuit board mounting.

SEND FOR DATA SHEET

ARLEC

QUALITY PRODUCTS

A&R ELECTRONICS ETK

A MEMBER OF THE A&R SOANAR ELECTRONICS GROUP

30 Lexton Road, Box Hill, Vic., 3128, Australia. Telex; 32286

VICTORIA: N.S.W.: STH. AUST.:

QUEENSLANO: 52 113 WEST. AUST.: 381 952 TASMANIA: 31 653

Babani Books

NEW TITLES!

FIRST BOOK OF PRACTICAL ELECTRONIC PROJECTS

Full constructional data, circuits, components lists for many practical projects including audio distortion meter, super FET receiver, guitar amp, metronome, \$2.75

GIANT CHART - RADIO, ELECTRONICS, SEMI-CONDUCTOR & LOGIC SYMBOLS

Identify those symbols at a glance. A must for beginners and advanced enthusiasts alike. Professionals can always hide it in their desks! A steal at

FUN AND GAMES WITH YOUR CALCULATOR

Amazing collection of 101 jokes and riddles, several quite mind-boggling games for two or more players and a dictionary of numbers which are words if the calc. is read upside down.

RADIO STATIONS GUIDE

BP23

BP27

Eight sections covering: European LW/AM; European, Near East and N. African MW/AM; World-wide SW/AM; European FM/VHF; Broadcast band USA; Broadcast band Canada; Local UK; Wavelength/frequency conversion. Book shows station site, country, frequency, wavelength, effective radiated power and, in some cases, call sign.

BP55

COUNTER DRIVER AND NUMERAL DISPLAY PROJECTS Well-known author F.G. Rayer features applications and projects using various types of numerical displays, popular counter and driver ICs, etc.

TRANSISTOR RADIO FAULT-FINDING CHART

How to trace most common faults quickly. Top of chart indicates faults - users then follow arrows indicating checks in correct sequence until fault is cleared. Clever one!

PRACTICAL COMPUTER EXPERIMENTS How to build typical computer circuits using discrete logic. This book is a useful intro to devices such as adders and storers as well as a general source book of

logic circuits.

ELECTRONIC PROJECTS USING SOLAR CELLS

Well-known author Owen Bishop has designed a number of projects that benefit from solar power and obviate the problems encountered with batteries, such as weight and bulk, frequency of replacement, and failure when batteries are exhausted. \$7.15

BP82

AN INTRO TO BASIC PROGRAMMING TECHNIQUES

Ideal for beginners seeking to understand and program in BASIC. Book includes program library for biorhythms, graphing Y against X, standard deviations, regressions, generating musical note sequences, and a card

SIMPLE LED CIRCUITS - BOOK 2

Sequel to BP42. Further light-emitting diode circuits. If you liked BP42 you'll love this one. If you don't know either it's well worth buying both! \$5.50

HOW TO USE OP-AMPS

Source book of op-amp circuits. Design notes and applications including basic theory for amps, power supplies, audio circults, oscs, filters, computers and control engineering. Book is written around the 741 but includes design notes for most common op-amps and comparators. Essential reference for amateur and professional alike. **BP88**

Data for building corner reflex, bass reflex, exponential horn, folded horn, Klipschorn labyrinth, tuned column, loaded port and multi speaker panoramics. Clear dimensioned diagrams included \$3,50

PRACTICAL ELECTRONIC SCIENCE PROJECTS

HI-FI LOUDSPEAKER ENCLOSURES

Unusual projects including laser, electronic gas detector, ultra high voltage generator, digital clock, reaction timer, geiger monitor, ultrasonic receiver and transmitter, electroscope etc. \$2.75

DIODE CHARACTERISTICS, EQUIVALENTS & SUBSTITUTES

Includes signal, zener, rectifier diodes etc. Full interchangeability data and characteristics of thousands of diodes of all types with every possible alternative. Includes UK, USA, European, Russian, and Far Eastern devices

ELECTRONIC CIRCUITS FOR MODEL RAILWAYS

Constructional details of a simple model train controller; a controller with simulated inertia, a high-power controller, an electronic steam whistle and a 'chuff generator'. Signal systems and train lighting and RF suppression also covered.

\$3.65

BUILD YOUR OWN ELECTRONIC EXPERIMENTER'S LAB

Includes many circuits and designs for constructing test and measuring instruments mostly using modern ICs. Includes AF osc, TTL pulse detector, hiimpedance Vm, square-wave osc/pulse gen, logic probe, lo-range ohmmeter, bridge, signal tracer etc.

BUILD YOUR OWN HI-FI & AUDIO ACCESSORIES

Essential for keen hi-fi & audio enthusiasts. Projects include stereo decoder, three channel mixer, FET pre-amp for ceramic p.u.s, mic pre-amp with adj. bass, stereo dynamic noise limiter, loudspeaker protector, voice operated relay etc. \$3.10 220

28 TESTED TRANSISTOR PROJECTS

Some circuits are new, others are familiar designs. Projects can be split and/or combined for specialised needs. \$4.60

SOLID STATE SHORT WAVE RECEIVERS FOR BEGINNERS

Design and construction of several solid-state short-wave receivers glving high level of performance yet utilising relatively few inexpensive components. See also 226. \$4.60

50 PROJECTS USING CA 3130 ICs.

The CA 3130 is an advanced operational amplifier capable of higher performance than many others: circuits often need fewer ancillary components. Interesting and useful projects in five groups. Audio projects. RF projects. Test equipment. Household projects. Misc. projects \$4.60 223

50 CMOS IC PROJECTS

Many interesting and useful projects — multivibrators; amplifiers and oscillators; trigger devices; special devices. \$4.60 224

PRACTICAL INTRO TO DIGITAL ICS

Introduction to digital ICs (mainly TTL 7400). Besides simple projects, includes logic test set to Identify and test digital ICs. Also includes digital counter-timer. \$4.60

Babani Books

HOW TO BUILD ADVANCED SHORTWAVE RECEIVERS

Full practical constructional details of receivers with performance equal to commercial units. Also 'add-on' circuits of Q meter, S meter, noise limiter etc.

BEGINNERS' GUIDE TO BUILDING ELECTRONIC PROJECTS

Enables total beginners to tackle electronic projects. Includes component identification, tools, soldering, building methods, cases, legends etc etc. Practical basic projects are included.

ESSENTIAL THEORY FOR THE ELECTRONICS HOBBYIST

This book supplies hobbyists with background knowledge, tailored for his or her specific requirements and presented in a readable manner with minimum maths. Purpose-designed examples illustrate applications. 228

1ST BOOK OF TRANSISTOR EQUIVALENTS & SUBSTITUTES

Complete transistor equivalents. Plus 25 000 transistors with alternatives and equivalents. Covers devices from UK, USA, Germany, France, Europe, Hong Kong etc. See also 211 and BP14.

HANDBOOK OF RADIO, TV, INDUSTRIAL & TRANSMITTING **TUBE & VALVE EQUIVALENTS**

Equivalents book for amateurs and serviceman. More than 18 000 old and new valves from UK, USA. Europe, Japan et al. CV (military) listings with commercial equivalents included. BP2

2ND BOOK OF TRANSISTOR EQUIVALENTS & SUBSTITUTES

Data on devices not included in BP1. This book supplements BP1, i.e. no data is duplicated. **BP14**

52 PROJECTS USING IC 741

A must for those interested in any way in this inexpensive and versatile IC. European best seller! BP24 \$3.50

ELECTRONIC CALCULATOR USERS' HANDBOOK

Invaluable for all calculator users. Presents formulae, data, methods of calculation, conversion factors etc, often with examples. Includes way to use simple calculator for trig functions (sin, cos, tan); hyperbolic functions (sinh, cosh, tanh); logs; square roots, and powers.

\$4.60

50 CIRCUITS USING GERMANIUM, SILICON & ZENER DIODES Contains 50 interesting and useful circuits and applications in many different branches of electronics.

50 PROJECTS USING RELAYS, SCRs & TRIACS

Relays, SCRs and Triacs are used in motor speed control, dimming, heating, timers, light sensitive devices, warning circuits, light modulators, priority Indicators, circuit breakers etc. Book gives tried and proven circuits allowing easy modification to suit special needs.

DIGITAL ICS & PIN CONNECTIONS

Equivalents and pln connections of popular user-orientated digital ICs. Details of packaging, families, functions, manufacturer, and countries of origin. Includes Fairchild, Ferranti, Harris, ITT, Motorola, National, Philips, RCA, Signetics, Sescocem, SGS-Ates, Siemens, SSSI, Stewart Warner, AEG-Telefunken, Texas, Teledyne. Companion volume to BP41.

BP40 \$9.00

LINEAR IC EQUIVALENTS & PIN CONNECTIONS

Similar to BP40 but deals with linear ICs.

\$10.00

\$4 95

HOW TO MAKE WALKIE-TALKIES

Practical circultry and construction of transmitters, receivers and antennas. A book of great interest to the licenced operator especially. This book was written with the UK licencing regulations in mind. Some parts may not accord with local regulations. **BP43** \$5.50

IC555 PROJECTS

One wonders how life went on before the 555! Included are basic and general circuits, motor car and model railway circuits, alarms and noise makers plus section on subsequent 556, 558 and 559s.

PROJECTS IN OPTO-ELECTRONICS

Included are simple circuits using LEDs as well as sophisticated designs such as infra-red transmitters & receivers, modulated light transmission and photo projects. BP45

LM 3900 IC PROJECTS

Unlike conventional op-amps, the LM 3900 can be used for all the usual applications as well as many new ones. It's one of the most versatile, freely obtainable and inexpensive devices around. This book provides the groundwork for simple and advanced uses - it's much more than a collection of projects. Very thoroughly recommended. **BP50** \$4.95

ELECTRONIC MUSIC & TAPE RECORDING

Shows how electronic music can be made at home with simple and inexpensive equipment. Describes how sounds are created and recorded to build up final compositions. Includes how to build a small studio including mixer and effects units \$4.60

LONG DISTANCE TV RECEPTION (TV-DX).

Written by UK authority, the book includes many units and devices made by active enthusiasts. A practical and authoritative intro to this unusual aspect of electronics. BP52 \$4.60

PRACTICAL ELECTRONIC CALCULATIONS & FORMULAE

For the practical person's workbench. Bridges gap between technical theory and cut-and-dried methods which work but leave the experimenter unfulfilled. There's a strong practical bias. Tedious and higher maths avoided where possible. Many tables included. This one's a beauty!

ELECTRONIC SECURITY DEVICES

Simple and also sophisticated alarms using light, infra-red and sonics; also gas and smoke detectors, flood alarms, doorphone and baby alarms etc. \$5.35

HOW TO BUILD YOUR OWN SOLID-STATE OSCILLOSCOPE

Project divided into sections for builder individually to construct and test then assemble into complete instrument. Includes short section on 'scope BP57

50 CIRCUITS USING 7400 SERIES ICS

7400 ICs are freely obtainable, inexpensive and very versatile. Here's 50 interesting and useful circuits using this IC. **BP58**

\$4.95

Babani Books

PRACTICAL CONSTRUCTION OF PRE-AMPS, TONE CONTROLS, FILTERS, & ATTENUATORS

How to construct a variety of magnetic tape recording, microphone, and disc pre-amps; plus tone controls, rumble & scratch filters, attenuators and pads

BP60

BEGINNERS' GUIDE TO DIGITAL ELECTRONICS

Covers all essential areas including number systems, codes, constructional and sequential logic, analog/digital/analog conversion. RP61 \$3.50

BEGINNERS' GUIDE TO MICROPROCESSORS & COMPUTING

Introduction to basic theory and concepts of binary arithmetic, microprocessor operation and machine language programming. Only prior knowledge assumed is very basic arithmetic and an understanding of indices.

\$6.40 **BP66**

ELECTRONIC GAMES

How to build many interesting electronic games using modern ICs. Covers both simple and complex circuits for beginner and advanced builder alike. Good one!

BP69

A MICROPROCESSOR PRIMER

This small book takes the mystery out of microprocessors. It starts with a design for a simple computer described in language easy to learn and follow. The shortcomings of this basic machine are then discussed and the reader is shown how these are overcome by changes to the instruction set. Relative addressing, index registers follow as logical progressions.

An Interesting and unusual approach.

BP72 \$6,40

REMOTE CONTROL PROJECTS

Covers radio, infra-red, visible light, ultrasonic controls. Full explanations are provided so that the reader can adapt the projects for domestic and industrial as well as model use.

BP73

ELECTRONIC TEST EQUIPMENT CONSTRUCTION

Describes construction of wide range of test gear including FET amplified voltmeter, resistance bridge, field strength indicator, heterodyne frequency

BP75

POWER SUPPLY PROJECTS

Designs for many power supplies including simple unstabilised, fixed and variable voltage regulators - particularly for electronics workshops. Also included are cassette power supply, Ni-Cad charger, voltage step-up circuit, and simple inverter plus into on designing your own supply. All designs are low voltage types for semiconductor circuits.

\$6.40

RADIO CONTROL FOR BEGINNERS

How complete systems work with constructional details of solid state transmitters and receivers. Also included — antennas, field strength meter, crystal controlled superhet, electro-mechanical controls. Ideal for beginners. Section dealing with licencing etc not applicable to Australia. \$6.40

BP79

POPULAR ELECTRONIC CIRCUITS - BOOK I.

Yet more circuits from Mr. Penfold! Includes audio, radio, test gear, music projects, household projects and many more. An extremely useful book for all hobbyists offering remarkable value for the designs it contains. **BP80**

ELEMENTS OF ELECTRONICS

This series provides an Inexpensive intro to modern electronics. Although written for readers with no more than basic arithmetic skills, maths is not avoided - all the maths is taught as the reader progresses.

The course concentrates on the understanding of concepts central to electronics, rather than continually digressing over the whole field. Once the fundamentals are learned the workings of most other things are soon revealed. The author anticipates where difficulties lie and guides the reader

BOOK 1 (BP62): All fundamental theory necessary to full understanding of simple electronic circuits and components.

BOOK 2 (BP63): Alternating current theory.

BOOK 3 (BP64): Semiconductor technology leading to transistors and ICs.

BOOK 4 (BP77): Microprocessing systems and circuits.

BOOK 5 (BP89): Communications

This series constitutes a complete inexpensive electronics course of inestimable value in hobby or career.

Books 1/2/3 \$8.25 (each) Books 4/5 \$10.80 (each)

ORDER FORM

Please forward

Book	Qty	BP1		BP50		BP69	
205		BP2		BP51		BP70	
207		BP14		BP52		BP72	
211		BP23		BP53		BP73	
213		BP24		BP55		BP75	
218		BP27		BP56		BP76	
220		BP33		BP57		BP77	
221		BP36		BP58		BP78	
222		BP37		BP60	1	BP79	
223		BP38		BP61		BP80	
224		BP40		BP62		BP82	
225		BP41		BP63		BP86	
226		BP43	1.00	BP64		BP87	
227		BP44		BP66		BP88	
228		BP45		BP67		BP89	

PLEASE NOTE: Following titles being reprinted. Delivery expected within six weeks . . . 160, 202, BP39. Trade enquiries welcomed Send to ETI Book Sales, 4th Floor, 15 Boundary St, Rushcutters Bay NSW 2011. Please allow 4 - 5 weeks for delivery.

Post & handling:

1 - 4 books: 5 - 10 books:	\$1.35 \$2.70	11 - 20 books: over 20 books:	
l enclose \$		(inc.	p & h.)
Name			
Address			

..... postcode

Introducing ADS-8000 SINGLE BOARD COMPUTER

• Z80 CPU • 64K RAM • 4 I/O PORTS • F. DISK CONTROLLER



INTRODUCTORY PRICE

\$940

STANDARD FEATURES

- 4 MHz Zilog Z80A CPI
- 64K fast 200ns
 Dynamic RAM
- Floppy disk controller
 IBM 3740 format
- 2 RS-232 Serial communication ports
- Printer interface parallel Centronic type
- General purpose parallel interface

- OTC counter/timer
- CP/M 2.2 Disk operating system available
- All I/C's are socketed
- Standard I/O connectors provided on board
- FULLY ASSEMBLED
 AND TESTED

IMMEDIATE DELIVERY OEM/TRADE ENQUIRIES WELCOME

CP/M 2.2 DISK OPERATING SYSTEM \$130

Available Software

● FORTRAN ● COBOL ● BASIC ● CBASIC ● PASCAL ● WORD-PROCESSING ● ACCOUNTING PACKAGES

MICROCOMPUTER POWER SUPPLY \$180

5 Volts at 5 Amps; 12 Volts at 0.4 Amps; 24 Volts at 3 Amps; -5 volts 0.4 Amps; -12 Volts at 0.4 Amps Include: Cable to computer board. Cable to 2 Floppy disk drives

Y-E DATA FLOPPY DISK DRIVE \$650

Double Sided FM/MFM Recording Shugart SA850 Compatible

3M FLOPPY DISKETTES \$62 PER 10

Double sided Double density

TELETYPE 43 TERMINAL \$1300

Keyboard/Printer

VIDEO TERMINAL \$1250

80 × 24 screen format, Numeric key pad, Microprocessor controlled.

CABLES \$30 each

RS-232, PARALLEL PRINTER, TELETYPE, FLOPPY DISK OTHERS MADE TO SPECIFICATIONS

1TOH 8300 PRINTER \$770

TRACTOR FEED 80 column 125 chars/second

TEC DAISY WHEEL PRINTER \$1670

Word processing quality 45–50 chars/second 381mm (15") max paper width

QANTEX 6000 PRINTER \$1600

136 column 9 × 9 dot matrix 150 chars/second, logic seeking True descenders

All prices tax free for retail prices add 15 percent.

A D Systems

ADVANCED DIGITAL SYSTEMS

\$3 Light Items \$10 Heavier Items



34 CENTRAL AVE., MANLY NSW 2095. TELEPHONE (02) 977-6955. MAIL ORDER: PO BOX 138 FIVE DOCK NSW 2046



Australia's Transistor House

TO 92 PACKAGE TRANSISTORS FROM THE INDUSTRY LEADERS

BC 547, 548, 549, 557, 558, 559, 5 cents each in lots of 100

(plus sales tax if applicable)

NOW 5¢ EACH



VSI ELECTRONICS (AUSTRALIA) PTY LTD

The Distributor Offering Something Unique - Service

Adelaide 51 6483 • Brisbane 52 4261 • Melbourne 877 5311 • Perth 328 8091 • Sydney 439 8622

Lab Notes

Attenuator ups and downs

One of the most important types of artillery in the design engineer's armoury of 'vital weapons' is the apparently simple passive circuit known as the 'attenuator'. Naturally, these apparently simple weapons are full of nasty little surprises and have a tendency to explode in the face of the unwary designer, says Ray Marston.

Ray Marston

ATTENUATORS are used to reduce an awkward value input or output signal to a lower and more convenient level. The simplest example of a practical attenuator is the 'pot' circuit of Figure 1, which may be used as a volume control in an audio system or as an output level control in a simple audio generator, etc.

The input signal to the pot attenuator is connected across the total resistance chain and the output is taken from the pot slider. Note that the pot effectively comprises an upper (R1) and a lower (R2) resistive arm, thus forming a basic 'L'-type attenuator, and that the degree

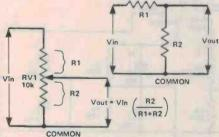


Figure 1. A simple 'pot' attenuator, as used for a volume control or an uncalibrated output level control (left) is a common version of the 'L' attenuator (right).

of attenuation is determined by the ratio of lower arm resistance divided by the total resistance.

The precise amount of attenuation

provided by a pot is generally of little importance and the control is usually left uncalibrated. If a precise amount of attenuation is required, a simple switched potential divider network of the type shown in Figure 2 may be used. It is important to note, however, that this circuit is designed to feed into an infinite impedance, or at least one that is very large compared to the total resistance of the divider chain.

Design tips

The first step in designing an attenuator of the Figure 2 type is to decide what its input impedance or total resistance is to be. Next, the values of the individual resistors are determined. Here the design is carried out in a simple sequence of logical steps, there being as many steps as there are attenuator switched positions. In each of these steps, the circuit is considered to consist of an upper and a lower half only. An example will help clarify matters.

Assume (as in our example) that the total resistance is to be 10k and that two attenuation positions (excluding unity) are required and are $\div 10$ and $\div 100$. The values for the greatest amount of attenuation are always determined first, so for $\div 100$ the lowest arm must contain 1/100th of the total resistance,

or 100R. This gives the value for R3 and leaves the remaining 9900R in the 'upper' (R1 + R2) arm.

The values for the ÷ 10 position are next calculated and it is found that 1k is needed for the 'lower' arm. In this case, however, the 'lower' arm consists of R2 + R3, but as R3 is already known to be 100R, R2 must be 1k - 100R = 900R. The upper arm, R1, must obviously contain the remaining 9k of the 10k chain.

This simple design procedure may be expanded up to give as many attenuator steps as are required for a particular application.

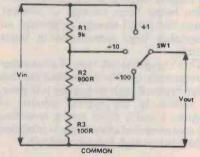


Figure 2. The method of designing this simple switched attenuator is explained in the text.

It should be noted that the simple attenuator circuit of Figure 2 is only accurate at low frequencies or when

Lab Notes

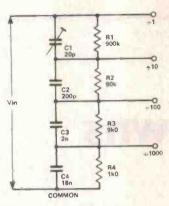


Figure 3. A method of providing frequency compensation (to give a wide frequency response) to a simple attenuator network.

moderately low values of resistance are used. At high frequencies, stray capacitance will shunt the values of all resistors and may significantly reduce their values and thus the accuracy of the attenuator. This effect is particularly acute when high value resistors are used: a mere 2 pF of stray capacitance represents a reactance of about 800k at 100 kHz and will have a very significant shunting effect on any resistor with a value greater than a few tens of kilohms.

Compensation

This problem can readily be overcome by shunting all resistors with correctly chosen values of capacitance, as shown in Figure 3.

Here, each resistor of the chain is shunted with a fixed capacitor, the reactance values of capacitance being in the same ratios as the resistive arms of the attenuator. The highest reactance (smallest capacitance) is connected to the largest resistor and typically has a value being large enough to 'swamp' strays but small enough to present an acceptably high impedance to input signals.

This 'compensated' type of attenuator is invariably used in 'scopes and various other types of high frequency test gear, as shown in the typical circuits of Figures 4 and 5. Once again, note that the compensated attenuator is intended to feed into a high impedance load.

Pot pitfalls

At this point in our discussion it may have dawned on you that, because of the effects of stray capacitance, there can be certain pitfalls in using pots in some

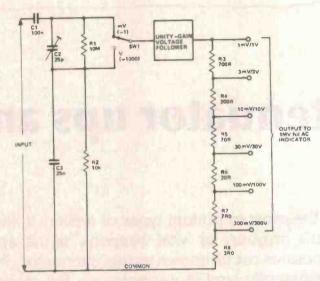
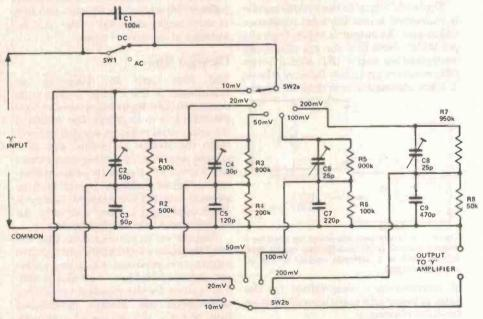


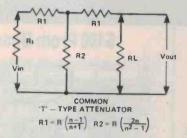
Figure 5. Typical attenuator sections of an ac millivoltmeter.

types of circuit. Suppose, for example, that you have designed an audio amplifier with a beautifully flat frequency response but have, in a moment of madness, fitted it with a 500k volume control. You will (hopefully) not be unduly surprised to subsequently find that, at low volume settings, stray capacitance of a few picofarads across the upper arm of the pot causes the amplifier's treble response to be boosted by several dB at 12 kHz or so!

Again, suppose that you have designed a superb LF sine/square generator which produces square waves with rise and fall times of a mere 50 nS or so, but have fitted the beast with a simple 10k pot as an output level control. Naturally, you will not be surprised to find that the few picofarads of strays across the upper arm of the pot act as a reactance of only a couple of thousand ohms to your fast rise and fall time signals and consequently cause



certain pitfalls in using pots in some Figure 4. Section of a typical scope 'Y' amplifier attenuator.



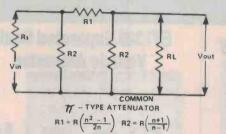


Figure 6. Two popular types of matched-resistance attenuator.

your square waves to appear incredibly 'spiky' at low amplitude settings.

Both of the above problems can be solved or minimised by using pots with sensible low resistance values, bearing in mind the effects of strays at the operating frequencies in question.

Matched-resistance attenuators

Often, an attenuator is needed to feed into and/or from a fixed load of some kind, in which case the simple potential divider types of circuit discussed above

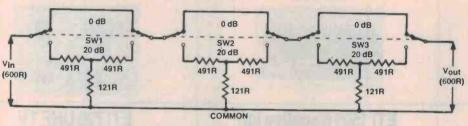


Figure 7. Three identical 20 dB 600R 'T' attenuators cascaded to make a 0-60 dB switched attenuator unit.

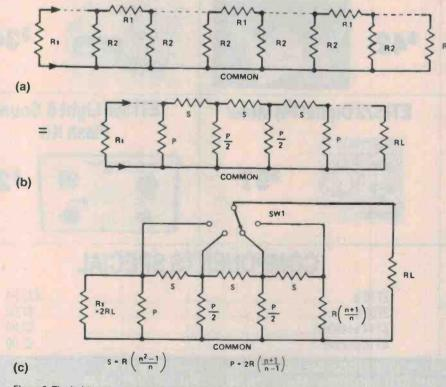


Figure 8. The ladder attenuator (c) is a development of the basic π attenuator (a and b).

are of little use. Instead, one of the many versions of the so-called matched-resistance attenuator must be used. Two of the most popular attenuators of this type are shown in Figure 6, together with their basic design formulae. Note that these formulae are valid only when the attenuators are correctly terminated at each end.

The 'T'-type attenuator is a perfectly simple design and several sections can readily be cascaded to form variable attenuator networks, as shown in the practical circuit Figure 7. Here, the attenuation can be varied from 0 dB to 60 dB in 20 dB steps by switching individual sections into or out of the circuit.

The π attenuator sections cannot be directly cascaded, as is made clear in Figure 8. Nevertheless, sections can be cascaded in modified form to produce a laddered attenuator network, the most popular of all attenuator types.

Looking at Figure 8, you can see that if three individual π sections are wired in cascade (Figure 8a) their adjacent R2 sections connect in parallel to give an impedance of P/2 (Figure 8b), while the two R2 end sections have impedances of P. If an external load, RL, is simply switched to the different outputs of the cascaded π attenuator sections (Figure 8c) the load will clearly see impedances of roughly half of the correct value and so be severely mismatched. To put things right, the formula for the component values of the ladder network of Figure 8c are re-jigged as shown.

The ladder attenuator of Figure 8c is very widely used in AF and RF signal generators. Figure 9 shows the practical circuit of a fully variable 600 ohm attenuator that can be used in sine/square generators, etc. The odd resistor values (correct within 2%) can be made up by wiring pairs of resistors in series or parallel.

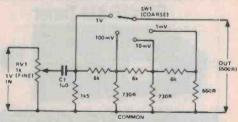



Figure 9. Practical 600R output attenuator network for a modern sine/square generator. RV1 gives fine control. SW2 gives coarse control.

KITS

ETI 567 Core-Balance Relay



\$48

ETI 256 **Humidity Meter**



ETI 599 Infra-Red **Remote Control**



\$76

Series 5000 Mosfet \$275



ETI 1477 Series 5000 Mosfet Power Amp

All parts individually available.

ETI 475 AM Tuner



\$89

ETI 329 Expanded Scale **Vehicle Ammeter**



UHF TV Converter ETI-730



ETI 1501 Negative Ion Generator


\$42



ETI 572 Digital PH Meter



S100 Prom Board



P.O.A.

Universal Relay Board ETI 257



ETI 729 UHF TV Masthead



ETI 568 Light & Sound Flash Kit



COMPONENTS SPECIAL


2716'a	\$13.50
2708's	\$7.50
2114's (450ns)	\$3.90
4116 (200ns)	\$2.90

425 HIGH STREET, NORTHCOTE 3070. MELBOURNE. PH (03) 489-8131. RITRONICS WHOLESALE PH (03) 489-7099, MAIL ORDERS PH (03) 481-1436.

ROD IRVING ELECTRONICS

425 HIGH STREET, NORTHCOTE 3070. MELBOURNE. PH (03) 489-8131

ETI 330 CAR ALARM



PRICE \$32

TI 258 MINI-DRILL CONTROL



PRICE \$8

TI 154 LOGIC PULSAR



PRICE \$11

KITS

Playmaster Graphic Analyser kit	\$99.50
EA 79SF9 Sound Flash Trigger	\$15.00
ETI 585R Ultra Sonic RX	\$15.95
ETI 585T Ultra Sonic TX	\$8.95
ETI 576 Electromyogram kit	\$89.00



ETI 147 Oct '80 Electronic Load kit parts	\$75.00
ETI 270 Tunn Hanned Heist is a se	\$22.00



EA Digital Engine Analyser Oct 80 80TM8a/10 Kit parts inc. front panel

\$44.95



EA Car Battery Voltage Monitor Oct EA kit parts	\$6.50
EA Bipolar Train Controller Nov 80 kit parts	\$26.00
EA Digital Storage CRO Adaptor Nov 80 kit parts	\$78.00
EA Light Beam Relay Nov 80 kit of parts	\$13.00
EA RŠ232 Printer Interface Nov 80 kit parts	\$15.00

SUPER SPECIAL

COMPUTER COOLING FANS 4 INCH \$19.50



For heavier items add additional postage. Extra heavy items sent Comet freight on. Prices subject to change without notice. Send 60c and SAE for free catalogues. Minimum pack and post \$1.00. Bankcard Mail Orders welcome.

Ideas for Experimenters

These pages are intended primarily as a source of ideas. As far as reasonably possible all material has been checked for feasibility, component availability etc, but the circuits have not necessarily been built and tested in our laboratory. Because of the nature of the information in this section we cannot enter into any correspondence about any of the circuits, nor can we produce constructional details.

VLF ramp generator

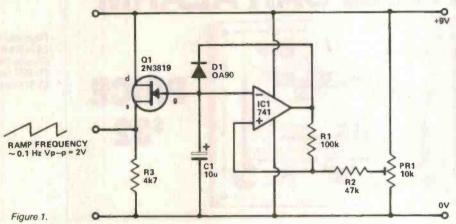
It is always satisfying to exploit the otherwise unwanted property of a device — the reverse bias current of a leaky germanium diode, in this circuit from G. Malloy of Whitby, UK.

The reverse saturation current is typically a few microamps for the OA90 and is relatively constant over 2-10 V.

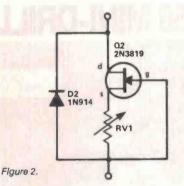
This constant current is used to linearly charge the capacitor in the relaxation oscillator built around the 741.

When the diode becomes forward biased the capacitor is rapidly discharged by the limited output current of the op-amp. Frequencies below 0.01 Hz are possible, though measures may have to be taken to improve the linearity of the ramp.

PR1 allows some degree of dc offset of the ramp, and the source follower (Q1) reduces the loading on the capacitor, which tends to degrade the ramp's linearity. For the same reason tantalum or RBLL electros (i.e. low leakage) types should be used for large values of C1. Linearity can be further improved by the use of a FET input op-amp such as the 3140.



The frequency can be made variable by using the FET constant current generator shown in Figure 2, which should replace the diode, D1. With RV1 at 100k the current will be about 30 μ A and roughly inversely proportional to RV1. This constant current generator needs a voltage of about 3 V to function well. This may require an increased power supply. However, the resulting linearity is excellent, especially with the suggested FET input op-amp.



Cheap micro music box

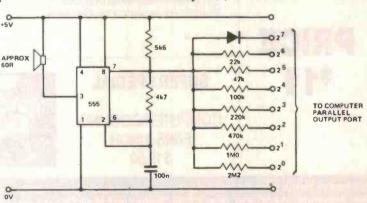
This circuit may be connected to the output port of any micro to generate musical notes over a range of about 1½ octaves. On/off control is provided by the most significant bit and the resistors provide seven-bit resolution.

Alternative on/off control methods can be used to give eight-bit resolution, e.g: by using the handshake lines, if available.

by the most significant bit and the resistors provide seven-bit resolution. If the diode is replaced by a resistor, say 10k, it will be found that below a

certain output value the voltage at pin 7 is insufficient to charge the capacitor. Thus the sound can be switched off.

The resolution is sufficient to enable values to be found corresponding to tones and semitones throughout the frequency range. Current consumption depends largely on the loudspeaker impedance and is generally low enough for power to be taken directly from the computer.



ERRATA

A rather obvious, but potentially dangerous error occurred in the circuit on the top left of page 60 ('Power Monitor') in the March Issue. It shows the mains active input connected to the earth at the output. The mains active input should instead go to the fuse. Correct your copy now. Correction slips were inserted in the majority of copies distributed.

ECTRONICS THE FUN WAY.

KITS AND COMPONENTS

NORMALLY

.65

.80

24 pin

28 pin

40 pin

JULY **SPECIALS**

JIFFY BOXES!! Now in stock

UB1	\$2.00	\$2.50	
UB2	\$3.00	\$3.75	
UB3	\$1.60	\$1.95	
UB5	\$1.20	\$1.50	
TRANSFORMERS Popular types buy now and save!!			
2155 6.3, 7.5, 8.5, 9.5, 12.6, 15V @ 1A	\$4.25	\$5.90	
2851 12.6 CT @ 150 mA	\$2.75	\$3.90	
6672 15, 17.5, 20, 24, 27.5, 30V @ 1A	\$4.95	\$7.50	

CHIPS 'N' BITS

KEYBOARO SWITCHES

Mechanism Plank key tees		.25
Blank key tops SEMICONOUCTORS:		.30
2114 static RAMS		\$2.75
2516 EPROMS		\$9.75
4001 CMOS		.25
Rectangular Leds RED	Marine mili	.20
GREEN, YEL	LOW	.25
7805 regulators (T0220)		.85
LM309K regulators (T0220)		\$1.50
BC547, BC548, BC549, BC55	7, BC558, BC559	.15
1N4004 1A diodes		.10
IC SOCKETS: SOLOER TYPE		
8 pin .20	20 pin	.50

18 pin .45 Probably THE BEST Price Around Town

14 pin

16 pin

.30

.30

"O" CONNECTORS:	PLUG	SOCKET
9 way	\$2.50	\$3.25
15 way	\$3.00	\$4,55
25 way	\$4.50	\$6.85
37 way	\$6.25	\$9.75
50 way	\$8.75	\$13.55
SION SUCKETS.		

S 100 SOCKETS:

1 off \$8.45 5 for \$37.50

INTERSIL LCO DIGITAL PANEL METER KIT:

Build your own LCD panel or multimeter with this evaluation kit. As used in EA/ETI projects, kit includes display, PCB, all components and full instructions. \$33.50

24 WAY TEXTOOL ZERO INSERTION FORCE SOCKETS:

Now in stock again these are ideal for EPROM burners 24 way GENUINE" TEXTOOL" sockets. \$14.75

SIDECUTTERS/PLIERS:

Ideal for your workshop, these XU RON tools are very popular with hobby and professionals.

XU170 side cutters \$5.50 XU475 pliers \$5.50

KIT OF THE

- *Save \$100 or more ... INSTAL YOUR OWN CAR ALARM...
 *EASY TO BUILO... RELIABLE OPERATION...
- *EXCLUSIVE... FREE WARNING DECALS WITH EVERY KIT!!!

As described in the JULY issue of ETI, this current sensing car burglar alarm has built-in EXIT-ENTRY delay, AUTO-MATIC RESET, FLASHING RED LIGHT, and is immune to transients which were the main problem on earlier alarms of this type. The APPLIED TECHNOLOGY kit includes, all components and hardware, two WARNING DECALS and full construction details including our own recommended circuit for automatic operation from the ignition switch.

PROJECT ELECTRONIC KITS:

ATO43 HEADS and TAILS: A mulitvibrator drives two LEDS. Only one remains on ... a great conversation piece. \$3.50

ATO44 TWO TONE OOOR BELL: A simple circuit based on the 555 timer... a very educational project... can be used as a doorbell or fun toy. \$4.50

ATO68 LEO OICE: An ideal party game. . . 6 LEDS are driven by a CMOS counter. Also useful for electronic games. \$5.75

ATO65 ELECTRONIC SIREN: Build this realistic siren generator. Ideal for toys, alarms and very educational. \$5.50

Note: no speaker is supplied with the ATO65 kit. If you require a good quality horn loudspeaker the C2010 is available for \$7.95 separately.

HOBBY ELECTRONICS: We also stock the full range of kits for the new ETI publication "HOBBY ELECTRONICS". See our separate advert in HOBBY ELECTRONICS for full details.

MICROPROCESSORS: APPLIED TECHNOLOGY is proud to be the leading Australian supplier of \$100 based microprocessor kits. See our advertisement elsewhere in this magazine or write for a copy of our latest catalog.



All items expected to be available and prices correct at time of going to press. Please phone confirmation price and availability.



OFFICE/SHOWROOM 1a Pattison Avenue, Waitara 2077.

PO Box 311, Hornsby 2077. Please add \$2,00 per

MAIL ORDERS TO:

bankcard Hours: 9-5 Monday to Saturday, Ph. 487 2711 order towards cost of post and packaging. AND NOW AT GOSFORD 1 Debenham Road, West Gosford (behind the Pizza Hut) 043 24 2711



ex-computer **ELECTROS** FULLY GUARANTEED TESTED

Our. OUF.. IIIE .

UF. DUF. . OUF .. 000uF. OUF...

Ouf ... 45V Ouf ... 45V Ouf ... 50V UF . . . 100UF . .

Do-it-yourself SPEAKER

Way, 25W

8 OHMS, 55Hz-18KHz Hi-Fi sound, wood-grain finish with black grille cloth.
Boxes are ready-made for easy finish in 2 hours.

SPEAKERS ONLY \$69

Sounding GREAT with an 8" woofer, a 5" mid-range and a 3" tweeter with X'overs plus wire and Innerbond and screws.



Size 27"x11}"x9" deep, Size 27"x119"x9" deep, speakers separately -WOOFER 55Hz-3KHz \$7.50 MID-RANGE 500-12K\$5.95 TWEETER 5K-1BKHz \$4.50 L-C CROSSOVER EXTRA \$7

Thousands of these speakers sold by major manufacturers to happy customers, so BUY NOW while we have stocks.

VU Meters



CROSSOVER **NETWORKS**



8 ohms, 12dB/oct. \$1 Crossover at 3,500 Hz

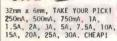
way 60W

8 ohms, 12dB/oct. Crossover at BOO Hz and 5,000 Hz GREAT VALUE AT...

HEADSHELLS

HIGH QUALITY low mass aluminium low mass aluminium 4 was \$7.50, on sale "JELCO" high grade Magnetic Cartridge with diamond stylus mounted on \$12.99

10 FUSES FOR S SAG DED



AM-FM RADIO CASSETTE -RECORDER



AC-DC, fully featured with Auto-Stop mechanism, record directly from radio to tape.\$39

20 V 40V MAINS TRANSFORMER

PT5755 popular transformer reduced 33% 20V 2.5A or 40V 1.25A output, NOW....

Illuminated scale, size 64x53x27mm, vailable, tool mounted on integrated headshell, VALUE LIMITED QUANTITY ONLY AVAILABLE

CHEAP

7401....0.22 7402 .0.22 7405 .0.42 741 504 0 34 .0.42 7406 74LS10... 74LS42... 7408. 7410. .0.64 ..0.22 74LS73... .0.47 74LS75...0.38 74LS86...0.42 74LS92...0.76 7413 0.42 7420 .0.30 74LS93...0.68 74LS151..0.64 74LS174..0.76 7430. .0.30 7432 7441. .0.55 74LS244..1.30 7473 0 40 74S00...0.68 74S373...1.30 7485. 0.68 4001.... 7486. 0.51

4001....0.34 4002....0.34 4022....0.75 7490 ..0.60 4049....0.51 74150 0.90 BT97N....1.15 9102....0.90 9305....1.00 2102PC...1.00 2102A...1.70 ...1.20 74188. 1.95 REGULATORS 78L12....0.34 79L05....0.51 2708L. 6.50 2716....15.00 21L02N...1.70 SCMP11...9.50 7805 0.90

....0.90 K...1.50

LM309K

AMAZING Free! electronics CATALOG Send today

HiFi for Cars



AM/FM STEREO CASSETTE 15W + 15W \$139

This 15 watt/channel (in 4 ohms) AM/FM Stereo Radio/Cassette mounts in-dash and features AUTO-REVERSE and fast forward and rewind controls. Usually \$179.

AM/FM STEREO RADIO CASSETTE

\$79 FERRIS

MOST POPULAR NODEL MITH FAST FORWARD, ALSO STEREO/HONO AND LOCAL/ON SWITCHES. USUALLY \$99.00

AM/FM STERED \$59 ECONOMY MODEL WITH FAST FORWARD, VOLUME, TONE CONTROLS EASY IN-DASH MOUNTING, 3 NTMS G*FEE.




8Wx2 STEREO CASS.

LOCKING FAST FORWARD AND
REWIND CONTROLS PLUS CONTINUOUS PLAY FACIL-11Y. A TOP QUALITY HIGH POWER UNIT FOR UND ER DASH MOUNTING. USUAL PRICE \$89. SAVE \$10 AM/FM PUSH-

BUTTON CAR RADIO

\$69

RADIO MITH . VE OR -VE GND, USUALLY \$75



5" SLIM-LINE TWIN-CONE SPEAKERS, 4 ohms, max. 12W, only 1" depth behind grille, were \$24.95, now \$21.50
5" SLIM-LINE 2 WAY CO-AXIAL SPEAKERS, 4 ohms, max. 25W, 1" depth behind grille, were \$45,...now \$39.90
5½" 2 WAY CO-AXIAL 4 ohms, max 15W, huge 20oz magnet, highly efficient, were \$39.95,...now \$29.50
5½" BLACK PADDED GRILLE, 4 ohms, 6 watts, now \$11.00
also avail. as dual 4/8 ohms,.........now \$13.00
4" FULL-RANGE TWIN-CONE SPEAKERS, 4 ohms, max. 25W, accounting the support of the second control of

P.O. BOX 43 CROYDON 2132

569-9797

EACH 1,000uF 25VW PCB electros.....

Great value

10 assorted trimmer capacitors, miniature......\$2 3 neon bezels, std panel etg 220-2609......\$2 1 8 way DIL (16 pin) mini switches.....\$2 18 way UIL (16 pin) min switches. \$2
100 Moles IE (socket pine, make your own. \$2
1 mono cassette tape erase head. \$2
2 RR77 germ. power trans. 40V, 15A, 15OW. \$2
4 SR7490 OR SR7473 TIL integrated circuits. \$2
10 asst. slide switches SPOT, DPOT, etc. \$2
4 2 pin din plug/socket set, (8 pieces). \$2 3 5 pin din plug/socket sets, (6 pieces)....\$2 6 3.5mm plug/socket sets, (12 pieces)......\$2 70 mast general purpose equipment knobs......\$2 1 Care to meany they but approximately 200 lif resistor assortment \$2 250 & 1, lif resistor assortment \$2 250 & 1, lif resistor assortment \$2 250 & 1 resistor resistor \$2 250 & 1 resi 50 assorted tagstraps..... 45 assorted electrolytics......\$2
20 RF/IF/OSC coils assorted.....\$2 20 NF/IF/OSC colls assorted. \$2
12 assorted switches, elider, etc. \$2
13 essorted switches, elider, etc. \$2
15 tentalue capacitors, J ea. 5 values. \$2
15 tentalue capacitors, J ea. 5 values. \$2
1 550uf - 47uf 160'W can electro. \$2
1 3300uf 63'W insulated can electro. \$2
1 (H300K 5V J 1.5 M Roterolar erg. 103. \$2
1 400V 254 stud 5CR G37D. \$2
14 "Magnewar 15ohe speaker. \$2
14 "Magnewar 15ohe speaker. \$2
15 \$2
15 \$2
15 \$2
15 \$2
15 \$2
15 \$2
15 \$2
15 \$2
15 \$2
15 \$2
15 \$2
15 \$2
15 \$2
15 \$2
15 \$2
15 \$2
15 \$2
15 \$2
15 \$2
15 \$2
15 \$2
15 \$2
15 \$2
15 \$2
15 \$2
15 \$2
15 \$2
15 \$2
15 \$2
15 \$2
15 \$2
15 \$2
15 \$2
15 \$2
15 \$2
15 \$2
15 \$2
15 \$2
15 \$2
15 \$2
15 \$2
15 \$2
15 \$2
15 \$2
15 \$2
15 \$2
15 \$2
15 \$2
15 \$2
15 \$2
15 \$2
15 \$2
15 \$2
15 \$2
15 \$2
15 \$2
15 \$2
15 \$2
15 \$2
15 \$2
15 \$2
15 \$2
15 \$2
15 \$2
15 \$2
15 \$2
15 \$2
15 \$2
15 \$2
15 \$2
15 \$2
15 \$2
15 \$2
15 \$2
15 \$2
15 \$2
15 \$2
15 \$2
15 \$2
15 \$2
15 \$2
15 \$2
15 \$2
15 \$2
15 \$2
15 \$2
15 \$2
15 \$2
15 \$2
15 \$2
15 \$2
15 \$2
15 \$2
15 \$2
15 \$2
15 \$2
15 \$2
15 \$2
15 \$2
15 \$2
15 \$2
15 \$2
15 \$2
15 \$2
15 \$2
15 \$2
15 \$2
15 \$2
15 \$2
15 \$2
15 \$2
15 \$2
15 \$2
15 \$2
15 \$2
15 \$2
15 \$2
15 \$2
15 \$2
15 \$2
15 \$2
15 \$2
15 \$2
15 \$2
15 \$2
15 \$2
15 \$2
15 \$2
15 \$2
15 \$2
15 \$2
15 \$2
15 \$2
15 \$2
15 \$2
15 \$2
15 \$2
15 \$2
15 \$2
15 \$2
15 \$2
15 \$2
15 \$2
15 \$2
15 \$2
15 \$2
15 \$2
15 \$2
15 \$2
15 \$2
15 \$2
15 \$2
15 \$2
15 \$2
15 \$2
15 \$2
15 \$2
15 \$2
15 \$2
15 \$2
15 \$2
15 \$2
15 \$2
15 \$2
15 \$2
15 \$2
15 \$2
15 \$2
15 \$2
15 \$2
15 \$2
15 \$2
15 \$2
15 \$2
15 \$2
15 \$2
15 \$2
15 \$2
15 \$2
15 \$2
15 \$2
15 \$2
15 \$2
15 \$2
15 \$2
15 \$2
15 \$2
15 \$2
15 \$2
15 \$2
15 \$2
15 \$2
15 \$2
15 \$2
15 \$2
15 \$2
15 \$2
15 \$2
15 \$2
15 \$2
15 \$2
15 \$2
15 \$2
15 \$2
15 \$2
15 \$2
15 \$2
15 \$2
15 \$2
15 \$2
15 \$2
15 \$2
15 \$2
15 \$2
15 \$2
15 \$2
15 \$2
15 \$2
15 \$2
15 \$2
15 \$2
15 \$2
15 \$2
15 \$2
15 \$2
15 \$2
15 \$2
15 \$2
15 \$2
15 \$2
15 \$2
15 \$2
15 \$2
15 \$2
15 \$2
15 \$2
15 \$2
15 \$2
15 \$2
15 \$2
15 \$2
15 \$2
15 \$2
15 \$2
15 \$2
15 \$2
15 \$2
15 \$2
15 \$2
15 \$2
15 \$2
15 \$2
15 \$2
15 \$2
15 \$2
15 \$2
15 \$2
15 \$2
15 \$2
15 \$2
15 \$2
15 \$2
15 \$2
15 \$2
15 \$2
15 \$2
15 \$2
15 \$2
15 \$2
15 \$2
15 \$2
15 \$2
15 \$2
15



12V 4c/o Siemens cradie relay, 1K coll.....ast2.50 80126 300V 3A 30W TO3 power......ea\$2.20 5 pin din to 5 pin din lead 1.3eetres....ea\$2.25 C-90 LM low noise cassette tape.....ea\$1.10
Record cleaner are, Goldring......aa\$2.95

MAD NO 2 BONANZA &
A VAST ASSORTMENT OF
GOODIES FOR A SPIRING
HOBBYISTS - AH NEW POR!

PRE-PAK electronics p/l UNITER 1a, WEST ST LEWISHA關, NSW

10" ORDER VALUE

MON to FRI, 9:00 AM - 5:30 PM SAT.9:00-5:00, SUN.10:00-4:00 OPEN 7 DAYS

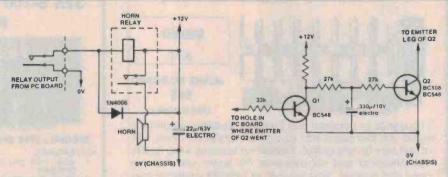
Ideas for Experimenters

ETI-084 car alarm mods

A number of readers, including the Service Manager at Dick Smith Electronics, Gary Crapp, have sent along suggested modifications for this alarm, which was published in our 'Project Electronics' book and has been

quite a popular kit.

The principal problem observed was that the alarm would reset itself after tripping and operating the vehicle's horn. There are several suggested methods of curing this. Gary Crapp suggests linking pin 4 and pin 8 on each 555 (IC1 and IC2), adding a 100n capacitor between pin 5 of IC1 and the +12 V rail and adding a 1000 uF capacitor across C1. Geoff Sinclair of Williamtown, NSW, cured it by adding. a 25 uF capacitor from pin 5 of IC2 to the 0 V rail and adding a 4u7 capacitor from pin 2 of IC1 to the 0 V rail. He also in-



creased the value of C3 to 25 uF.

Rodney Hunt of Oyster Bay, NSW, cured the resetting problem by adding a horn relay (which helps the project's onboard relay to survive longer) and a 22 uF capacitor in the circuit shown here. He also replaced C3 with a 100 uF capacitor (giving an exit delay of seven seconds). By increasing C4 to 22 uF, Rodney also increased the reset time to almost two minutes.

Entry delay can be provided in several ways, but that suggested by Rodney Hunt is the simplest we've seen. The second circuit here shows how it's done. The emitter leg of Q2 on the pc board is lifted and this circuit inserted between that leg and the hole it went into (to pin 3 of IC1). This provides an entry delay of around seven seconds. Rodney constructed the circuit addition on a piece of tagboard.

Parametric equaliser

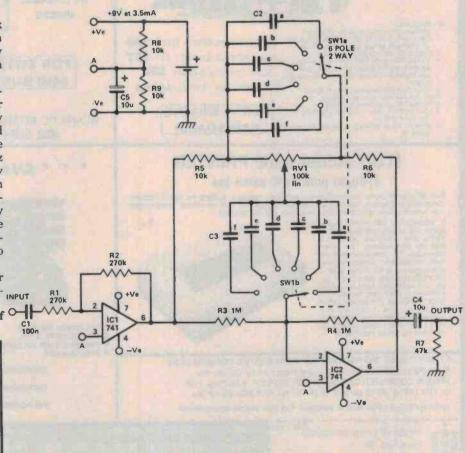
This parametric equaliser offers six bands of tone control separated by an octave in frequency, each frequency band being selected by the six-position rotary switch.

Potentiometer RV1 permits the selected frequency band to be boosted or cut by 12 dB. The filter is particularly ideal for use with a guitar to modify and enhance the tonal qualities of the instrument. For example, the 500 Hz setting with cut gives a hollow funky sound, whilst the 500 Hz setting with boost gives an overdriven valve amplifier the raunchy sound favoured by many rock guitarists, but without the unpleasant, muddy, harsh sound resulting from boosting the entire audio frequency spectrum.

Capacitor values for the filter frequencies are given in the accompany-

A neat idea from C.E. Read of Norwich, UK.

	FREQ (Hz)	C2 (pF)	C3 (pF)
a	125	47000	4700
b	250	22000	2200
C	500	12000	1200
d	1k	5600	560
e	2k	2700	270
f	4k	1500	150



HIGH STREET, NORTHCOTE 3070, MELBOURNE, VICTORIA

S100 COMPUTER PRODUCTS

16K EPROM CARD-S 100 BUSS



\$89.50 KIT

BLANK PC BOARD \$45

USES 2708's!

Thousands of personal and business systems around the world use this board with complete satisfaction. Puts 16K of software on line at ALL TIMES! Kit features a top quality soldermasked and silk-screened PC board and first run parts and sockets. Any number of EPROM locations may be disabled to avoid any memory conflicts. Fully buffered and has WAIT STATE capabilities.

OUR 450 NS 2708'S ARE \$6.95 EA. WITH PURCHASE OF KIT

ASSEMBLED AND FULLY TESTED ADD \$36

32K S-100 EPROM CARD



\$99.95

KIT **USES 2716's** Blank PC Board - \$55 ASSEMBLED & TESTED ADD S30

SPECIAL: 2716 EPROM's (450 NS) Are \$8 EA. With Above Kit.

KIT FEATURES Uses

- +5V only 2716 (2Kx8) EPROM's.
- Allows up to 32K of software on
- IEEE S-100 Compatible.
- Addressable as two independent 16K blocks
- Cromemco extended or Northstar bank select
- 6. On board wait state circuitry if
- needed. Any or all EPROM locations can
- be disabled.
 Double sided PC board, soldermasked, silk-screened.
- Gold plated contact fingers.
 Unselected EPROM 10 automatically powered down for low power.
 Fully buffered and bypassed.
- Easy and quick to assemble

16K STATIC RAM KIT-S 100 BUSS

KIT \$189 A&T \$219



KIT FEATURES

- Addressable as four separate 4K Blocks
 Addressable as four separate 4K Blocks
 ON BOARD BANK SELECT circuitry (Cromern-co Standard) Allows up to 512K on line
 Uses 2114 (450NS) 4K Static Rams
 ON BOARD SELECTABLE WAIT STATES
 Double sided PC Board with solder mask and slik screened layout Gold plated contact

- fingers
 6 All address and data lines fully buffered
 7 Kit includes ALL parts and sockets
 8 PHANTOM is jumpered to Piln 67
 9 LOW POWER under 1.5 amps TYPICAL from
 the +8 Volt Buss
 10 Blank PC Board can be populated as any multiple of 4K

BLANK PC BOARD W/DATA \$49 LOW PROFILE SOCKET SET \$22

SUPPORT ICS & CAPS \$29 ASSEMBLED & TESTED-ADD \$30

OUR #1 SELLING


RAM BOARD!

16K STATIC RAM SS-50 BUSS

PRICE CUT!

\$199 KIT A&T \$219

FULLY STATIC AT DYNAMIC PRICES



FOR SWTPC 6800 BUSS!

KIT FEATURES

- Addressable on 16K Boundaries Uses 2114 Static Ram
- Runs at Full Speed
- Double sided PC Board Solder mask and silk screened layout Gold fingers
 All Parts and Sockets included
- 6 Low Power Under 1.5 Amps Typical

BLANK PC BOARD -\$45 COMPLETE SOCKET SET -\$22 SUPPORT IC'S AND CAPS - \$45

ITOH Model 8300 PRINTER

\$790.00 plus 15% sales tax

This 80-column printer provided qulet operation, making it suitable for use in offices, classrooms and homes. Specifications include 125cps, 60 lines per minute, paper loading from bottom or rear and Centronics-compatible, parallel interface.

A bidirectional dot matrix impact printer with a print head designed for 100% duty operation, assuring a print life that exceeds 100 million characters. The precision sprocketcharacters. The precision sprocket-feed mechanism permits printing forms from 4½ to 9½ inches wide. A 96 ASCII character set prints in up-per and lowercase with the added captability of producing double-width fonts in unit provides preprogram-med/programmable tab positions, top of form and bottom of form for complete formatting capabilities.



ETI636 7 SLOT MOTHERBOARD WITH ACTIVE TERMINATION

Kit of Parts \$89.00. Assembled and tested \$115.00, inc tax RITRON COMPUTER GRADE POWER SUPPLY: +5V Reg, 10A ± 16V Unreg. Kit of parts \$79.95 inc tax A&T \$99.95 inc tax

Write for list of other power supplies. Tax free prices also available

AVAILABLE AGAIN



- 16K Dynamic Ram Board
- Fully Expandable to 64K
- Assembled, tested and guaranteed
- \$100 Compatible

16K Dynamic RAM Board assembled and tested: Special \$269 plus tax (2mHz), \$299 plus tax (4mHz) This must be the best offer available on quality tested dynamic RAM boards

32K Assembled and tested

\$309 plus tax (2mHz) S339 plus tax (4mHz) S349 plus tax (2mHz)

48K Assembled and tested 64K Assembled and tested

S379 plus tax (4mHz) S389 plus tax (2mHz) \$419 plus tax (4mHz)

General enquiries (03) 489-8131, Mail order enquiries (03) 481-1436. Ritronics Wholesale (03) 489-7099.

Bankcard Mail Orders Welcome Please debit my Bankcard ETI 7/81 Bankcard No. **Expiry Date** Name Signature

Prices current till August 15, 1981. Heavier items add additional postage. Extra heavy items sent Comet freight on. Prices subject to change without notice. Send 60c and SAE for free catalogues. MAIL ORDERS PO BOX 135, NORTHCOTE, Vic 3070. Minimum pack and post \$1. Telex AA 38897.



Dear Sir,

I am in the process of constructing the ETI-475 AM tuner. I would like to be able to switch the whistle filter in and out of circuit. Could you suggest (with a circuit) how to do this please? Also, I have heard of "stereo" adaptors being used on AM tuners and TV sound. Have you any information on these, and could you run a project on one of these, please, for the "poor" country listeners?

Thanks for the article on the Negative Ion Generator. I am building several of these at the moment although mine are straight from the mains (similar to the Aironic — courtesy DSE!) at a cost of about \$20 each. I had held off buying the parts, until your article appeared. Don't worry — I was an electrician earlier on in the piece and still intend to buy ETI for a long time yet!

Many thanks also for the article on the Portable Core-Balance Relay — I have waited a long time for this project and wish I had had one on several occasions in the past. At well under half the price of a commercial unit it has to be a winner!

Now for the most useless idea of the year for a computer (not fit even for DREGS)! The bane of many commercial TV station watchers (this includes some ETI readers) are the commercial breaks. The affluent have their remote handheld control and can immediately and easily censor at least the sound.

My suggestion:

As ads are repetitious (subtle brainwashing), it should be possible to develop software to cover every ad on TV. With a home computer thus suitably armed, within a short time of each ad commencing it will take the appropriate action (e.g. turn over to AM or FM music etc) and then revert back to TV sound at the end of the ads. We have the technology, all that is needed now is someone with the knowledge, and time to waste on developing software to do this. This problem has bugged me for many years and perhaps the end is in sight!

On a more serious note, as there are now various colour LEDs available (red, yellow, orange, green), I would like to see a project on a Power Point Safety Tester. The commercial type uses NE-2s. It should be possible to build one into a side entry three pin plugtop (HPM 106 or Clipsal 418) and plug the entry hole. The "hinged" flap could be drilled easily and

the LEDs glued into place. A suitable chart could be arranged showing the various possibilities and faults.

Anyway, congratulations on a bumper tenth birthday issue of ETI and I hope there will be some more competitions this year. You will have to make them a little harder — too many people are getting all the answers correct, particularly those city people with the big libraries!

Brian Connors Gunnedah NSW.

Thanks for the complimentary remarks about our April issue, Brian, we hope you find many following issues just as stimulating and useful.

With regard to the whistle filter in the ETI-475 Quality AM Tuner (Sept. '80 issue), a simple switch connected in parallel with L3 should suffice. The switch could be mounted on the front panel of the unit and connected to L3 via either a short length of shielded cable or tightly-twisted pair made from hookup wire. Any slight effect on the tuning can be compensated for with the adjuster in L3.

We don't recommend operating the Negative Ion Generator high voltage board direct from the mains. It is dangerous and the output voltage is too low for effective operation of the emitting head

Now, as for the 'ad-killing computer'—firstly, there are those that would not share your opinions about advertisements (nuff said!) and secondly, what you're asking is a tall order indeed involving lots of fast memory. Would you be prepared to pay the enormous cost of such a device for the (to you) peace of mind? There is a simpler way, but the ad-killing is done by you. The ETI-599 Infrared Remote Control Unit can be arranged such that its output relay turns off the TV set's audio, rather than switching the mains to the unit's output socket

Your suggestion concerning a power point safety tester is a good one — keep your eyes peeled. As for contests, it seems the harder they are, the more readers like them! We've a great contest this issue with a Radofin 'Adam 180' Teletext adaptor as a prize. Sharpen your wits!

Roger Harrison Editor Dear Roger,

Just a brief note of praise from an overseas traveller. As a subscriber to ETI back in Canada, I was quite pleased to see my favourite electronics magazine (I reckon the best!) in various Australian newsagencies. In your April '81 edition, I was quite surprised to discover, though, that the Australian ETI edition was the 'parent' of several international versions. including the Canadian one. So much for North American snobbery! I must say that ETI's ten years in Australia have produced a high quality, comprehensive and thoughtful magazine for electronics enthusiasts. Indeed, in comparison, Canada's ETI, and it would seem its retail electronics industry in general, are growing infants. There is so much more readily available to the enthusiast in

Keep up the fine work! I just might break down, ignore the exchange rate (ouch!), and subscribe to both editions!! All the best.

David Finley Willowdale, Ont., Canada

Dear Sir,

I have read ETI from its very first issue, not missing one. I also have read your competition for almost two decades. In case it has escaped your attention, they are now featuring a surprising number of projects which are repeats of projects previously published by them, albeit with the occasional update in the face of new technology. The high standard of originality and independence of your magazine is thus illuminated even more clearly. I congratulate you.

'Loyal Reader'

Well, thank you, L.R. — but we're not entirely faultless, either. In the two years between April 1979 and April 1981 we published a total of 95 projects (not counting items such as 'Short Circuits'). A total of six were repeats, generally of projects four years old or more. We'll try and do better in the next two years.

Roger Harrison Editor

THE AFFORDABLE HOME COMPUTER



When the System 80 was first introduced to Australia, the response was overwhelming! The Computer World was ASTONISHED at the QUALITY, as well as the PRICE. In fact, the System 80 has more features than the TRS-80, but with a price tag that is substantially less!

Microsoft's Level II BASIC and 16K Memory.

Another reason for all the commotion is that the System 80 uses the same, easy to learn, LEVEL II BASIC language that the TRS-80 uses! What does this mean? It means that the System 80 can run most of the 1000's of programs that have been written for the TRS-80 Level II, 16K computer! This means that you have scores of games, educational programs, business programs, simulations etc, that can be used with the System 80.

The System 80 is Expandable!

Your System 80 is ready to grow with your needs. The S-100 Expansion Interface enables lots of other "goodies" to be interfaced to the System 80. For example, you can control up to 4 disk drives, there is a full Centronics-type parallel printer port, RS-232C serial communications port plus two vacant S-100 card sockets. All of this for \$499 (X-4010) plus if you want further RAM memory you can get a 16K card for only \$199 (X-4016) which has provision for a further 16K to be added for only \$59.95 (X-1186).

IS NOW ON SALE

Comparison Chart Parameter Syst. 80 TRS-80

CPU Type	Z-80	Z-80
Speed	1.7MHz	1.7MHz
S-100 Compatible (with expan-	Yes	No
sion unit).		
RAM (basic computer)	16K	16K
Built-In Cassette Recorder	Yes	No
Built-In Video RF Modulator	Yes	No
Capacity of BASIC ROM	12K	12K
Cassette Recorder Ports (basic machine)	2	1
Motor Control for Cassette Recorders.	Yes(2)	Yes(1)

Cost of basic unit with 16K RAM, video monitor \$899.50* \$1169 & cassette recorder *

* The Basic System 80 costs only \$750. As this computer can connect direct to your TV set a video monitor, as a separate entity, is not required: making the saving on TRS-80 prices even greater!

WHY SPEND MORE AND GET LESS! SYSTEM 80 - THE AFFORDABLE COMPUTER....

Also available for the System 80: Disk Drives (X-3230 for \$379); Printers from \$495 (X-3252) to \$1995 (X-3265); Light pen (X-3645 at \$9.95); Add sound to your computer with "Sound Off", X-3648 at \$14.50 plus a host of cassette based software from system utilities to games – a full support of peripherals for your System 80.

Save Money! Use your own Television!

The System 80 has a built in RF modulator so you can use your black and white or color TV for a VIDEO MONITOR! A simple hook-up to your television's antenna socket.

Here's what you get:

The System 80 microcomputer with 16,000 characters of "In Computer Memory", Microsoft's Level II BASIC (built into the computer), a cassette player for storing or retrieving programs or data (cassette player is built into the computer!), an RF modulator for connecting the System 80 to your TV set (can also be connected directly to a video monitor, see our X-1196 @ \$149.50), complete instruction manual, learning manual and owners manual so you can begin to write programs straight away, plus a demonstration cassette with 5 programs (Cost Analysis, Graphics, Statistics, Biorhythm, and Star War).

ORDER TODAY!

4K RAM Cat. X-4003

\$695

16K RAM Cat. X-4005

\$750

DICK SMITH ELECTRONICS





See our other advertisements in this publication for address details, phone numbers, post and packing etc.

DSE YES AD

Shoparound

THIS PAGE is to assist readers in the continual search for components, kits and printed circuit boards for ETI projects. If you are looking for a particular component or project — check with our advertisers if it is not mentioned here.

ETI-330 car alarm

We understand that this project will be widely stocked as a kit. In Melbourne, try the following suppliers: All Electronic Components and Rod Irving Electronics. In Sydney: Electronic Agencies and Jaycar. Dick Smith Electronics will also be stocking this project, to replace our older unit, the ETI-084.

In addition, quite a few suppliers have indicated they will be stocking the pc board and will have the other components available off the shelf. In Melbourne, try Ellistronics, Magraths and Tasman Electronics. In Sydney, try Radio Despatch Service and Dave Ryall Electronics. West Australian readers should try Altronics in Perth.

If you're looking for automotive cable to wire the alarm into your vehicle, most motor accessory shops carry it so you shouldn't find it difficult to obtain.

The LM394H (IC1) was in short supply at the end of May, as we went to press, but the local National Semiconductor distributor, Semtech, advised us they were expecting stocks of the LM394C to arrive before the end of June, so constructors should be able to obtain this device by the time this issue goes on sale.

ETI-258 mini-drill controller

This project uses mostly off-the-shelf components and constructors should have little difficulty obtaining them. The electrolytic capacitor, C1, may be either 2200μ or 2500μ, so long as it's a pc-mounting type. The three-terminal regulator, IC1, may be either a 7805 or LM340T/5. The heatsink we attached to this IC was a type 342-1PP from the American AHAMtor range, sold here by Stewart Electronics, 44 Stafford St, Huntingdale 3166 Vic. It costs about \$1. Any similar heatsink that can dissipate a few watts should suffice — even a piece of aluminium sheet.

You haven't got a mini-drill but you've seen the project and think it's a good idea to get one? Well, mini-drills may be purchased from Dick Smith

stores, David Reid Electronics (Sydney), Radio Parts (Melbourne), Magraths (Melbourne), Altronics (Perth) and many hobby and craft suppliers.

Plugpacks suitable for powering this project are widely obtainable. The ac output types are generally rated at 12 Vac, 200 mA or 500 mA output (e.g. Dick Smith model M-9555). Ferguson Transformers market an ac output plugpack-style bell transformer (for doorbells, alarms, etc) rated at 8 Vac, 1 A, and this too would be suitable. If you discard the input rectifier (diodes D1 to D4) then the project can be powered from a 12 Vdc output plugpack rated to deliver 200 mA or more.

ETI-154 logic probe

This project uses parts which should be widely available, with the exception, perhaps, of the tiny seven-segment display the author used in his prototype. To fit inside the Ball Liner pen barrel as described, you'll need a display such as those used in pocket calculators. These are often available as 'surplus' items try Pre-Pak Electronics or Sheridan Electronics. If you don't wish to cram the project into a pen barrel, then a probe housing such as the Jabel PH3 would probably suit you. These can be obtained with a clear plastic barrel so that the LED mode indicator display can be viewed through it. There is considerably more room inside these probe housings than in a pen barrel and a conventional seven-segment LED display may be easily fitted. Jabel probe housings are marketed by Watkin Wynne, 32 Falcon St, Crows Nest NSW 2065. (02)43-2107. Radio Despatch Service in Sydney stock them.

NEW! NEW! NEW!

Next month Sheridan Electronics returns to 'the fold' (pardon the pun) with an 8-page catalogue of goodies which you should find inserted in your issue of ETI. Sheridan specialise in components you'll usually find hard to get elsewhere, apart from stocking a range of the more common components. Check next month's issue for your catalogue to see what they have to offer.

Melbourne readers who live east of the metropolis will no doubt be pleased to learn that a new electronics store has opened in Dandenong. Robtronics is the name and you'll find it at 295 Thomas

St, Dandenong. The proprietor, Robert Kloestor, had always felt there was a need for an electronics store in the Dandenong area, so a few months ago he purchased a stock of surplus electronic components and also became a Dick Smith 'reseller'. Keen enthusiasts will find items such as surplus valves and radio equipment in the store, along with a range of Dick Smith kits and components. If you want to check if Robtronics stock a particular item you can phone Robert Kloester on 791-2900.

On this page back in our February issue, we announced the availability of the British ILP series of audio modules, which are sold here by Electromark of 40 Barry Ave, Mortdale NSW 2223. Electromark advise that the latest module in the series, a summing amplifier, is now available. Designated model HY7, this module is designed for audio mixing applications. Eight inputs are provided, each of which has unity voltage gain. Frequency response is quoted as 15 Hz to 50 kHz (+0, -3 dB) at 500 mV output and signal to noise ratio greater than 80 dB. Distortion is given as 0.005%, maximum output as 7 V RMS into a 2k load and current consumption as 5 mA from each supply rail (±15 V). The module measures 45 x 50 x 20 mm (including the connector) and weighs 65 grams. Contact Electromark for further information.




NEW!

"THE BIG BOARD"

OEM - INDUSTRIAL - BUSINESS - SCIENTIFIC

SINGLE BOARD COMPUTER KIT!





THE FERGUSON PROJECT: Three years in the works, and maybe too good to be true. A tribute to hard headed, no compromise, high performance. American engineering! The Big Board gives you all the most needed computing features on one board at a very reasonable cost. The Big Board was designed from scratch to run the latest version of CP/M*. Just imagine all the off-the-shelf software that can be run on the Big Board without any modifications needed! Take a Big Board, add a couple of 8 inch disc drives, power supply, and an enclosure; and you have a total Business System for about 1/3 the cost you might expect to pay.

\$695 . 00 (64K KIT BASIC 1/0)

SIZE: 8% x 13% IN.
SAME AS AN 8 IN. DRIVE.
REQUIRES: -5V @ 3 AMPS
-- 12V @ .5 AMPS.

64K RAM

Uses Industry standard 4116 RAM'S. All 64K is available to the user, our VIDEO and EPROM sections do not make holes in system RAM. Also, very special care was taken in the RAM array PC layout to eliminate potential noise and giltches.

Z-80 CPU

Running at 2.5 MHZ. Handles all 4116 RAM refresh and supports Mode 2 INTERUPTS. Fully buffered and runs 8080 software

SERIAL I/O (OPTIONAL)

Full 2 channels using the Z80 SIO and the SMC 8116 Baud Rate Generator. FULL RS232! For synchronous or asynchronous communication. In synchronous mode, the clocks can be transmitted or received by a modern. Both channals can be set up for either data-communication or data-terminals. Supports mode 2 Int. Price for all parts and connectors: \$95

BASIC I/O

Consists of a separate parallel port (Z80 PiO) for use with an ASCII encoded keyboard for input. Output would be on the 80 x 24 Video Display.

24 x 80 CHARACTER VIDEO

With a crisp, Ilicker-free display that looks extremely sharp even on small monitors. Hardware scroll and full cursor control. Composite video or split video and sync. Character set is supplied on a 2716 style ROM, making customized fonts easy. Sync pulses can be any desired length or polarity. Video may be inverted or true.

FLOPPY DISC CONTROLLER

Uses WD1771 controller chip with a TTL Data Separator for enhanced reliability. IBM 3740 compatible. Supports up to four 8 inch disc drives. Directly compatible with standard Shugart drives such as the \$A800 or \$A801. Drives can be configured for remote AC off-on. Runs CP/M* 2.2.

FOUR PORT PARALLEL I/O (OPTIONAL)

Uses Z-80 PIO. Full 16 bits, fully buffered, bi-directional. User selectable hand shake polarity. Set of all parts and connectors for parallel I/O: \$45

REAL TIME CLOCK (OPTIONAL)

Uses Z-80 CTC. Can be configured as a Counter on Real Time Clock. Set of all parts: \$25

PFM 3.0 2K SYSTEM MONITOR

FEATURES: (Remember, all this on one board!)

The real power of the Big Board lies in its PFM 3.0 on board monitor. PFM commands include: Dump Memory, Boot CP/M*, Copy, Examine, Fill Memory, Test Memory, Go To, Read and Write I/O Ports, Disc Read (Drive, Track, Sector), and Search. PFM occupies one of the four 2716 EPROM locations provided. It does not occupy any of the 64K of system RAM!

CP/M° 2.2 FOR BIG BOARD

The popular CP/M* D.O.S. modified by MICRONIX SYSTEMS to run on Big Board is available for \$150.00.

TERMS CASH CHEQUE OR BANKCARD (MIN \$100 DEP)

ALL PRICES PLUS TAX IF APP

REGISTERED PACK & POST \$5.00



RITRONICS WHOLESALE

425 High Street, Northcote, VIC. Phone (03) 481-1923, 489-7099.

PO Box 235. Telex AA 38897.
Copy of manual and assembly instructions \$15. Refundable on purchase of board. Photocopy exchanged for original. Delivery ex stock.

	Bankcard	Mail	Orders	Welcome
--	----------	------	--------	---------

Please debit my Bankcard
Bankcard No

Expiry Date

Signature ETI 7/81

FREEIFREE!

Send for free list of low cost New Zealand designed kits, innovations, novelties and circuit books, including details of our remarkable new "HUG" microprocessor kit. Complete with 7K on board memory, full colour and expansion facilities. 1K Tiny Basic and all sorts of back-up software available.

Please PRINT your name and mailing address in the centre of a blank piece of paper and send to:

KIT PARTS (AUSTRALIA) PTY. LTD., Private Bag, Noosa Heads, QLD. 4567.

Morrow Disk Systems with CP/M 2.2, Bas		Z-80 4mhz CPU		S-100 Board	is.		299
& Disk Jockey Double Density Controlle	er		4 mhz Static I	Ranı f	rom	5	555
Single Sided 1 Drive 600 Kilobyte	\$ 1,250	64K 4mhz Dynai				5	649
Single Sided 2 Drive 1200 Kilobyte	\$ 2,100	5" & 8" 2D Dis	k Controller	+ CP/M 2.2		5	450
10 Mbute Hard Disk	\$ 4,300	TRS-80 to S-10	O Interfaces	f	rom	5	125
26 Mbyte Hard Disk	\$ 5,100	12 Slot Mother	board Complete	e		5	130
to raget rate sien		12 slot Mainfr				5	499
Nec Spinwriter 55 Characters/second	from \$ 3,000	4 Parallel Por				5	250
Archives Business Computer	from \$ 6,250	4 Serial Port				5	315
YE-Data Double Sided 1.2 mb 8" Drive	\$ 725	2 Serial + 2 P	arallel Port	Board		2	325
Itoh Dot Matrix Printer	from \$ 800					_	000
SSM S-100 Music Synthesiser Board	from \$ 250	Word Star	\$ 445	FMS-80		2	900
SSM VB3 80x24/48 Memory Mapped Video	from \$ 425	Mail Merge	\$ 145	BT-80		3	250 900
Delta Double Density Disk Controller	\$ 325	Both	\$ 575		from	\$	130
Micromation Doubler Disk Controller +	CP/H \$ 300	Super Sort I		Zsid Pascal M		3	225
Corvus 10 Mbyte Hard Disk	\$ 5,500	Super Sort II	\$ 175	S-Basic		0	250
Corvus 20 Mbyte Hard Disk	\$ 6,650	Word Master	\$ 145 \$ 325	MP/M		5	250
Corvus Constellation	\$ 775	Data Star				3	-270
All prices are plus Sales Ta	ix if applicable	and subject to t	mange without	notice.			

PO.BOX 13 CLAYFIELD QLD 4011

SERVICES COMPUTER **EPROM PROGRAMMER**

DIRECT SS-50 OR TTL PARALLEL INTERFACE DRIVEN

 Can be used with almost ANY MICRO system. PROGRAMS TMS 2708, 2716, 2516, 2532, 2564; INTEL 2716, 2732, 2764; MCM 2716, 2732, 68764 or equivalents.

On Board 26v (Vpp) Programming Voltage generation.
Vpp ACTIVE warning LED.
professional quality zero Insertion Force 28 pin EPROM socket.
On Board DIP SWITCH selection of EPROM type. • Fast Programming — typically 115 seconds for complete 2516. • HIGH QUALITY glass, double sided, solder masked PCB. SS-50 DRIVEN

Single Card plugs directly into SS-50 30 way I/O slots.

Extended Board Height allows easy EPROM handling.

On Board PIA — "A" PORT FULLY USER AVAILABLE via ribbon cable connector. JUMPER FIELD allows any User Defined Pinout for PIA — "A".

TTL PARALLEL INTERFACE DRIVEN

Requires ONLY 1 I/O PORT (8 data, 2 control lines) to drive it. Interface Circuits extended via Ribbon Cable Connector. JUMPER FIELD allows any User Defined Interface Pinout.

• Power Supply: NEP-3 accepts REG. or UNREG. DC, or AC power.**

NEP-3 RELOCATABLE Software (ERASE CHECK, BLOW, VERIFY, READ) in 2708 or 2516 EPROM for 6800 users — this module handles ALL the above EPROMS and will Run Anywhere in Memory at system speeds up to 2MHz. STEP by STEP Parallel Interface operating instructions available for non 6800 users.

EFHOVIS and Will Hull Ally Where the trees of the	you on the same
Bare PCB & Documentation (NEP-3)	\$47°
Bare PUB & DOCUMENTATION (NED 3/AS)	\$147*
Fully Ass & Test — SS-50 (NEP-3/AS)	\$147
Fully Ass & Test TTL Interface (NEP-3/AP)	
Parallel Interface Operating Instructions	\$9*
(Write your own driver software) (NEP-3/D)	\$24
Software — 2708 (NEP-3/8), 2516 (NEP-3/16)	
Reg. Post & Pack (AUST) \$4	*Plus 15 percent Sales Tax

**Requires only +5v Reg OR +9v Unreg OR 6v AC when used with single +5v supply EPROMS.

NUTEK SALES P.O. BOX 95 EASTWOOD N.S.W. 2122

PH.(07) 262 2911

How many of these kids are equipped for the electronic world of tomorrow?



This century has seen remarkable advances in electronics. Advances which are now a part of every day living. As this continues into the next century, there will be the need for more education in electronics. A good basic knowledge of electronics is essential for those children who are to become our future technicians, programmers and so on. Without this knowledge, your child could be left in the dark, perhaps without a future career.
You can give your kids a head start in electronics;

knowledge which is essential to the future of your

DICK SMITH'S FUN WAY INTO ELECTRONICS

can provide that essential knowledge-& what's more it's FUN! Give your child a start for \$4.95

Funway Vol 1 Contains useful & educational projects. Cat. B-2600 \$195

Great kits from **FUNWAY VOL 1** Has all you need to make any of the projects descibed in Volume 1 Projects 1-10 \$690 Cat. K-2600

FUNWAY VOL 2 kits from only &

DICK

SMITH'S

educational

Cat. B-2610

Funway Vol 2.

Increase your knowledge. Fun &

Build many tascinating & worthwhile projects. There are many to choose

> Drop in today & pick up your FREE kit catalogue for more details!

DICK SMIT **Electronics**



SEE OUR OTHER ADS FOR FULL ADDRESS DETAILS

BUMUNIBATIONS

ARRL books: mail order from ETI

A selection of popular and useful publications put out by the American Radio Relay League are now available mail order direct from ETI.

The selection includes: A presentations from QST magazine. Course In Radio Fundamentals, Antenna Anthology, The ARRL Antenna Book, The ARRL Electronics Data Book, The Basic Book of Ham Radio and the ARRL Amateur Radio Map of the World.

A Course In Radio Fundamentals, by George Grammer, is recommended reading for anyone studying for their amateur licence, be it Novice, Limited or Full. In fact, it's a very good reference text for any enthusiastic hobbyist. The book has 26 chapters covering everything from the Electronic Field to RF Amplification. A variety of experiments are included along with problems and answers. The book has 180 pages and costs \$7.00.

Solid State Basics takes you from simple solid state theory right through to circuit design, including practical examples you can build. The book is an anthology of the very popular series published in QST, edited by Doug DeMaw and Jay Rusgrove; 160 pages, \$6.75.

The ARRL Antenna Anthology and the ARRL Antenna Book must be the two best-known practical 'reference' works on the subject of antennas. The Antenna Anthology is a compilation of the best of recent HF antenna articles and theory


It runs to 152 pages and costs just Solid State Basics, The ARRL \$7.00. The Antenna Book is a solid text covering everything from wave propagation to antenna construction and RF measurements. This updated edition of a famous text runs to 336 pages and costs \$8.75.

The ARRL Electronics Data Book is a must for every experimenter's shelf, workshop library or enthusiast's bench. Its 10 chapters cover maths aids and tables, time and frequency, transformers, LCR networks, filter designs, antennas, etc, and a useful potpourri of data. It's 128 pages long and only \$6.75.

The Basic Book of Ham Radio is just what it says. If you want to know what the hobby's all about, or want to let a budding enthusiast know, this book is just the thing. Only

The ARRL World Map is a modiazimuthal equidistant projection showing countries, call areas, time zones, ITU divisions, etc. This huge map would be a valuable addition to any shack, \$6.75.

Postage is \$1.35 for one to four items, \$2.70 for five items or more. You may order them from ETI Book Sales, 4th Floor, 15 Boundary St, Rushcutters Bay NSW 2011. You should allow up to four weeks for delivery.









Sky Ace receiver available again

GFS Electronic Imports of Melbourne recently announced that they now have stocks again of the airband receiver, Sky Ace Model R-517.

The Sky Ace is small and sturdily constructed, giving coverage of the airband from 108-136 MHz using both a main or fine tuning control, and has up to three crystal-locked channels.

This receiver is designed for use by both amateur and professional pilots, but could be just as useful to anyone interested in monitoring aircraft communications.

Price of the Sky Ace is \$109 plus \$4 postage; standard frequency crystals are \$8 each, with special frequency crystals at \$20 each.

Further information may be obtained from GFS Electronic Imports, 15 McKeon Rd, Mitcham Vic. 3132. (03)873-3939.



Digital storage RF spectrum analyser

Bringing digital storage capabilities to the most widely used frequency ranges in the RF spectrum, Tektronix recently introduced the 7L14 Spectrum Analyser.

The 7L14 will be of special importance to operators using the HF. VHF and UHF bands, and has been designed to meet the needs of user groups such as broadcast stations (AM, FM and TV), military communications, CATV companies, and utility companies (specifically firms and agencies that use two-way

The 7L14 is claimed to have a longer lifetime and lower operating costs, resulting from the use of a standard P31 Phosphor CRT in place of the storage CRT.

The 7L14 provides frequency coverage from 10 kHz to 1800 MHz.

Other features include a built-in limiter to protect the first mixer; 70 dB on-screen dynamic range, spurious free; minus 130 dBm sensitivity, with 30 Hz resolution; CRT readout of control settings; four-to-one shape factor resolution filters; tracking generator and counter options; and a display mainframe compatible with more than 25 different 7000 Series plug-

More information can be obtained from Tektronix Australia Pty Ltd. 80 Waterloo Rd, North Ryde NSW 2113. (02) 888-7066.

VIDEO TAPE RECORDER OWNERS VIDEO TAPE RECORDER BUYERS

Membership Privileges Include:

Free Catalogue

Video Tape Network members will receive a free catalogue which will include one of the largest selections of Video Tape Cassettes in Australia.

This huge range of films will include: New Hollywood releases, sports, education, adult entertainment, children's films, and a new range of special offerings on cassettes and important video events that will be exclusive to the Video Tape Network group and will not be available anywhere else in Australia. This catalogue will also offer a wide variety of accessories for your video tape recorder that are not presently widely available in Australia.

A regular update of this catalogue will be despatched to members which will include special offers in blank cassettes, new film releases and special equipment purchase offers in such items as large screen televisions and portable video tape recorder cameras — all at very special prices.

Free Newsletter

A Video Tape Network newsletter will be sent to members free on a regular basis to keep you informed of new product releases, technical tips for your video tape recorder, special product offers, government decisions which may affect you, information on such issues as satellite TV and the use of home computers with your video tape recorder and other Video Tape Network services as they become available.

Free Search Service

If you are looking for a particular movie title or have a general interest in a certain area, contact us and the Video Tape Network will do its best to help you find the video cassette you are looking for.



Let us help you get the most out of owning a video tape recorder. Joining the Video Tape Network is the easy way to do it from the comfort of your home. There are numerous benefits for members of the Video Tape Network.

Members' Annual Convention

A National Annual Convention will be held for members complete with guest speakers and demonstrations of the latest in electronic products for the home.

No Risk - No Obligations

Under no circumstances are you ever obligated to purchase any item; absolutely no product will ever be sent to you unless you specifically order it.

Special Offer — Act Now — Save \$20

As a limited offer for new members who pay \$10 now, the Video Tape Network will offer you:

 One year's membership (normally \$20) and
 A package of Tape Tracker Indexes which allow you to keep track of what is recorded on your

own video tapes (normally \$10).

This is a combined value of \$30 for only \$10. Act now. Just fill in the coupon below and mail it today or call us on Melbourne (03) 329 7998.

lenciose \$10.	Please accept me as a member at once.	I think the Video Tape Network is a great idea.
	nper a	vork i
	at onc	sagr
	e.	eat in
		dea.

Send to: VIDEO TAPE NETWORK

Phone No

(a division of Video Corp of America Pty Ltd)

338 Queen Street
MELBOURNE VIC 3000
Ph: (03) 329 7998

I am not interested in joining VTN now but please add my name to your mailing list for future information.

COMPUTING TOD

New computer magazine for non-experts

June saw the launch of a new computer magazine boasting that it's written in "... an amazing new language. English"!

Published by the Scientific Publishing Division of Modern Magazines (publishers of ETI), it is called 'COMDEC Business Computer Magazine'. The June issue is the 1981/82 Yearbook, which will be followed by regular issues throughout the year.

The magazine is written for people who have to make decisions about computers but who don't understand the difference between a floppy disk and a mini-floppy, ROM and RAM, byte and kilobyte.

The first issue contains a dozen articles on everything Purchasing Your First Small Business Computer' through 'Approaching Word Processing: A Beginners' Guide', 'Computer Crime...', 'Negotiating A Computer Contract' to 'Office Applications For Housley of Housley Computer Graphics'.

In addition, Comdec contains a of microcomputers, minicomputers, terminals, word processors, micrographics and Technology. specialists. Articles have been as Roger Davis of Liveware, Trevor available at all newsagents.

Communications, Tim King of 3M's Micrographics Division and Kevin directory section listing major Fitzgerald, the Executive Director of the Computer Abuse Research Bureau at the Caulfield Institute of

The 1981/82 Yearbook runs to written by such industry luminaries 180 pages and costs \$4.95,

Understanding and using computer graphics

This is the title of an extremely successful seminar, already held for several years in Europe and the US, which will be held in Sydney this year from July 15-17.

The seminar is designed to make and evaluation techniques. the full usage and benefits of computer graphics known to both Hong Kong from July 8-10 this year. potential and current users. It covers For further information or to mercially available user stations, (01)486-8377; hard copy, software, applications (FANDS G).

The seminar will also be held in

an explanation of graphics, their register, contact Frost & Sullivan use, Justification, and systems; Ltd, 104-112 Marylebone Lane, explains CRT, input devices, com- London W1M 5FU, England. telex 261671

Dicker Data Projects have successfully applied for a tender to supply the Navy with 17 Vector Graphics systems for use at the Naval College, Jervis Bay.

systems will be used to train young including global search and replace, naval officers in programming. The block move and horizontal scrolling. other three will be used for a library catalogue system.

A 3030 system is being pur- year. chased for mass storage, incorpowith a capacity of 32 megabytes.

memory using the Z80A CPU. Two applications as the Western floppy disk drives will be used, Australian Education Department, giving a storage capacity of 630K.

The CP/M operating system is to different small businesses. be supplied with the machines, SCOPE, a full-screen editor with out Australia.

Fourteen of the Vector VIP word processing-like facilities,

The tendered order was for administrative purposes, including \$110 000 and was scheduled for delivery in late April/early May this

Dicker Data Projects Pty Ltd, of rating a Winchester hard disk drive 31 Cawarra Rd, Caringbah NSW, (02)525-4707, have 150 systems The VIP systems have 64K of installed to date in such varied the CSIRO, universities and many

Vector products are available along with the RAID debugger and through a dealer network through-



MENSA COMPUTERS

454 St. Kilda Road, Melbourne, 3004. Telephone: (03) 26-5683, 26-4526.

FINDEX,...FINDEX professional portable computer.



Find out how to save wages, overheads etc, in your business. Phone TODAY! This is a professional, portable computer with display and printout functions up to a huge 2 million byte Bubble Memory and RAM, ROM, Diskette Drive AND can operate for 1 hour on a rechargeable battery without mains power!

Economical and Efficient Programmes for:

• Accountants • Architects • Wholesalers • Retailers • Manufacturers • Medical Practices • Motor Trade • Engineers • Insurance and Real Estate Agents.

FINDEX is ideal for accounting, stock control and all needs of data maintenance, recall and processing.







Powerful, multi-purpose microcomputer systems.

BUSINESS SYSTEMS

Priced competitively from as low as \$45.00 p.w. lease cost including sales tax and software.

TYPICAL APPLICATIONS


Debtors ledger and statements, creditors ledger and remittances, general ledger and trial balance, order entry/invoicing, sales analysis, payroll/wages, enquiry, word processing, mailing, record keeping, ledger card, doctors office, real estate, agency accounting, hotel/motel accounting, branch office accounting.

Also:

Facilities management consulting. Software and computer sales. Computer data preparation.

DATASOUTH DS 180 HIGH SPEED MATRIX PRINTER

The Datasouth DS 180 is a dot-matrix serial impact printer designed for high performance at an economical price. Application flexibility and a long list of standard features make the DS 180 an ideal device for small business systems, distributed communications networds and intelligent terminals.



Printout

Advanced single board computer is locally made

Two years of research and development have culminated in the release of an advanced single board micro featuring a 4 MHz Z80 CPU, 64K of RAM, four peripheral interface ports and a floppy disk controller, designed to serve as a standalone business or scientific computer.

Designed, developed and Remex or Siemens. marketed by Advanced Digital

Zilog Z80A microprocessor and bank switching scheme. During program usage.


The floppy disk controller general purpose interfacing. handles up to four single- or double-

The controller supports the in-Systems of Sydney, the SBC is dustrial standard IBM 3740 (FM) designated the ADS8000 and recording format. CP/M 2.2 Disk has the capability of running all Operating System by Digital the popular high-level lan- Research of America has been guages (BASIC, FORTRAN, adapted to run on the ADS8000, COBOL, PASCAL, CBASIC and and as well as the various languages, word processing and The ADS8000 is based on the accounting packages are available.

Communications facilities in the operates at a clock rate of 4 MHz. ADS8000 consist of two RS232 Minimum instruction execution serial ports and two parallel ports. time is claimed to be 1 µs. A monitor The two RS232 ports can be used to stored in a 2K EPROM performs the connect various video terminals, power-up system diagnostic tests modems, printers, graph plotters, and loads the disk operating paper tape readers or punches. system. 64K of 200 ns dynamic Data transmission speed is promemory is built on board with a grammable from 110 to 9600 baud.

Of the two parallel ports, the first normal operations, the monitor is programmed to accept Centronic EPROM is switched out, thus type printers, and the second, which leaving the full 64K of memory for has eight bidirectional data lines and two control lines, is available for

The ADS8000 is specially desided drives. It can be connected signed for computer manufacturers directly to any 8" (203 mm) drives and original equipment manuproduced by Shugart, Y-E Data, facturers (OEMs). It provides the



low-cost alternative to doing in- ADS8000 in their products. house circuit board design and manufacturing.

provide full technical support to NSW 2095. (02)977-6955. OEMs who wish to incorporate the

For further information contact the manufacturer, Advanced Digital Advanced Digital Systems will Systems, 34-40 Central Ave, Manly

- THE Z80 — NAKED AT LAST? -

Following the article on 'Uncovering the Z80' in our April issue we published a note from Stephen Dennis in June issue's Printout (page 97) about further undocumented instructions. However, one reader, Mr Peter A. Schmektschek, uncovered what may be either an omission or two in the original article and/or differences between his System 80 and the original author's TRS80. Here's what Mr Schmektschek found:

"In the article 'Uncovering the Z80' on page 88 (of the April issue) I feel the source listing of program 1, line 340 should read LD A,XL and not LD A.XH.

"Also, on page 89, the source listing of program 2, line 4050 appears to have two bytes missing: line 4050 should read: DATA 221,33,52,18,253,120,86,221,69,253,76,253,85,221,92, 221,125,201

"The instruction in bold (line 330 in program 1) was missing and so test segment 1 failed though the others were successful (on my System 80 Mk 1)

'Incidentally, in line 4040, program 2, the data 19, ... will now be

Another reader, Tony Garland of Terrey Hills, NSW, found he had to make the following changes for the program to work on his

ADD NEW LINE **5 CLEAR 500**

(to overcome ?OS error in 3090).

Alter line 4040 to read

4040 DATA 17,52,13398,30738,4660,22136,LD1 (otherwise, in the READ statement line 80, J4 will try to read LD2 in DATA line 4070, which it cannot do).

Tony found segment LD1 in his system failed.

Z80 peripheral processor board

Memory Electronics recently announced details of the M80 Peripheral Processor Board, which executes Tiny BASIC (resident in ROM) and Z80 machine code.

as TRS80, Sorcerer, Apple, System connector. 80, etc. Programs are downloaded into RAM from the host machine, or mented. Software for editing, the M80 can stand alone with debugging and loading Tiny BASIC program in ROM.

processors, alarm message genera- or with the M80 monitor. smart peripherals and tors. controllers.

The M80 is configured with up to ROMs (\$46). 2K RAM, a possible 4K ROM, a wire floppy disk controller, speech (03)557-5394.

The M80 sits on the serial or processor, etc. 16 versatile, buffered parallel port of any computer such I/O lines are available on the

The M80 is small and fully docuis also available, and Z80 code can The M80 is said to open up appli- of course be generated on your cations such as robots, message machine with a DDT or Assembler,

The M80 is priced at around \$100 plus monitor (\$32) or BASIC in

Further information may be obwrap area for addition of, for tained from Memory Electronics, example, a LIART, A/D converter, P.O. Box 322, Moorabbin Vic.

Print-out



Pupils' PETs!

Commodore has prepared an advisory programme to show teachers how to use computers to help run their schools as well as to further their pupils' education.

Nigel Shepherd, head of Sydney's Commodore Information Centre, one. sees a major responsibility in preparing young people for computers in society.

The campaign offers a free \$1000 PET (Personal Electronic Translator) to every school that installs a bigger Commodore 3000 Series model. The big machine is for the school to use, for example in day-to-day business administration, charting students' academic history, balancing availability of classes against the number of pupils, etc. The PET would be for the students' use.

Commodore has a huge bank of specially written school programs on physics, maths, English, languages, numeracy skills and even on computers themselves, but the PETs are not just for teaching but for the children to experiment with, write their own programs on, analyse sports results, etc.

According to Nigel Shepherd, "When we first introduce a Commodore 3000 to a teacher, a common response is: 'What am | going to do with it?' Even maths and science teachers are often shy of it because they don't know enough


about computers to justify having

Mr. Shepherd also mentions a 'psychological barrier" against computers in school, but stresses that personal teaching skills are still necessary to operate computer teaching successfully.

Commodore established a backservice and maintenance facilities before starting operations in Australia in September 1980. This has paid dividends in acquiring business; as Nigel Shepherd says: "It's no good having a computer that has to be sent half-way round the world if any bugs get into it."

Commodore recently announced a profit in its first three months of operation, after writing off all setting-up costs in Australia, and expect a turnover in excess of \$200 million for this fiscal year. Its dealer network is now 60-strong, and figures for December and January showed sales of 300 PETs alone, regarded by Nigel Shepherd as an unbeatable sales figure". In addition Commodore sold full business systems.

For further information telephone Di Palmer on (02)33-4225, or Nigel Shepherd on (02)437-6296.



PET 200 Space-saving VDU from ADE

Anderson Digital Equipment recently announced a new VDU design, manufactured by the Teleray factory, which is believed to be the smallest and lightest 12-inch terminal in the industry.

The new L'-style display unit peripheral port and occupies just 12 x 13 inches of desk space, and weighs 181/2 lb. With an optional wall-mount bracket, it may be tilted and swivelled to achieve optimum viewing angle, and, except for its detached keyboard, it occupies no desk space at all.

The L-style is initially available on the two fastest-moving Teleray models - the 10 and the 100. Model 10L is a single-page editor with user-programmable function memory; the 100L is a 132-column, VT100-compatible unit, with 'advanced video'. bi-directional

programmable function memory. Both are completely modular, for quick and easy servicing by anyone, without tools.

The Model 10L is priced at \$1505 and the 100L at \$2095, and both will shortly be available through the A.D.E. network of branches and distributors in Australia, New Zealand and Papua New Guinea.

For further information, contact Anderson Digital Equipment Pty Ltd, 1 Expo Court, Mount Waverley Vic. 3149. (03)543-2077.

Bussallows MicroCon to work as slave

MicroPro Design recently released a new interface, the IEEE488 (HP-GP18) buss, for use with their MicroCon microprocessor system.

This buss allows the micro- host computer, allowing it to perthe other interfaces available.

Computers such as Commodore CBM and PET or applications. Hewlett-Packard 9845 or 85 systems can be inexpensively inter- MicroPro Design Pty Ltd, P.O. Box faced to sensors, etc. The 153, North Sydney NSW 2060. microprocessor in MicroCon can (02)438-1220. have its program loaded from the

processor in MicroCon to act as a form the control or data acquisition slave to computer systems, so that it function independently of the can control/monitor systems using operation being performed in the host. This can be particularly the important in fast real-time

For further information contact

Modem lets computers talk to each other

Dick Smith Electronics has just announced a new low-cost acoustic modem which allows digital data to be transmitted and received over the normal telephone network.

Transmitting at rates up to 300 baud, this new device makes it possible for computers and data terminals to communicate using standard telephones, and for computer/terminal owners to access remote data bases.

The new modem is said to be compatible with most telephone handsets worldwide, and is simply operated by dialling the required number and fitting the transmitter and receiver of the handset into the coupler's rubber-lined receptacle.

The coupler is designed for full duplex operation, so that data may

be transmitted and received simultaneously. It is also switchable between the 'answer' and 'originate' modes, so that communication between two units is just as easy as between one unit and a fixed 'answer' modem.

Power for the unit is normally provided by a standard 9 Vdc plugpack, but provision is made for supply from the computer/terminal.

Designated by the catalogue number X-3270, the unit is priced at \$399, and was expected to be available from Dick Smith branches and resellers by April this year.

Digital cassette recording system

Memodyne Corporation of the USA have announced a new portable and compact R\$232C compatible recording system.

The 2343CV is a self-contained instrument that accepts data at 110 and/or 300 baud, formats the data and records it on certified digital cassettes. The unit will also play back at 110 and 300 baud in addition to reading complete files continuously at 1200 baud. Teletype data from a 20 mil. current loop may also be recorded and read out.

The 2343CV features eight controls which may be operated by front capacity of 72 000 characters. It is panel switches or activated by negative action TTL or CMOS signals through a rear connector. These controls include Record. Hold, Playback, Off Load Forward, Rewind, Backspace and Step.

The 2343CV has a storage 3133.



101/2" wide x 12" deep x 7" high and weighs only 12 lb.

For further information please contact: Mr. Andrew Reid, Marketing Director, The Dindima Group Pty Ltd, P.O. Box 106, Vermont Vic.

Floppy disk system for Sorcerer IIs

Dick Smith Electronics now have available a self-contained add-on floppy disk subsystem (FDS) for the Sorcerer Mark II computer.

All disk controller and interface half the usual time. logic is included within the drive the expansion socket on the rear of the Sorcerer and does not require

The FDS's mini-floppy drive and controller take standard soft-sector diskettes and give 77 tracks of This gives a formatted data capacity of 308K bytes per disk. The controller within the FDS can also structions. handle up to two add-on drives.

means that programs and data are sellers in all states from mid-May. loaded and saved in approximately

The FDS comes complete with a box, together with a power supply, version of CP/M that has been so that the FDS plugs directly into specifically designed by Exidy to suit the Sorcerer and FDS combination. Along with the CP/M comes a the Sorcerer's \$100 expansion unit. variety of utility software programs, including a Z80 assembler, a linking loader, a debug and an editor. Also provided is a comprehensive folder double density storage capacity, of user documentation covering hardware, installation, software operating functions and

Price of the Sorcerer Floppy Disk The FDS is claimed to provide Subsystem is \$1190, and it will have double the usual data transfer rate: the Dick Smith catalogue number 250 000 bits per second instead of of X-3220. It should be available the more usual 125 000, which from Dick Smith branches and re-

New 5 V only 64K RAM from Intel

Intel Corporation recently introduced the 2164, its first 64K dynamic RAM.

HMOS (high-performance MOS) process technology, the 5-volt-only 2164 is said to provide users with upward compatibility with Intel's memory module for general future 256K RAMs

The 2164 also allows users of Intel's current 2118 +5 V 16K designers at the system level. dynamic RAM to upgrade to a compatible product.

The 2164 is configured in a 64K x 1 bit organisation and is packaged (03)67-9306.

Designed with Intel's patented in the industry standard ceramic 16-pin DIP pinout.

> Intel has also announced the introduction of a new board-level purpose computer applications, which makes the 2164 available to

> For further details contact AJF Systems and Components, 310 Queen St, Melbourne Vic. 3000.

For Sorcerer Apprentices

It's only going to be a short one this month, unfortunately, but the following should be very useful for many enthusiasts.

The enclosed object code listing is a subroutine which can enlarge the characters displayed on the video screen by 16 times. This is particularly useful in a program where headlines or instructions are to be displayed in bigger than normal characters. Go into Monitor by typing BYE in BASIC, then enter the codes starting from FD08 hex. After entering the codes, save on cassette by typing:

'SA LARGE FD08 C8' (CR)

Now try the instruction 'SE O=0' ⟨CR⟩

Wow! everything displayed is blown up sixteen times. To get back to normal size, type:

SE O=V (CR)

To call the subroutine in BASIC, use the following routine before and after each print statement where large display is required.

Subroutine to call LARGE character subroutine:

1000 Z=256 * PEEK (-4095) + PEEK (-4096) - 47

1010 IF Z > 32767 THEN Z = Z - 65536

1020 POKE Z,0 : POKE Z+1,0 : RETURN

Subroutine to get back to NORMAL size video: 2000 POKE Z,27 : POKE Z+1,224 : RETURN

For example, to print "SORCERER" in large prints:

100 GOSUB 1000

110 PRINT "SORCERER"

120 GOSUB 2000

130 END

Daniel Wong.

ENLARGER ROUTINE BY DANIEL WONG

ADDR 0 1 2 3 4 5 6 7 8 9 À B CDEF FF FF FF FF FFD0: 00 00 00 00 OF OF OF OF 00 00 00 00 FFE0: F0 F0 F0 F0 OF OF OF OF FF FF FF FF FF FF FF FF FFF0: FF F0 F0 F0 F0 0000: F5 FE 0C 28 26 FE 0D 28 22 FE 0A 28 0010: 1F FE 1A 28 20 FE 01 28 17 FE 13 28 13 FE 08 28 06 FE 20 30 0020: 0A FE 11 28 11 F1 C9 CD 1B E0 F1 C9 0030: CDB1 00 F1 C9 CDAF 00 F1 C9 FDE5 C5 D5 E5 6F 0040: 26 00 11 00 F8 29 29 29 19 CDA2 E1 FD7E6A4F 0050: FE 3D 38 08 3E 0D CD 1B EO CD AF 00 06 04 C5 56 0060: 23 5E 06 04 E5 C5 C5 01 00 00 7A 07 CB 11 07 CB 0070: 11 57 7B 07 CB 11 07 CB 11 5F 21 B9 00 09 7E CD 06 04 FE 3C E1 3E 0A CD 0080: 1B E0 C1 10 1B E0 C1 79 0090: 20 02 06 03 3E 01 CDB3 00 E1 23 C1 10 CO 3E 13 00A0: CDB1 00 3E E1 D1 C1 FD E1 F1 C9 3E 17 CDB1 00 00B0: 0A 06 04 CD 1B E0 10 FB C9 20 95 96 AA AO A8 A6 00C0: FB A1 A5 A7 FC A9 FD FE FF

Thanks Daniel, I can think of hundreds of uses for this routine. Several of my friends saw this routine working towards the end of last year and were most frustrated when I told them they'd have to wait for its publication in ETI. Little did I know that they would hassle me for such a long time about it.

Thanks for your contribution to this column and, keep up the good

A.P.F. Fry

SORCERER OWNERS

AND OTHER MICROCOMPUTER OWNERS

DISKS FOR YOUR COMPUTERS

Why settle for less, when the best is cheaper?
Why tolerate the low capacity and incompatability of 5" Disk systems when AED offer IBM standard, high capacity ultra reliable 8" complete with CP/M2.2 and microsoft Basic-80.

COMPARISON OF SINGLE DRIVE SYSTEMS

and the state of t	AED DISCUS 2D	MICROPOLIS 2
DISK TYPE ———	8" SOFT SECTOR IBM DOUBLE + SINGLE DENSITY STANDARDS	5¼" HARD SECTOR QUAD DENSITY ONLY MICROPOLIS' OWN FORMAT
CAPACITY-	600K PER DISK	315K PER DISK
DISK OPERATING		
SYSTEM———	CP/M 2.2	CP/M 1.4
SPEED-	500K BITS/SEC	250K BITS/SEC
HIGH LEVEL		
LANGUAGE	MICROSOFT BASIC-80	MICROSOFT BASIC-80
COMPATIBILITY—	FULLY COMPATIBILE WITH	INCOMPATIBLE WITH
	OTHER 8" SYSTEMS INCLUD- ING DOUBLE SIDED SYSTEMS	OTHER SYSTEMS
PRICE: (INCLUDES SALES TAX)	\$1417.35	\$1594.00

Discus 2D automatically determines sector size and density without the operators intervention.

— And remember — only a small fraction of the CPM Software on 8" Media is available on any given 5" system.



MICROCOMPUTER PRODUCTS

130 MILITARY ROAD, GUILDFORD, NSW 2161 PHONE (02) 681-4966 TELEX AA70664

OPEN 9-6 MON TO SAT

PRICES + SPECIFICATIONS SUBJECT TO CHANGE WITHOUT NOTICE



In the world of personal computers there is just one that is known as the best: the PET

NOW 16K RAM AT 8K PRICE \$999

The Commodore PET has become the standard for the Personal Computer Industry

The Pet is completely integrated, with the processor, memory, keyboard and visual display unit contained within a robust housing, allowing easy transportation with no interconnecting cables necessary. In order to retrieve and save your data and programs, a storage device is used which operates like a cassette recorder, with your information recorded reliably on standard cassettes. The PET has 16k bytes of RAM. Optional equipment permits expansion to 32k. Also, it has 14k bytes of ROM.

The Pet communicates in BASIC—the easiest computer language. Easy to learn and easy to use, BASIC has now become the standard for personal computers, with literally thousands of programmes available. The PET is also programmable in machine language, allowing more efficient use of the system.

The full-size keyboard is capable of producing letters, numbers and graphic symbols. Upper and lower case is standard. Characters appear on the screen in a pleasant green colour designed to reduce eye fatigue and may be displayed in normal or reverse print

reverse print.
PET's IEEE-488 Bus- just like
H.P.'s mini and full size computers—
permits direct connection to over 200
pieces of compatible equipment such
as counters, timers, spectrum
analysers, digital voltmeters and
printer plotters from H.P., Philips,
Fluke, Textronix and others.

The full range of Commodore Disk Drives and Printers are plug-compatible with the PET and a comprehensive range of cassette and disk based programmes are available through the extensive network of Commodore Dealers.

APPLICATIONS
The Commodore PET is a creature of many faces. Its applications are limited only by the user's

imagination.

The future of the PET is virtually unlimited; its present capabilities are already many and impressive. As a personal computer, the PET can teach languages and mathematics; play games; create graphic designs; store meal recipes and change

number of portions; maintain budgets, personal records and checkbooks; operate appliances and temperature controls.

As a management tool, it delivers the information the executive needs, in the form he can use, and available to him alone. Trend analyses charts and graphs can be almost instantly available.

The professional may use the PET for maintaining appointment schedules, recording income and expenditures and filling all the specialized information and forms he may need to make his work more efficient — from medical records for a doctor to income tax computations for an accountant.

The engineer, mathematician, physicist, has a tool far superior to the very best programmable calculators yet developed... at a cost that is comparable...and with almost infinitely greater versatility.

tely greater versatility.

And the businessman has a computer that can maintain inventories, keep payroll records, operate accounts payable and receivables, issue cheques and handle correspondence.

Commodore PET 4016 Computer Technical Specifications.

Computer/Memory

Read/Write Memory (RAM) 16K bytes available to the user.

Read Only Memory (ROM) 14K bytes in total, divided into:

8K BASIC interpreter available immediately you turn on your PET,

5K Operating System
1K Test Routine

The 6502 micro-processor chip makes the PET one of the fastest and most flexible BASIC systems. Significant features of Commodore BASIC are:

- 960 simple variables
- 960 integers
- 960 string variables
- 960 multi-dimensional array fields for the above 3 types of variables
- Up to 80 characters per program line with several statements per line
- Upper/Lower case characters and graphics capability
- Built in clock
- 9-digit floating point binary arithmetic
- True random number generator
- Supports multiple languages; machine language accessibility

Keyboard

74-Key professional keyboard. Separate calculator/numeric pad. Upper-case alphabetical characters with shift key to give 64 graphics characters.
Can be set for lower case and shifted upper case

characters.

Screen
40 characters wide by 25 lines (1000 characters in 8 × 8 dot matrix).
23 cm screen phosphor screen.

23 cm screen phosphor screen Brightness control.

64 ASCII plus 64 graphics characters. Blinking cursor with full cursor control, including programmable control.

Screen editing capabilities

Full cursor control (up. down, left, right). Character insert and delete.

Reverse character field Overstriking.

Return key sends the entire line to the CPU regardless of cursor position.

Input/Output

8 bit parallel input/output port.
IEEE-488 Bus (HP-1B and IEC Bus) allows up to 12 other peripherals to be connected.

Two cassette ports.
Video signals for additional displays.

Serial output port.

Technical Data
Dimensions:Height 355 mm (14"), Width
419 mm (16.5"), Depth 185 mm (18.5"), Shipping Weight 20.9 kg (46 lbs).
Power requirements 240V ± 10%, Frequency
50 Hz, Power 100 Watts.

Commodore BASIC

APPEND	GOSUBRETURN	STOP	SPC
BACKUP	IFTHEN	SYS	LEFT'S
CLOSE	INPUT	VERIFY	RIGHT3
CLR	INPUT .	WAIT	MIDS
CMD	LET		CHRS
COLLECT	LIST	SGN	ASC
CONCAT	LOAD	INT	LEN
CONT	NEW	ABS	VAL
COPY	ONGOSUB	SQR	STR\$
DATA	OPEN	SIN	T1
	POKE	cos	T15
DEF/FN	PRWT	TAN	ST
DIM	READ	ATN	DS
DIRECTORY	RECORD	LOG	DS\$
DLOAD	REM	EXP	+
DOPEN	RENAME	AND	THE R
DSAVE	RESTORE	OR	
END	RUN	NOT	1
FOR/NEXT	SAVE	TAB	1
GET	SCRATCH	POS	π

Ccommodore

And you thought your System 80 was just for playing games...

Most people think the same way. Personal computers – ho hum. Great for playing 'Space Invaders' . . . but what else can you do with them?

How would you like to do your 1981 Income Tax return by computer?

AUSTRALIAN INCOME TAX, 1981

YES! You can now use your personal computer to accurately and properly complete your personal income tax return! 'Austax 81' goes through each vital step of the tax form, making sure you don't miss anything! Calculations are done for you — automatically—and you can add, delete or change any entry at any time: the program automatically adjusts all the figures to suit! As far as we know, this is the ONLY program available for the 1981 income tax form, written specifically for a personal computer!

Program suitable for form 'S' available June; program for 'A' form available July. 'AUSTAX 81' Cat X-3762 \$29 95

TYPING TUTOR

With our new 'Typing Tutor' program, you can learn to touch type in less than 8 hours! The computer is your teacher: it will tell you if you are making errors; even concentrate on the keys that are giving you problems! And it's so much cheaper than doing a typing course!

"TYPING TUTOR' Cat X-3682 \$19.95

UNIVERSAL DATA FILE

Catalogue your stamp collection. Or your butterflies. Or recipes. Or even keep your club's membership records in order

Dick's brand new 'Datfile' is an all-purpose data storage and processing program. You can store virtually anything you can write down in 'Datfile' — and then add to it. Delete it. Modify it. Sort it. Process it. Extract it or portions of it. In fact, you can use 'Datfile' to process information in just about any way you can imagine. Disk based.

'DATFILE' Cat X-3760 \$99.00

SPEED READING COURSE

Time is always pretty short these days: why waste it by taking longer than necessary to read? Read everything faster, and with greater comprehension, with this unique program.

"SPEED READING" Cat X-3692 \$19.95

MUSICAL COMPUTER

You've always regretted stopping those piano lessons! Now here's your opportunity to learn to read music — even though you can't play a note! It will teach you all the basics—from note recognition through to tempo.

'MUSICAL COMPUTER' Cat X-3640 \$34.95

76 USEFUL PROGRAMS

Loan repayments, interest, mortgages—through to geometry, algebra, calculus, trigonometry... all those things you learnt at school but have long since forgotten. When you need to work something out, let your computer do it for you.

'COMMON PROGRAMS' Cat X-3665 \$19.50

AND FOR THE KIDS . . .

A set of three programs designed to help them learn. They learn faster because learning becomes FUN! Take your choice of maths oriented, spelling or word usage programs. They've all been written exclusively for Dick Smith

'SCURVE INVADERS' (Basic Maths Drill) Cat X-3694 \$9.95 EACH 'HANGMAN/CONCENTRATION' (Spelling/words) Cat X-3696 'ALPHABET COUNTDOWN/RHYME TIME' (Manipulating words) Cat X-3698

AND YES... you can still use your computer to play games - including 'Space Invaders Game'.

FOR MORE DETAILED INFORMATION: Ask for a free data sheet at any Dick Smith store, re-seller or the Mail Order Centre.

AUSTRALIA'S
FASTEST SELLING
PERSONAL COMPUTER...

THE DICK SMITH SYSTEM 80

OVER 2000 COMPUTERS SOLD IN SIX MONTHS!

It's not hard to see why! Compare the System 80:

It is over \$250 cheaper than a similar TRS-80 - and offers more features!

Features like a built-in cassette deck & power supply. 2 cassette controls instead of 1. S-100 bus compatability. Built-in video modulator (use with any standard TV set!) Want to know more about the amazing System 80? Ask for free comparison & information data: available at your nearest Dick Smith store, Mail Order Centre or authorsied re-seller.

PRICE SLASH!! 16K RAM WAS

\$750 NOW \$695

DICK SMITH ELECTRONICS

See our main advert in this issue for our store locations and authorised re-sellers

BANKCARD/TERMS AVAILABLE TO APP-ROVED CUSTOMERS

And now there's new software for even more versatility.

Get MORE with MS FORTH

MMSFORTH is a powerful implementation of the popular FORTH programming language, designed for both professional and hobbyist use on System 80 & TRS-80 computers. Users can expand FORTH into virtually their own custom programming language. It comes on diskette complete with its own disk operating system, itself written in FORTH.

MORE SPEED!

FORTH is an incredibly versatile new language that operates 10 to 20 times faster than level II BASIC!

Get more room . . . Forth has a compiled code plus VIRTUAL MEMORY which makes your RAM act longer!

Get more instructions . .

Add YOUR commands to its large instruction set! Far more complete than most other Forths: single and double precision, arrays, string handling and more!

Get more ease . . .

Forth gives you an excellent full screen editor, structured & modular programming. It is optimised for your System 80 (or TRS-80) with keyboard repeats, upper/ lower case display driver, single & double width graphics, etc.

Get more power . . .

Forth operating system interpreter AND compiler, internal Z80 disassembler, VIRTUAL I/O for video & printer, disk & tape.

Cat X-3668

700

Learn to fly . . . by computer! FLIGHTSIMULATOR

Thanks to fast animation and accurate representation of flight, the non-pilot can now learn basic flight control, including take-off & landing!

And experienced pilots will quickly recognise how thoroughly they can explore the aircraft's characteristics: without risk!

Computer and aviation experts call this program a marvel of modern technology: you'll call it fantastic! Once you've acquired flight proficiency, you can engage in the exciting British Ace 3-D Aerial Battle Game included in the package.

Now you can have the best of both worlds. the ease of programming in BASIC, with the speed of machine language.

And your programs become VERY difficult to pirate!

Simutek's ZBASIC is what you need.

ZBASIC is an interactive compiler. This means it is resident while you write BASIC programs. You may compile your program and run or save it, in machine language form, without destroying your original BASIC version. In fact, jumping back and forth between your compiled code and the BASIC original is one of its best features.

The ZBASIC compiler allows saving your compiled programs to disk. Programs may then be loaded as a /CMD file from DOS. This makes it extremely hard for others to 'pirate' your

And Simutek, the manufacturer, makes no royalty charge on programs that are compiled with ZBASIC – unlike some other companies which charge you up to \$200 a year!

Some of the BASIC commands supported by ZBASIC:

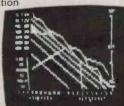
FOR	NEXT	STEP	IP.	THEN	ELSE	PEEK	DN GOTO
SET	RESET	POINT	CHRS	RANDOM	RND:)	POKE	ON GOSU
DATA	READ	RESTORE	END	GOTO	GOSUB	CLS	
PRINT	LPRINT	PRINTW	USR	SGN	INT	ABS	
SOR	LEN	ASC	VAL				
IBIT BAAT	M A A A B	UD OD COD					

Why use a complicated 'Assembler' to write machine language programs when you can write them in ZBASIC?

Cat X-3570

- 3-frame per second flicker free animation
- Out-of-cockpit view of flight
- Constant feedback cassette loader

Cat X-3684



ASK AT YOUR NEAREST DICK SMITH STORE FOR A FULL PROGRAM LIST!





Touch typing tutor

The ability to touch type is one which few amateur programmers possess, but one which can be very useful, especially when typing in a long program from a printed listing.

Malcolm Banthorpe

THE PROGRAM presented here was developed for an Ohio Superboard as a means of using the computer itself (via its VDU display) to train the user to associate a specific finger position with a specific alphanumeric character. It can be successfully adapted for use on a UK 101.

Program description

The bulk of the program (lines 105-275) is used to generate a graphic representation of a keyboard. All alpha and numeric keys are shown but control, shift and punctuation keys are not included. The next section of the program (lines 280-315) is used to randomly select a single character and blank its corresponding key as depicted on the screen. This remains blank until the user hits the same key on the keyboard. If an incorrect key is struck then the character on the correct key is momen-

tarily flashed on the screen.

Throughout the exercise the user should keep his/her eyes on the screen and not look at the keyboard. In this way the brain should gradually come to associate a given finger movement with a particular character. For preliminary information concerning which finger should be used for which key and the correct position of the hands, the user should consult one of the many available books on typing.

Enhancements

The program as presented is very basic and there is considerable scope for expanding its teaching aspect. For instance, instead of choosing a random sequence of characters it would be a simple matter to offer instead sequences which would spell out coherent sentences, either of the quick brown dog variety or preferably an interesting

anecdote or joke previously unknown to the learner. This would make learning more enjoyable and provide a positive reinforcement to hitting the right keys. Another possibility would be, after some initial practice, to bias the selection of characters towards those which have been most frequently miskeyed. These and other modifications are left to the ingenuity of the reader.

As mentioned above, it is possible to convert the program to run on a UK 101, which has a similar set of graphic characters to the Superboard but which has a different screen format. Details of the changes required are not given here as most of the POKE addresses need to be changed. However, any interested UK 101 user who is familiar with its graphics system will find that by running the program as presented, the resultant display will suggest the changes required.

Program listing

100 REM TOUCH TYPING 105 FOR X = 0 TO 29:PRINT:NEXT 110 P = 53478: POKE 11.34: POKE 12.2 115 FOR X = 546 TO 552: READ C: POKE X, C: NEXT 120 POKE P,221:Q=P+1 125 FOR X = 1 TO 9:GOSUB 340 :NEXT 130 POKE Q.148: POKE Q + 1,222 135 P = P + 32140 POKE P, 149:Q = P + 1 145 FOR X = 1 TO 9:POKE Q.X + 48:POKE Q + 1,149: Q = Q + 2: NEXT150 POKE Q,48:POKE Q+1,149 155 P+P=32 160 POKE P.220:Q = P + 1 FOR X = 1 TO 9: GOSUB 345 : NEXT POKE Q.217:POKE Q + 1.215:POKE Q + 2.222 175 P = P + 33180 POKE P, 149:Q = P + 1 FOR X = 1 TO 10:GOSUB 350 :NEXT 190 P = P + 32195 POKE P.220:Q = P + 1 200 FOR X = 1 TO 9: GOSUB 345 : NEXT 205 POKE Q,217:POKE Q+1,223 210 P=P+33 215 POKE P.149:Q = P + 1 220 FOR X = 1 TO 9:GOSUB 350 :NEXT P = P + 32230 POKE P,220:Q = P + 1 235 FOR X = 1 TO 8:GOSUB 345:NEXT 240 POKE Q,148:POKE Q+1,223 245 P=P+33 250 POKE P, 149: Q = P + 1 255 FOR X = 1 TO 7:GOSUB 350 :NEXT 260 P = P + 32265 POKE P,220:Q = P + 1 270 FOR X = 1 TO 6:POKE Q,148:POKE Q + 1,215: Q = Q + 2:NEXT275 POKE Q.148:POKE Q + 1,223 280 C = INT(RND(1)*43 + 48) 285 IF C. > 57 AND C < 65 THEN 280 290 P = 53510 295 Q = P300 IF PEEK(Q) = C THEN 315 305 Q = Q + 1:IF Q-P < 21 THEN 300 310 P = P + 65: GOTO 295 315 POKE 0.32 320 X = USR(X)325 IF PEEK(640) = C THEN POKE Q, 161:GOSUB 355 : :POKE Q,C:POKE 280,0:GOTO 280 330 GOSUB 355 : POKE Q,C:GOSUB 355 : GOTO 315 335 END 340 POKE Q,148:POKE Q + 1,217:Q = Q + 2:RETURN 345 POKE Q,217:POKE Q + 1,215:Q = Q + 2:RETURN 350 READ A\$:POKE Q,ASC(A\$):POKE Q+1,149: Q = Q + 2: RETURN

355 FOR X = 0 TO 100:NEXT:RETURN DATA32,0,253,141,128,2,96

L,Z,X,C,V,B,N,M

DATAQ, W, E, R, T, U, I, O, P, A, S, D, F, G, H, I, J, K,

Get both price and performance

Make a detailed price/performance comparison and you'll find that these DMMs

come out on top.

Only these models give you bench-top features like four digits and autoranging plus the kind of price and compact, rugged construction that used to be reserved for field service.

The Philips DMMs also feature a choice of LED and LCD readouts, a time saving ergonomic layout and the professional features listed below.



DMMs for labs. service and workshops

Full 4-digit displays: for higher resolution. We also give you a parameter readout.

Autoranging: for quicker, more convenient readings. Manual too, of course.

True RMS: the only true way to measure AC signals other than sine-waves.

Currents to 10 A: a standard feature.

Overload protection: it's comprehensive.

Data Hold: a big Philips plus. Allows measurement data to be "frozen" until you can read it. This option is a must for tricky service situations.

Now get the full facts on the PM 2517.

For more detailed information phone Philips Scientific and Industrial Equipment: Sydney — Graham Adams or Mike Meechan 888 8222 Melbourne — Ralph Brown 690 6366 Brisbane — Eleanor Futter 44 0191 Adelaide — Duncan Glenn 223 4022 Perth — Ken Gifford 277 4199 Wellington, N.Z. - Steve Morris 859 859



Test & Measuring Instruments

MICRO-80 is a monthly magazine dedicated to users of SYSTEM 80 and TRS-80 microcomputers. Owned and produced entirely in Aus-MICRO-80 is a monthly magazine dedleated to users of SYSTEM 80 and TRS-80 microcomputers. Owned and produced entirely in Australia, each issue of MICRO-80 contains at least six programs, articles, useful hints and answers to readers' problems; all designed to help YOU get the most out of your SYSTEM 80 or TRS-80. Since MICRO-80's first issue in December 1979, we have published over 80 major pieces of software and 10 hardware projects. Most of the programs and articles are written by our readers to whom we pay publication fees thus enabling them to make their hobby pay. MICRO-80 readers can save money by buying Tandy products at 10% discount from an authorised dealer — for details see any Issue of MICRO-80. Our sister business, MICRO-80 PRODUCTS, sells Australian designed and produced software and high quality, imported goods at low, sensible prices. We repeat, if you own a SYSTEM 80 or TRS-80,

CAN YOU AFFORD NOT TO SUBSCRIBE TO MICRO-80? 12 month subscription delivered to your door, only \$25,00

CASSETTE EDITION only \$60,00 for 12 months

If you do not have enough time at the keyboard to type in the program listings which are published in MICRO-80 each month, then you need a cassette subscription. As well as MICRO-80 magazine, you receive a cassette each month containing all the programs listed in the magazine

SPECIAL OFFER TO ALL NEW SUBSCRIBERS TO MICRO-80

A FREE cassette containing 6 programs (3 Level II + 3 Level III), together with complete documentation, will be sent to every new subscriber to MICRO-80.

Suspicious of mall order? Then send \$2.50 for a single copy of MICRO-80 and see for yourself that this is the magazine for youl

Daisy Wheel Typewriter/Printer

MICRO-80 has converted the new OLIVETTI ET-121 DAISY WHEEL typewriter to work with the TRS-80 and SYSTEM 80 or any other microcomputer with a Centronics parallel port (RS 232 serial interface available shortly). The ET-121 typewriter is renowned for its high quality, fast speed (17 c.p.s.), quietness and reliability. MICRO-80 is renowned for its knowledge of the TRS-80/SYSTEM 80 and its sensible pricing policy. Together, we have produced a dual-purpose machine: an attractive, modern, correcting typewriter which doubles as a correspondence quality Daisy-wheel printer when used with your micro-computer. micro-computer

How good is it? - This part of our advertisement was typeset using an ET-121 driven by a TRS-80. Write and ask for full details.



MPI DISK DRIVES

MPI is the second biggest manufacturer of mini floppy disk drives in the world. They produce a family of high quality 5%" drives with super-fast track-to-track access times (5ms1)

10713:17
40 TRACK SINGLE HEAD ... \$339
40 TRACK DUAL HEAD ... \$449
80 TRACK SINGLE HEAD ... \$499
80 TRACK DUAL HEAD ... \$559 Dual head drives use both sides of the disk and occupy two drive positions - it is like having two drives for little more than the

price of one! Prices quoted are for bare drives, Add \$10 per drive for a cabinet and \$30 per drive for a power supply.

DISKETTES FOR TRS-80

NASHUA 40 track single side \$4.50 ea VERBATIM 40 track double side, .S5.90 ea VERBATIM 77 track single side . . . S5.90 ea

THE FABULOUS **NEWDOS 80** IN STOCK NOW!

\$149 The disk operating system that gives:

- New New basic commands that support variable record lengths up to 4095 bytes long.
- Mix or match disk drives any number of tracks from 18 to 80. Use 35, 40 or 77 track 5" mini disk drives or 8" disk drives, or any combination.
- A security boot-up for basic or machine code programs. User never sees "Dos-ready" or "Ready" and cannot "break" clear screen or issue any direct basic statement including "List"... and much, much more

77 TRACK DISK DRIVES DOUBLE YOUR CAPACITY

Micropolis Floppy Disk, 77 Track, 100% larger capacity than most mini-floppy drives, complete with cable, power supply, chassis, and includes NEWDOS '80

SYSPAND 80 FOR THE SYSTEM 80 \$119.00

\$119.00

SYSPAND 80 is a self-contained module which connects to the expansion port on your SYSTEM 80 and gives you a CENTRONICS parallel port to drive a printer PLUS the TRS-80 40 line bus, SYSPAND 80 allows you to connect all Tandy perlipheral, including the expansion interface, disk drives, MICROTEK MT-32 memory expansion unit and the fabulous EXATRON STRINGY FLOPPY.

TRS-80 MEMORY EXPANSION UNIT MT-32 ... \$149.00

The MT-32 is manufactured by MICROTEK Inc., USA. It provides a CENTRONICS printer port and sockets for up to 32K of dynamic RAM. It comes complete, ready to plug into the expansion port of your Level II 16K machine. (Will also work with your SYSTEM 80 via SYSPAND 80).

MT-32A without RAM. \$179.00 MT-32B with 16K RAM MT-32C with 32K RAM \$209.00

16K MEMORY EXPANSION KIT

ONLYS 30 incl. p&p

These are prime, branded, 200 ns (yes, 200 ns!) chips. You will pay much more elsewhere for slow, 350 ns chps. Ours are guaranteed for 12 months. A pair of DIP shunts is also required to upgrade the CPU memory — these cost an additional \$4.00. All kits come complete with full, step-by-step instructions, no soldering is required. You don't have to be an electronic type to instal them.

DISK DRIVE HEAD **CLEANING DISKETTES**

\$29.00 plus \$1,20 p &p

Disk drives are expensive and so are diskettes. As with any magnetic recording device, a disk drive works better and lasts longer if the head is cleaned regularly. In the past, the problem has been, how do you clean the head without pulling the mechanism apart and running the risk of damaging delicate parts. 3M's have come to our rescue with SCOTCH BRAND, non-abrasive, head cleaning diskettes which thoroughly clean the head in seconds. The cleaning action is less abrasive than an ordinary diskette and no residue is left behind.

ONLY \$1995 INC. S.T.

To: MICRO-80 P.O. Box 213, Goodwood, S.A. 5034

Please rush me the items checked below:

12 month subscription to MICRO-80 and my free software cassette ... \$24.00 |

12 month subscription to MICRO-80 and the cassette edition, plus my free software cassette

The lastest issue of MICRO-80 \$2.50 PLUS THE ITEMS LISTED BELOW

DESCRIPTION	PRICE
Total State of	

TOTAL ENCLOSED

Address

····· Post Code

bankcart No

Please debit my Bankcard \$

Expiry date

Signature

MICRO 80 PRODUCTS

(08) 272 0966 433 MORPHETT STREET. ADELAIDE S.A. 5000

AUSTRALIAN SOFTWARE

We have a wide range of Australian software available. Send for a free catalogue

RS

80

a

n

d

SYSTEM80

Dick Smith's alternative the System 80 (designed for Australia)

The System 80 from Dick Smith Electronics has recently been released in a Mark II version, and seems to be settling down to a position amongst the top sellers in the 'middle range' home computer market. We thought it about time that we took a closer look. Phil Cohen investigates.

Phil Cohen



THE SYSTEM 80, as most readers well know by now, is Dick Smith Electronics' answer to the Tandy TRS-80. Early advertising for the DSE machine carried price breakdowns for equivalent systems from both Tandy and DSE, and the System 80 is claimed to be software-compatible with the TRS-80.

Tandy is a very large organisation indeed. Having started in the US as, I believe, a leatherwork and homecraft shopping chain, they have grown to become one of the major forces in hobby electronics worldwide.

As with many of his 'exclusive' products, the DICK SMITH label carries a tag saying 'Designed for Australia'. It's interesting that this self-

same computer is marketed overseas as the 'Video Genie'. So much for the tag line.

First impressions

The System 80 comes in a sturdy plastic case with 'wooden' end cheeks (plastic, actually). The keyboard has a nice 'solid' feel to it — not quite the best I've come across on a computer, but far from being the worst.

A cassette mechanism is built in — an unusual feature. Most hobby computers these days seem to be going for an external unit — which cuts down on the cost, as the user may well have one already when he buys the computer.

The only other machine I can think of

that has a built-in cassette is the 'old' PET from Commodore — I say 'old', because the latest version of the machine has dropped the cassette mechanism in favour of a larger keyboard.

The bottom of the System 80 holds an interesting label — it says "BASIC INTERPRETER COPYRIGHT BY MICROSOFT, 1980 ...". This indicates that the machine runs the now-standard Microsoft Z-80 BASIC interpreter — well tried and tested, and with plenty of software available for it. No cost-cutting there.

The back of the case was a bit of a surprise. I had expected the enormous gold-plated edge connection usually found on this sort of machine. There is a

connector — but smaller than most, and hidden behind a removable cover.

I found something extra, however—a couple of DIN audio sockets, more usually found on cassette recorders.

One is, in fact, for a second cassette recorder — the other is for the connection of a video monitor. It is unusual to use an audio connector of this type to carry video-frequency signals. Presumably, the amount of high-frequency interference radiated is within acceptable limits. This could be the start of a move towards the use of this kind of connector (which is, pin for pin, probably cheaper than the alternatives) for this application.

The power supply of the System 80 seems to be an integral unit — the mains switch, fuse and cable entry are all in one panel at the back of the machine, and this is part of an enclosed box within the main case of the computer.

Controls and indicators

Starting at the front of the machine, the keyboard has all the usual typewriter keys, plus computer-oriented ones. A loose sheet which comes with the manuals points out that the 'NEW LINE' key on the System 80 is identical in function to the 'ENTER' key of the TRS-80. There are a couple of other minor variations between the two keyboards, and this is due presumably to DSE using an off-the-shelf keyboard unit, and consequently not being able to match the other machine totally.

A LED at the top left of the keyboard indicates that the machine is switched on.

Two buttons above the main part of the keyboard provide functions connected with the cassette operation and the video output. Leaving the video one for the moment, the 'F1' button provides a function which has been much calledfor by TRS-80 users: the cassette recorder motor in both machines is software-controlled. It turns on when the computer encounters an instruction to read from or write to cassette, and turns off when the reading or writing is finished.

Unfortunately, the user quite often wants to use the fast-forward or fast-rewind facilities of the cassette independently of the computer — perhaps even while the computer is doing something else. To accomplish this, early TRS-80 users (I believe that add-on devices now on the market obviate the problem) had to unplug the remote control jack from their cassette recorders, thus returning the motor of the recorder to manual control.

The 'F1' button of the System 80 overrides the software control of the cassette, turning the motor on no matter what the state of the software.

The cassette mechanism has the usual controls, along with a counter (very useful for finding programs on a long tape — especially since the usual method of recording a spoken message before each program is not possible in this configuration).

A level indicator sited above the cassette mechanism, and a level control beside it, allow the user to set the level of the cassette output to suit the computer. This is necessary because in transferring programs (or data) from one machine to another, variations in recorded level can cause problems. Presumably the first System 80s had this sort of trouble — the meter and control appear only on the Mark II version.

A LED beside the cassette mechanism shows when the cassette motor is on — this is useful for spotting the end of a program which is currently loading.

The back of the computer holds the two DIN sockets I mentioned earlier — one for a second cassette and the other for a video monitor.

Two cables exit the machine at the back. One is for mains, the other for a TV set. The System 80 is unique as far as I know, in that it has outputs for both a video monitor and a normal domestic TV set. Cable bollards keep the TV connection neatly coiled if it is not used.

Two buttons stick out of the back of the machine — one is a RESET button, in case the user gets into trouble that even the BREAK key on the keyboard won't resolve.

The other button is called 'VIDEO CUT'. What it does is to change the screen width from 64 characters to 32 characters. This means that the right-hand side of the output becomes invisible (i.e. it disappears off the edge of the screen). The PAGE button just above the main keyboard allows the user to see the right-hand half—successive operations of the PAGE button switch the screen between left and right hand halves of the output.

The advantage of having 32 characters per line is, of course, clarity. I suspect that the idea was to allow the user to select the 32-character option while he was entering programs (program lines are usually fairly short, and don't fall off the edge of a 32-character wide screen).

Personally, I disliked using the 32-character format, as I was never 100% sure what I was missing off the edge of the screen — but that is just a personal view, and in any case you don't have to use it

And that's it — the System 80 is the bare minimum when it comes to fiddly connectors and option switches.

Internals

The memory map for the System 80 is shown in Figure 1. There's nothing unusual about it, except perhaps that the user RAM starts at 4000.

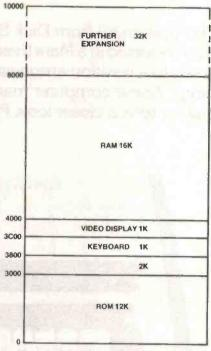


Figure 1. Memory map of the System 80.

In some machines, the operating system is arranged so that the user RAM begins at address 0 for simplicity of software writing. But this is a minor problem.

The total addressing space (with maximum expansion) is 64K — that's the limit set by the Z-80 microprocessor in its basic configuration, of which 48K is available as RAM. The standard configuration (i.e. without add-ons) has 16K of RAM.

There's really not a great deal more that I can say about the inside of the System 80 from the hardware point of view, as the documentation that came with it did not include any sort of circuit diagram — not even a block diagram. While on the one hand this is not necessary for the average user, who would tend to regard the machine as a 'black box', it's useful for the small percentage who might want to expand the system from the inside at a later date (after the warranty has run out).

The manual does give the pin assignments for the expansion connector on the back of the System 80. These are, basically, those Z-80 signals which are necessary for the correct operation of an S-100 buss system.

Dick Smith Electronics is already marketing an S-100 expansion box for the System 80, and they obviously had it in mind when they designated the pins of the System 80 expansion connector.

As far as the software goes, there's not much I can say on that score either—the BASIC system offered in the System 80 is a standard Microsoft BASIC interpreter with perhaps a few augmentations not found on some other machines. I was unable to check out the 'software compatible with Tandy TRS-80' claim.

For those who have not come across this type of BASIC system before, I have included a quick list of its more interesting capabilities below.

ACTIVE COMMANDS: i.e: those which are available to the user as soon as the machine is turned on, and which are not usually used within a program: AUTO: causes the computer to generate line numbers automatically during program entry, so that a program can be entered more quickly.

CLOAD: loads a program from cassette into the machine's memory.

CLOAD? re-reads a recently-recorded program from cassette and checks it against the memory contents to make sure that the recording is error-free.

CSAVE: records a program onto cassette.

EDIT: allows the user to change parts of a line of program without the need to re-enter the entire line. A number of special editing commands are in force while this is done.

SYSTEM: causes the machine to go into 'monitor' mode, in which the user can load or save machine code programs on tape, run or modify those programs, etc.

TRON, TROFF: turn on and off the 'trace' facility, which lists on the screen the line numbers that a program is going through while it is running—so if it is stuck in an 'endless' loop, the user can spot what is happening.

PROGRAM STATEMENT

COMMANDS: i.e: those used in the body of a program:

PRINT: causes the computer, rather than just PRINTing something on the next available line of the screen, to start it at a particular point. This is very useful for graphs, etc.

PRINT USING: allows the user to specify the format of the numeric data to be printed. For example, a number can be output with two digits after the point, and with commas inserted in the appropriate places before the point.

PRINT $\frac{\pi}{\pi}$: puts data onto cassette, rather than onto the screen. I suspect that, with the addition of an S-100

expansion and a disk drive, the same command will be used to send data to the disk.

DEFINT, DEFSNG, DEFDBL, DEFSTR: cause a list of variable names to be treated as string, integer, etc. (i.e: without the need for \$, % or $\frac{\pi}{4}$ symbols). For example, DEFINT A-D will cause all variables starting with A, B, C, or D to be treated as integers.

ON ERROR GOTO: means that, rather than just giving an error message and stopping, the program can be made to jump to a particular line number when something goes wrong (e.g. division by zero, etc). This means that the program can give a listing of the current values of all of the variables as its 'dying gasp' — useful in debugging!

RESUME: in conjunction with ON ERROR GOTO means that the error can be ignored altogether. RESUME sends the program back to a particular line, forgetting that an error even occurred. SET, RESET: allow the user to turn on or off a particular point on the screen (which is taken to be made up of 47 by 127 points for the purposes of these commands). This means that graphs

can be put on the screen a point at a time.

POINT: allows the program to find out whether a particular 'point' (see

previous command) is on or off.

Variable types

The types of variables supported by the System 80 are as follows:

INTEGER: within the range -32769 and +32769.

SINGLE PRECISION: a floating-point number with six significant digits and a power of ten from -38 to +38.

DOUBLE PRECISION: a floatingpoint number with sixteen significant digits and a power of ten from -38 to +38.

STRING: a sequence of characters up to 255 in length.



One of the 'cute' accessories available is this 'Sound Off' package, which provides music and sound effects for the System 80.

ARRAYS: of any of the above types of variables — with any number of dimensions.

And lastly ...

The System 80 is not a 'cost-is-no-object' machine — but then, it was never intended to be. Some of the corners that have been cut to bring a machine in at this price are annoying — the manuals could have been better, and there is no [key (you have to use the ESC key instead) — but none of these cut corners are fatal.

The value of the machine can only be measured against the use for which it is designed — for the home user who wants to learn about programming, and who perhaps has some minor software applications in or around the home, office or small business.

The System 80 would not stand up to a 'harsh' environment (e.g. being used as a word processor on a shift basis) — but then, that's not what it's for.

All things considered, I would recommend the System 80 to anyone who wanted to take up programming as a hobby.

SYSTEM 80 — GENERAL SPECIFICATIONS

RAM 4K or 16K Keyboard 51-key ASCII

Price

VDU format 64 character x 16 lines or 32 double-width characters per line.

Storage cassette included plus provision to connect an extra cassette. Level meter and level

control included. via 48-pin socket.

Expansion via 48-pin socket.

Video out direct video out plus on-board video modulator (Ch.1. output)

CPU ZIlog Z80, 1.7 MHz clock.

CPU Zilog Z80, 1.7 MHz clock. Language 12K Microsoft BASIC

Features compatible with Level II TRS-80; memory expandable to 48K with S-100 expansion unit; expansion units available — parallel printer Interface, voice box, S-100 expansion unit,

S-100 RAM card, extra cassette deck, TV set monitor.

\$695 with 4K memory \$750 with 16K memory

Review unit supplied by Dick Smith Electronics, North Ryde NSW. Supplied with Users' Manual, BASIC Manual and Programming For Beginners books.

The Superboard Ready to go, ready for more

Cassette interface, 300 Baud Kansas City standard, so you can swap programs, ask your dealer how to double the speed!

4MHz crystal.

Character generators giving a full 256 characters from Alpha-numerics to planes, guns and spaceships.

Monitor ROM, allowing you to enter machine code.

8K BASIC available on power up with floating point, trig functions, multidimensioned array, and full string facilities.

Joystick interface. It gives a 'natural' feel to game manoevres like driving a tank, firing a rocket.

Printer port and sound generation.

All you need is a 5v power RF Modulator Connection.

24 x 24 or 12 x 48 Display

4K of RAM on-board space for a further 4K ready socketed. Just plug in the chips.

6502 processor or chip as in four out of five of the top selling personal computers.

Your connection to the expansion facilities, up to 32K or RAM, dual disks and the outside world.

Full 53 keyboard with upper case, lower case and graphic elements. Drive it in polled mode and you can detect up to eight keys pressed simultaneously - how's that for real-time games?

Our Superboard lets you suit yourself, offering a ready to go configuration that you can add to as needed. The Superboard is the first complete personal computer system contained entirely on a single board.

This is a major electronic breakthrough and we at Ohio Scientific accomplished it by using custom state-of-the-art LSI micro circuits. The Superboard offers you more features than many of the more expensive alternatives.

We designed the Superboard specifically with versatility and economy in mind. It is suitable not only for the serious computer user. but also for first time users, the student or the hobbyist. The Superboard gets you off to the right start, and you can add to it later saving money all along the line. If you're just starting, get the readyto-go CI model, then all you'll need is your cassette and television set and you're into the world of computers in a really serious and flexible way.

EXPANSION CAPABILITIES:


UP TO 32K MEMORY

DUAL MINI-FLOPPY DRIVES

FULL COLOUR VIDEO

PROTOTYPING BOARDS A/D AND D/A CONVERSION

TOMORROWS TECHNOLOGY TODAY



SBC+2/4 SINGLE BOARD COMPUTER

A&T \$295.00

RAM+65

• S-100, 16K x 8 bit static RAM • 2 or 4MHz • Uses 2114L (300NS) CHIP • Addressable in 4K steps • Memory protection in 1K increments, from bottom board address up or top down • May deactivate up to six 1K segments of board to create "holes" for other devices • DIP switch selectable wait states • Phantom line DIP switch • Features bank selection by I/O instruction using any one of 256 DIP. switch-selectable codes – allows up to 256 software-controlled memory banks.

 Bare Board
 \$ 35.00

 4MHz A&T
 \$250.00

SILENCE+ MOTHERBOARDS

These mother boards are among the quietest on the market. A unique grounding matrix - with each line completely surrounded by ground shielding-ellminates need for termination and gives high crosstalk rejection • Theyre customer-proven, without crosstalk sometimes operating at 14MHz • A LED power indicator helps eliminate zapped circuits • IEEE S-100 std. compatible, available with 6, 8, 12, 18 or 22 slots • (The 22 slot board fits Imsai chassis and has slot for front panel.)

6 Slot 12 Slot
Bare Board \$25.00 Bare Board \$30.00
A&T \$50.00 A&T \$90.00
8 Slot 18 Slot
Bare Board \$27.00 Bare Board \$50.00
A&T \$10.00 A&T \$140.00

MAINFRAME+ DISK DRIVE

5%" Disk Mainframe with 25A	Pwr Sup
MF + MD12 (12 slot M/B	
MF + MD8 (8 slot M/B)	\$475.00
MF + MD6 (6 slot M/B)	\$450.00
8" Disk Mainframe with 25A	PWr Sup
MF + DD6 (6 slot M/B)	\$625.00
MF + DD6 (6 slot M/B)	\$625.00 \$650.00
MF + DD6 (6 slot M/B)	\$625.00 \$650.00

EXPANDABLE+ REV II DYNAMIC MEMORY BOARD

Features: Runs at 4MHz • 3242 refresh controller with delay line • Four layer PC board Insures quiet operation • Supports 16K, 32K, 48K or 64K of memory • 24 IEEE-specified address lines • Optional M1 wait state allows error free operation with faster processors • Optional Phantom disable • Uses Z-80 or on-board refresh signal • Bank on/off signal selected by industry standard I/O port 40 (Hex) • Convenient DIP switch selection of data bus bits determines bank in use • 3 watts low power consumption • Convenient LED Indication

Definitely works with Cromemco and North Star

Bare	9 B	o a	FC	1	 *			1				٠				3		٠.٠	50	,
16K																\$3	5	0.	0.0)
32K																\$4	5	0.	00)
48K							-		ĺ							\$5	7	5.	00)
64K																\$6	7	5.	00)
64K						 										\$6	7	5.	00	<u>'</u>

I/O+ INDUSTRIAL GRADE I/O BD

Has two serial Sync/Async ports (RS-232, current loop or TTL) with Individual Xtal controlled programmable baudrate generators • Four 8-bit Parallel ports; one latched input port and other three can be programmed in combinations of input, output or bidirectional • Also, has three 16-bit Programmable Timers and an 8-level Programmable interrupt Controller w/Auto restart (8080/Z80) • Other features include; on-board clock divisor for timers, completely socketed, wire wrap posts for easy port configuration plus more.

Bare Board \$70.00

CLOCK/CALENDAR+ FOR APPLE II, S-100 OR TRS-80

Features: Date/Month/Year • Day of week • 24 hour time or 12 hour (a.m./p.m.) selectable • Leap year (perpetual calendar) • 4 interval interrupt timer; 1024Hz (approx. 1 milisec), 1 sec., 1 min., 1 hr. • On-board battery backup • Simple time and date settling • Simple software interface • Time advance protection while reading.

\$-100 or Apple TR\$-80
A&T \$150.00 A&T Only .. \$150.00
Bare Bd ... \$ 60.00

SYSTEMS

Computer System with 8" Single Sided									
Drives without Ter	minai								
A&T (6 slot)	\$3595.00								
ART (8 slot)	\$3695.00								
A&T (12 slot)	\$3795.00								
Computer System with 51/4	"Single Sided								
Drives No Termi	nal								
4&T (6 slot)	\$2495.00								
ART (8 slot)	\$2595.00								
A&T (12 slot)	\$2695.00								

WOW! SORCERER MAGIC

THE LATEST!

THE BEST IN THE WORLD

BASIC DAZZLER Becomes part of your BASIC PROGRAM! 22 features including recall of screen, Keyboard scan. NO MORE WASTED PRINTOUT! Turns printer on/off from within program. Change cursor or even make it vanish. Change BAUD RATE, move STACK, dump memory, set OUTPUT/INPUT. Change header, auto exec. etc. Yes, all from within your program, or DIRECT MODE. Includes manual. \$39.95

SYSTEM 3 The ultimate TOOLKIT! Editor, renumber, tape merge, auto line numbers, trace, search, delete, recover crash and more. \$29.95

magic stringsaver. Becomes part of your program. Allows INPUT/OUTPUT of alphanumeric DATA TO TAPE! 3 fantastic MODES with preferential SORTING and ASSIGNING of data. Includes manual. \$29.95

GALAXIANS Makes Space Invaders look second rate. BRAND NEW. \$19.95 GROTNIC WARS - WOW! 3-D effects. For those who have mastered invaders and \$19.95 Galaxians. GAMES PACK - Racing, Warlord and great \$17.95 Lunar Lander. Special 3 for BASIC TUTORIAL PACK. \$24.95 MACHINE LANGUAGE TUTORIALS \$24.95 (Both are a must) SCOPE New fantastic EDITOR \$15.00 SCOTE DEV. PAK EDITOR \$35.00 TOUCH TYPE TUTOR. A must for all \$16.95 computer addicts. Easy

SCREEN GENIE. Beaut \$16.00
NEW INVADERS GAME \$14.95
FOOLPROOF. Prevents crashes if wrong data
entered or wrong key pressed. NEWI \$16.95
MANY MORE. FREE POSTAGE
QUICK DELIVERY (ESP. INTERSTATE)
BANKCARD WELCOME

RUSH TO PJB SYSTEMS:

24A Simpson St., Bondi 2026 ATTENTION ALL APPLE, TRS80, PET, SYSTEM 80, SORCERER USERSI WE HAVE THE FANTAS-TIC EPSON RANGE OF PRINTERS.

Name			**************		-041001000001
Address		Augus + 6.4.0.000000000000000000000000000000000			
*********************	######################################		P/Cod	е	
Send me			. 400 02.004 - 14.111	1000×44×1004	
BANKCARD:	Quote	number,	expiry	date,	signa
ture.					

Spelguard Spelgaurd Spellgard

Spellguard — every proofreader's dream!

Spellguard is a software system for use with microcomputers that proofreads a text file typed into a word processor or text editor. Elaine Ray reviewed it for us, and not only did she find it an excellently organised and beautifully documented system, the copy she turned in having used it required the minimum of corrections!

SPELLGUARD makes me realise how far the microcomputing world has come since the era when Altair was number one and if you wanted a computer you built your own system. In those days, if a program worked at all, you were happy. Now we have software that works as well as mainframe programs. Spellguard is an example of the new standard — fully professional microcomputer software.

Spellguard was reviewed using an IMS International Series 8000 using 96 M hard disk system and twin double-sided double density disks. This program will also run under MP/M.

What Spellguard does

Spellguard's purpose is to help users find spelling and typographical errors. It is meant to work in conjunction with a word processor or text editor, but it operates independently on the text file itself. It should therefore be generally compatible with almost any other program which operates under CP/M to create an ASCII text file. I know that there are no problems with the Word-Star Word Processor or WordMaster Text Editor.

To describe the operation of this remarkable system, assume that you've created a CP/M text file using a word processor or text editor. Next you type "SP dilename", and CP/M loads and executes Spellguard, which in turn starts proofreading the specified text file. Should you wish not to proofread first off, you need only type in "SP". The Master Menu will prompt you to type the name of the file you want proofread, and the program assumes that every series of letters between spaces, numbers or special characters in the file is a "word" and compares it to the dictionary file. For example, "customer6" in a file causes "customer" to be compared to the dictionary, but "customer#six" causes both "customer" and "six" to be compared.

Each word is then determined to be a match or mismatch with the currently selected dictionary entry. If it is a match, nothing happens; if, however, it is a mismatch, it is remembered by the program for review after the proofreading has been completed. You can then review the mismatches one word at a time or all at once and do one of three things with them. If the word is a typographical error such as

Elaine M. Ray.

"threethings" or if it is a spelling error such as "compatable" you can change the last character of the word to a predetermined special character in the original text file. (The default character on my copy was "[" but I decided that I preferred "=".)

Once you've finished reviewing all the mismatched words, you can return to the word processor and use the FIND or SEARCH command to go directly to the words that need correcting. You simply have the word processor search for the special character that Spellguard implanted in the word.

The second thing you can do with a mismatched word is add it to your dictionary. Thus, as you use Spellguard you can tailor the 20 000 word dictionary that comes with the system. Don't think that 20 000 words is a small number, by the way, for as ISA remind us in the manual, an ideal dictionary would be large enough so that correctly spelled words only rarely caused mismatches, but it would still be as small as possible to save disk space, reduce running time and give as few incorrect matches as possible to words which are syntactically incorrect. Curious to see how big 20 000 words really was. I



proofread every text and program that the third contains the words source file I had at hand. The result, after proofreading 16 Megabytes of files, was a dictionary of 20 661 words (I did discard program variable names but added anything that could pass as an English word).

The third thing you can do with a mismatched word is ignore it. In virtually every document you will find mismatched words, such as proper names, that are spelled correctly but should not be added to your dictionary because they will probably never be used again.

After you have completed the review and decided to mark, add to the dictionary or ignore each mismatched word, Spellguard marks the text file, adds to the dictionary and returns you to CP/M upon your command. It will optionally, depending upon the number of words you have added, decide to "reorganise" the dictionary. I took this to mean a sort of some kind, in which case the only comment I can offer is that it is incredibly fast.

The procedures just described comprise the usual operational sequence, but Spellguard will do several other helpful things. The most important ones involve operations with dictionaries. You can combine two dictionaries so that a third contains all the words that occur in either of the two source dictionaries. This feature allows you to build a specialised vocabulary (i.e. a special dictionary) and then add it to a general dictionary such as the one furnished with the system. You can also subtract one dictionary from another so present in the first but not the second.

After using Spellguard on all my documents, I subtracted the original dictionary from the current one that contained my 661 additions. Since listing all or parts of dictionaries is another function of what the manual calls "dictionary management functions". I simply listed the remaining vocabulary. This allowed me to examine my added words, which in turn caused some reflection on some of the word pattern usage I saw. This is an aspect of using Spellguard that I had not expected but which I find quite valuable. The process of examining each word that was not in the original dictionary caused me to wonder whether some of them should be replaced by simpler, more common words. In fact I marked some words, not because they contained typographical errors or were misspelled, but simply because I wanted to replace them.

Another noticeable Spellguard characteristic is its remarkable speed. On the IMS International system with a 4 MHz Z-80 CPU and a hard disk, a 45-page. single-spaced legal document (20 066 words) was proofread in 41.2 seconds against a 20 661-word dictionary. Using a slower CPU or a slower disk system, the program would take more

Documentation

The manual is clear, complete and well organised, with a glossary of terms and a good index, and it goes into detail on setting up and operating Spellguard for the first-time user. I have never seen a microcomputer application instruction

manual which assumes so little and explains so much, clearly. The program allows you to type 'HELP' any time it expects a command. The HELP responses are clear and appropriate.

I praise the authors of the manual particularly for providing an excellent discussion of the program's limitations. Too often users of other programs are left with the chore of discovering them on their own. Five problem areas are discussed: (1) Spellguard cannot detect errors that are also real words. In fact a classic unintended example occurs on page 27 of the manual, where the word 'to' appears instead of 'so'. (2) The dictionary may contain errors. The first thought in my mind was the American spelling differences in the dictionary. In my copy, there are quite a few, but the Australian Distributors, S.I. Microcomputer Products P/L, will be supplying the Spellguard with the correct English spellings in the dictionary. You must simply make sure that you don't add any misspelled words to your dictionaries. (3) Hyphens and apostrophes cause problems and are dealt with individually. (4) Words that have more than 42 characters are flagged and need special handling. (5) The program does not distinguish between upper and lower case. On reflection upon this last point, it occurs to me that distinguishing between upper and lower case would serve no useful purpose, other than to ensure that the first word of each sentence was a capital letter — which is not the purpose of a dictionary.

The manual sums up by saying, "None of the foregoing discussion can be interpreted to mean that Spellguard eliminates the need for proofreading. Proofreading is required to make sure the document makes sense, has proper grammatical structure, verb tense, etc."

Ease of Use

I don't think any program could be much easier to use than this one. Every operation is 'menu-driven', in that a list of possible commands is presented, and the user selects the desired command by typing a letter or a number. The letters are mnemonics of the function they initiate and their numeric equivalents seem to fall neatly under your fingertips, making mismatch scanning fast and easy. Numerous little touches like this throughout the system make things

Another typical example is the menu prompt for changing between beginner and expert mode (expert mode is faster and has fewer messages to the user). The main menu prompt reads: "Change prompt level from 'beginner' expert'" when the system is in the

SPELLGUARD* can proofread 10,000 words in one minute

SPELLGUARD is a revolutionary new computer program that finds spelling mistakes and typographical errors in documents prepared with CP/M¹ or CDOS⁵ compatible word processors and text editors.

In less than one minute, SPELLGUARD proofreads 20 pages of text (10,000 words) and identifies all misspelled or mis-typed words based on its 20,000-word dictionary. After proofreading, SPELLGUARD first provides an alphabetised list of the words identified as potential errors. The operator judges each word as correct or incorrect. Correct words may be added to the dictionary. SPELLGUARD automatically marks incorrect words in the text with a special character. The operator can then use the word processor to easily find and correct them in the document.

Distributed by: S.I. MICROCOMPUTER PRODUCTS PTY. LTD. who can supply further details. Price: \$325 including manual (Trade discounts available)

*TM

Micro Computers From INDUSTRIAL MICRO SYSTEMS SERIES 8000: SYSTEMS WITH TIME PROVEN COMPONENTS

SERIES 8000

Regardless of the size of machine you choose, there's room inside for up to 256k of IMS RAM with memory management. And the integrated floppy disk capacity is pretty Impressive too — more than a million bytes per drive! You can start with a single 8" drive, then install one or two more when you need it — all in the same cabinet. The Serles 8000 System's power supply and disk controller are made with this kind of expansion in mind so growing is simple. And our Z-80 computers have features like serial parallel 1/0's, clocks, PROMS on board so that less slots are used on the S-100 12 slot motherboard, giving more space for extra RAM or special purpose boards.

Because the system is S-100 and CP/M based you can run all of the programs written for use with CP/M systems. (Like CBASIC, FORTRAN, COBOL, PASCAL, C, ALGOL, WORDSTAR etc). And you can go multi-user as well!

CALL US FOR MORE INFORMATION ABOUT THIS SYSTEM OR IT'S LITTLE BROTHER WITH THE 5" DISKS — THE SERIES 5000.



S.I. MICROCOMPUTER PRODUCTS PTY

GPO BOX 72 SYDNEY 2001 92 PITT ST SYDNEY (02) 2314091 2326804

Distributors: Mark Dewhirst, 428 St Kilda Road, Melbourne, VIC 3004. Tel (03) 26-5522.

Bruce Lipscombe Computer World, 98 Main Road, Moonah, Tas. 7009. Tel (002) 28-6288.

beginner mode, but reads "'expert' to beginner'" when the system is in the expert mode.

The program uses a 'default-table' for remembering information that is likely to remain the same from one occasion to the next, such as the name of the dictionary, the special character used to mark errors and whether you have a CRT or hard copy terminal. That is not too unusual, but Spellguard allows you to have three separate tables, which is unusual. Thus you can reconfigure the system by using one command to change from one set of defaults to another, which would be helpful if more than one person were using the system.

The only inconvenience I found is that the procedure for removing words from the dictionary is rather involved. First you have to create a dictionary of words you want deleted, then use the subtract function to remove them from your main dictionary.

Error handling

I didn't experience any problems with Spellguard's error handling. The exception would be problems that are due to the way that CP/M handles BDOS errors, which can't be altered by programs like Spellguard because control is never returned to the application

program. This could conceivably cause a dictionary to crash if it happened at the wrong time, but if there is one thing which the Spellguard gets across to the operator, it is that you should always back up your dictionaries. A very wise philosophy.

Support

Here ISA's self-appointed title of innovative is appropriate. Part of the support comes with the original purchase in the form of a maintenance program with two powerful features.

The VERIFY command is a self-checking feature designed to determine whether or not the Spellguard has been damaged or miscopied. According to the authors: "If there is a random error in a Spellguard program, there is less than one chance in one billion that VERIFY will fail to detect."

The other command, REVISE, allows the user to modify the original program using a special code. This means that non-technical users can type a code such as CNA AAB AAA KBA BOF KLC into REVISE to make a patch to Spellguard. Thus ISA can distribute updates on paper rather than on floppy disks.

Clearly ISA has thought out the requirements of customer support more completely than most vendors. The ISA

approach is further indicated by its "money back acceptance test period", the warranty and the service policy—an entire chapter in the manual is devoted to these subjects. ISA even includes a preprinted form to use in claiming a refund!

Summary

I think anyone using a word processor in a business or professional setting would find that, even at \$325, Spellguard will quickly pay for itself. When I first saw the price, I thought it was too high. But after using the program and reflecting on the value of reliable, professional-quality software as an addition to a microcomputer word processor system, I think it is well worth the price.

System Requirements

CP/M 1.4 or later

32K memory


Disk drive systems 400K or better

Available from:

- S.I. Microcomputers, 92 Pitt St, Sydney 2000 (02)231-4091
- Liveware, 15 Boundary St, Rushcutters Bay 2011.
- S.I. Melbourne, 428 St. Kilda Rd, Melbourne.
 (03)26-5522.
- The Electronic Circuit, 20 Duncan St, Fortitude Valley. (07)52-8455.

Price: \$325

48k RAM FOR \$295*



2716 (+5V) \$6.10*

Yes! We sell the TCT "Universal" Promboard (ETI-682.) Take a look at these prices!

	inc. tax	ex. tax
Complete kit	\$115	\$100
Board only	\$ 69	\$ 60
2716 (+5V,450ns)	\$ 7	\$ 6.10
Manual only	\$ 7	

TCT Micro Design Pty. Ltd.


P.O. Box 263 Wahroonga, 2076, N.S.W.

Phone: (02) 48-5388

GOODBYE STATICS


Just look at these kit prices for our 64k S100 Dynamic memory board.

	inc. tax	ex. tax
16K bytes	\$259	\$225
32K bytes	\$299	\$260
48K bytes	\$339	\$295
64K bytes	\$379	\$330
8×4116 (200ns)	\$ 40	\$ 35
Manual only	\$ 7	-



Please add \$3 for post and packing.

* Plus sales tax.




THE BESTKIND OF JOB I

It's obvious really. If you like doing it you're likely to do it better. So if you feel you'd enjoy working with electrical equipment, or radio equipment, or jet engines or marine engines and you meet the entry requirements there is likely to be a good job for you in the Navy.

If you don't know what you're good at, the Navy might well be able to find out for you. There are many cases where the Navy has discovered great talent in young people. You may have the kind of hidden talent which could lead you on

to great things in the Navy.

So if you know that you've got a lot to offer but you're not quite sure what it is. Or there is no opportunity to discover it where you are, a good chat with a



STHE JOB YOU DO BEST.

Navy Careers Counsellor maybe just what you need.

You may both uncover a great new talent. And that would be something to

be proud of.

Talk to a Navy Careers Counsellor. He'll tell you about today's Navy and the kind of men that it needs. It could be a proud moment for you both. So, pick up a phone now. Or write to G.P.O. Box XYZ in your state capital.

N.S.W.: Sydney 2121011, Parramatta 6351511, Newcastle 25476, Wollongong 286492. VIC.: Melbourne 613731. QLD.: Brisbane 2262626, Townsville 715253. S.A.: Adelaide 2121455. W.A.: Perth 3256222. TAS.: Hobart 347077, Launceston 314626. A.C.T.: Canberra 822333.



THE PRIDE OF THE FLEET IS YOU.



MASS STORAGE FOR THE MICRO

- Suits most 8-bit micro's
- Easy to install and operate
- Fully software supported Removable media
- Low cost .06c per byte Slashes back-up time
- Built-in 512 byte data buffer
- High speed LSI bit slice technology

The Cameo DC-500 subsystem from SME Systems brings mainframe storage capability to the micro user. Now you can handle large data bas applications previously possible only on mainframe systems.

Up to 4 hard disc drives. The Cameo DC-500 Disc Controller is an intelligent interface which enables most eight bit microcomputers to utilize up to 4 hard disc drives — a total capacity of 80 M bytes.

Fast built-in back up capability. Four minutes, that's all it takes to back up your data.

With the DC-500 you can have direct memory access (DMA) capability which means that any computer utilizing DMA is relieved of virtually all work associated with data transfer.

The DC-500 is **easy to install and operate**. It has its own power supply, is interchangeable with a wide variety of microcomputers and is adaptable to most cartridge disc drives.

Software I/O driver routines and/or complete operating systems are available for all popular micro's.

A complete ten megabyte (5 fixed plus 5 removable) subsystem costs \$5995 for your S-100, 6800, Apple or TRS-80 computer.

Dealer and OEM discounts available.



SME SYSTEMS ARE MANUFACTURERS AND DISTRIBUTORS OF Z80 S-100 MICROCOMPUTERS, PERIPHERALS AND BOARDS ETC.

22 QUEEN STREET, MITCHAM, 3132 VICTORIA TELEPHONE (03) 874-3666 TELEX AA37213

Advanced BASIC Part 2 — Chaining

Phil Cohen

Following the series on Back Door into BASIC, ETI has begun a series on Advanced BASIC for those who want to know where to go now. The first article of the series, 'Sorting', appeared in the June 1981 issue of ETI; this month Phil Cohen explains and illustrates 'chaining'. The language used is 8K Microsoft BASIC, and minor alterations will allow the included examples to run on almost any medium-sized personal computer system.

LET'S SAY you've got a list of items with a definite sequence — words in a word processor, or names in alphabetical order, for example. What's the best way to organise their storage in a program?

Easy, you say. Put them into an

array.

Okay, but what if you want to add one item to the list, but in the middle of the list. What happens? One approach is to find out where the item goes and move all the items after it down one position (assuming, of course, there's room in the array). This becomes very slow if you have a lot of items in the list.

Another way of doing it is to have a separate list of 'amendments' to the existing list and to check it as the main list is read out. This is okay if the number of amendments is very small.

One solution to the problem is to use what is known as 'chaining'. Each item in the list 'points' to the next item.

Perhaps the easiest way to explain this is with an example. The list we want to represent is:

1.1, 2.2, 3.3, 4.4

This is stored in the array A(5,2). The 5 gives us room to add one more item to the list and the 2 allows the storage of 1) the data, and 2) the location of the next item:

A(1,1) = 1.1A(2,1) = 2.2

A(3,1) = 3.3

A(4,1) = 4.4

The item after 1.1 is 2.2, and so

A(1,2) = 2Similarly,

A(2,2) = 3

A(3,2) = 4

Now 4.4 is at the end of the list, so we'll mark this by a negative number:

A(4,2) = -1

This couldn't possibly be the next location, since the array subscripts start at 0, and so the program will be able to recognise the end of the list. We also

START

10

SET I TO POINT TO START OF LIST

20

PRINT ITEM I

30

SET I TO THE VALUE OF THE CURRENT ITEM'S POINTER

40 CHECK FOR THE END OF THE LIST

Y

STOP

Figure 1. A program which allows the list to be printed in order.

need a 'pointer' to the start of the list:

S = 1

The following program will print the list defined above (see also Figure 1): 10 I = S

I is the current item. Point it to the start. 20 PRINT A(I.1)

prints the current item.

30 I = A(I,2)

sets I to the next element's location.

40 IF I > 0 THEN 20

repeats the process until all the items have been printed. When 4.4 has been printed, line 30 will set I = A(4,2), which is -1, and line 40 will 'trap' this as the end of the list.

Fine, we can read the list out - what

about adding items?

This is where it gets a bit cleverer—we don't have to move any of the data. All we have to do is to find a place for the data, point one of the list's pointers at it (which pointer depends on where in the list the new item is to be added) and then point the new item's pointer back into the list where it was 'broken'.


First of all, though, we have to find out if there's room. Remember, we have no way of knowing (yet) which locations hold data and which are unused (without going through the list each time, that is). What if we set the 'next item' part of the unused locations to 0. Then we'll be able to tell the locations from data, or from the 'end of list' marker (which is -1). The unused location in the above example was location 5, so

A(5,2) = 0.

Now see here



DUR 151/81



What we have to do to add an item, then, is

a) Look for an empty location (and STOP if there are none!)

b) Change the pointer of the item which comes before the one we want to add to point to the new item.

c) Set the pointer of the new item to

point to the item which will come after it.

Say we want to change the list to:

1.1, 2.2, 99, 3.3, 4.4

We set

A(2,2) = 5

A(5,1) = 99

A(5,2) = 3

The following program segment will add an item with value V after item L (see flowchart, Figure 2).

10 FOR I = 1 TO 5 20 IF A(I,2) = 0 THEN 50 30 NEXT I

40 PRINT "NO ROOM LEFT": STOP checks for empty locations (which have a pointer value of 0) and stops if there are none.

50 A(I,1) = V

I should be the number of the first empty location.

60 A(I,2) = A(L,2)

sets the pointer of the new item to where the pointer of the item was before it was pointing (whew!).

70 A(L,2) = I

completes the addition.

The following segment will remove item R. This is rather more tricky than the last program, as we have to find out which item is pointing at item R. It won't remove R if it's the first member of the list, by the way — this involves changing the value of S. It's easy enough to add a small section of program to check for this, though (see the full-sized example later in the article).

 $10\dot{I} = S$

the start of the list;

20 IF A(I,2) = R THEN 60 if the item I points at R, jump.

30 IF A(I,2) < 0 THEN PRINT

"NOT FOUND": STOP

If R hasn't been found by the end of the list then something's wrong!

then something 40 I = A(I,2)

50 GOTO 20

try the next one:

60 A(I,2) = A(R,2)

This takes care of the pointers in the list. All we have to do now is to mark R as being empty:

 $70 \, A(R,2) = 0$

Figure 3 shows the flowchart of the above program.

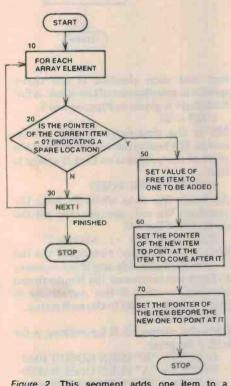
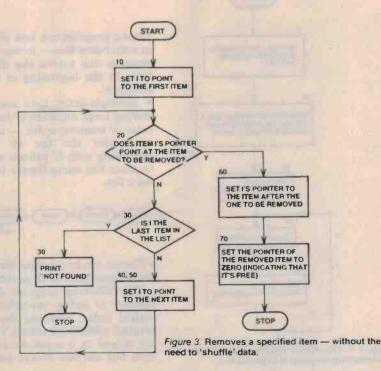



Figure 2. This segment adds one item to a specified position in the list.



Other points to note about chaining are:

- There's no reason why there should only be one list per array. All that's required is to have several 'start of chain' pointers (like S in the above example). Remember — one array takes up less room than two of the same total size.
- Several lists can share the same 'tail'.
 If this is a representation of two lists:



then there's no reason why they shouldn't be arranged like this

This sort of thing is useful for mailing list systems where some addresses would appear on several lists — members of a club who are also committee members, for instance. Their addresses would only be recorded once.

• List pointers can go in both directions: A(1,1) = 1.1, A(2,1) = 2.2, A(3,1) = 3.3A(1,2) = 2, A(2,2) = 3, A(3,2) = -1

A(1,3) = -1, A(2,2) = 1, A(3,3) = 2Using the A(1,2) pointers would cause the list to be read as

1.1, 2.2, 3.3

whereas using the A(1,3) pointers would cause it to be read as

3.3, 2.2, 1.1

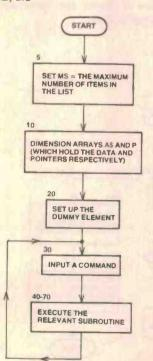
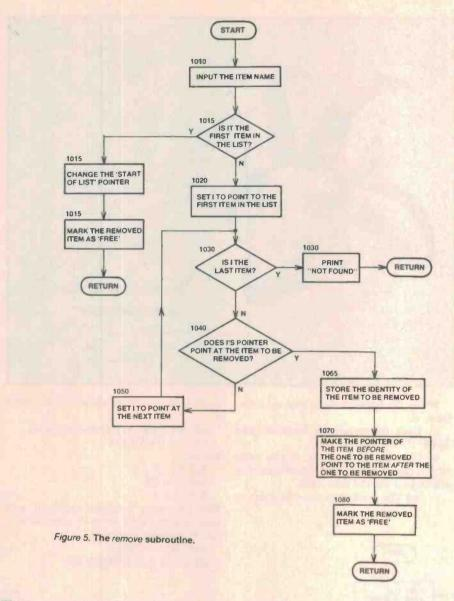


Figure 4. The main program. Flowcharts for the subroutines are given in Figures 5 to 7.



Thus a program can look through a list in either direction—in word processing systems this means the ability to 'go back to the beginning of the current sentence'.

 Multiple-entry lists are useful for storing large numbers of data in alphabetic or numeric order — the program can enter the list at the 'words beginning with C' pointer when trying to place the name Carter in an alphabetic list.



 Chains can be circular, for storing repeated sequences such as rotas.

The following program will store a number of string variables in alphabetical order, allowing the list to be printed, added to or edited. The pointers are stored in a separate array to the data but the two arrays are the same

size and each element of one corresponds to one element of the other. A full flowchart is given in Figures 4 to 7.

 $5 \, \mathrm{MS} = 50$

MS is the maximum number of elements. It's best to have it set right at the start of the program so that it's easy to find

10 DIM A\$(MS), P(MS)

A\$ holds the data while P holds the pointers. We will assume that all the elements of P are 0.

20 S = 1 : P(1) = -1 : A\$(1) = ""

This is the 'dummy' element of the list—in lists of variable size it is necessary to limit the minimum list length to one element, so that S has something to point to. A\$(1) is set to the null string.

30 INPUT C\$

C\$ is the command: R for remove, A for add, P for print.

40 IF C\$ = "R" THEN GOSUB 1000 50 IF C\$ = "A" THEN GOSUB 2000 60 IF C\$ = "P" THEN GOSUB 3000 70 GOTO 30

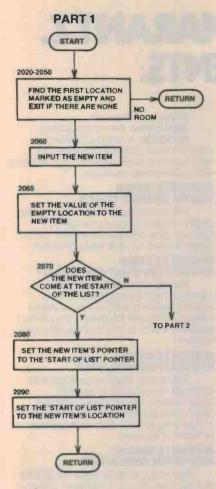
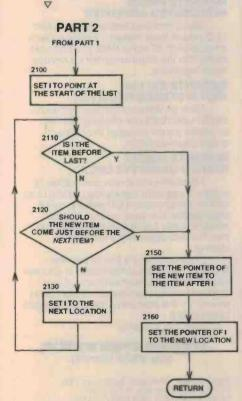


Figure 6. Add subroutine — this also checks to see if there's room.



executes the relevant subroutine and returns for the next command.

1000 REM REMOVAL SUBROUTINE

1010 INPUT "WHICH ITEM"; W\$ finds out which item to remove.

1015 IF A\$(S) = W\$ THEN SS=S: S = P(S): P(SS)=0 RETURN

checks to see if the first member of the list is the one to be removed. As the algorithm used in the subroutine can't handle this directly, this line grabs it when it occurs. SS is a temporary store for S—see line 1080 later.

1020 I = S

1030 IF P(I) = -1 THEN PRINT "NOT FOUND": RETURN

Since we're looking one item ahead — so that we can change the pointer which points at W\$— we look for the end of the list at the item after item I.

1040 IF A\$(P(I)) = W\$ THEN 1065 found W\$ in the next item? — then jump out of the loop. If not,

1050 $I = \hat{P}(I)$

1060 GOTO 1030

... try the next one. If W\$ has been found, these next two lines take care of the pointers:

1065 P = P(I)

1070 P(I) = P(P(I))

Now mark item I as being empty:

1080 P(P) = 0

P was a temporary store for the value of P(I), as we need this value at line 1080 but it has been changed by line 1070. Location I is now empty. The dummy location (see line 20) will not be removed by this subroutine, as line 1010 will not accept a null string and the routine cannot, in any case, remove the last item in the list — line 1030 would prevent it.

1090 RETURN

2000 REM ADD AN ITEM

First, find out if there's room:

2020 FOR F = 1 TO MS

2030 IF P(F) = 0 THEN 2060

2040 **NEXTF**

2050 PRINT

"NO ROOM": RETURN

F is now the location of the first free element of the array — if there are any.

2060 INPUT "ITEM"; W\$

2065 A(F) = W

This routine uses an alternative approach to the problem of dealing with the beginning and end of the list — the end causes problems for the REMOVE subroutine and this is why the dummy element was put in at the end. The beginning of the list will cause problems for this routine if we're not careful but we won't put a dummy element in the beginning as well — just to show the alternative approach. Instead:

2070 IF A\$(S) \(\circ\) "THEN
IF A\$(S) \(\circ\) W\$ THEN 2100

If the dummy element isn't the only one in the list and W\$ doesn't come first in the list, jump to 2100. The can be used to compare strings alphabetically in most comprehensive BASICs. If the version you're using doesn't have this feature you will have to write a short subroutine to do it. The IF ... THEN IF ... THEN construction causes the program to ignore the result of IF "" > W\$. If W\$ got past line 2080 then it must come just at the start of the list, so:

2080 P(F) = S:S = F 2090 RETURN

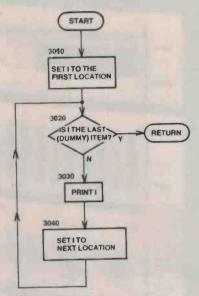


Figure 7. The list routine — the simplest of the three. Note how the addition of a dummy element makes this routine different from Figure 1.

However, if W\$ comes further down the list,

2100 I = S

2110 IF P(P(I)) = -1 THEN 2150 If the search reaches the end of the list,

W\$ must come last in the list. 2120 IF A\$(P(I)) > W\$ THEN 2150

If the next item is further down the alphabet than W\$, it must go in just after I (and before A\$(P(I))). If not, try the next one:

2130 I = P(I)

2140 GOTO 2110

Now add location F in the right place:

2150 P(F) = P(I)

2160 P(I) = F

2170 RETURN

Now for the simplest of the three routines:

3000 REM PRINT

3010 I = S

3020 IF P(I) = -1 THEN RETURN This prevents the dummy element from being printed, and ends the subroutine's execution.

3030 PRINT A\$(I) 3040 I= P(I) 3050 GOTO 3020

RARE ADDITIONS FROM MARANTZ. SLIMLINE COMPONENTS.



Rare: very valuable.
Addi'tions: the things added.
Ma'rantz: a range of ultra-high
performance Slimline Components
which blend state-of-the-art engineering
with operational versatility.

MARANTZ ST450 AM/FM STEREO TUNER

Electronic Gyro-Touch tuning and digital display enable precise and speedy station selection which can be servo-locked for drift-free operation.

MARANTZ EQ20 STEREO GRAPHIC EQUALIZER

Beautifully styled, the EQ20 provides highly personalised tone control flexibility with its ten detented slide controls per channel – the perfect finishing touch to any high quality audio system.

MARANTZ SC500 STEREO PREAMPLIFIER

Traditional Marantz performance in the all important first stage of amplification. Moving coil cartridge head-amp and different cartridge load inputs are just two of the comprehensive number of facilities.

MARANTZ SM500 DC POWER AMPLIFIER

Perfectly complements the SC500 and delivers 50 watts RMS per channel. Output is displayed on two large, peak responding power level meters.

MARANTZ PM350 INTEGRATED AMPLIFIER

Bass, mid and treble controls and LED power level meters, combined with an output of 30 watts RMS per channel, make this the ideal amplifier for normal listening levels.

MARANTZ SR1100 AM/FM STEREO RECEIVER

Slim, stylish and component width, the 30 watt RMS per channel SR1100 provides a new concept in compact audio sophistication.

MARANTZ SD5010 STEREO CASSETTE DECK

Forerunner to a new generation of superior cassette decks, the SD5010 has soft-touch controls, LED meters, metal tape facility, fine bias control and an electronically controlled linear skating mechanism operating the cassette drawer.

Shown are but a few of the new Marantz Slimline Components. If you see your hi-fi as an investment and, if you demand critical performance standards as well as the best value for money, listen to the future.

Listen to Marantz.

Now you're listening.

Distributed by MARANTZ (AUST.) PTY. LTD. P.O. Box 604, Brookvale, N.S.W. 2100 Telephone: (02) 939 1900 Telex AA24121 Melbourne (03) 329 7655 Brisbane (07) 446 478 Adelaide (08) 223 2699 Perth (09) 276 2944



No more wild crowd scenes featuring disco dancers and robots, it seems.

Sixth C.E. Show cancelled!

In a surprise move in mid-May, Riddell Exhibitions cancelled this year's Consumer Electronics Show, scheduled to be held at the Yennora Woolsheds in Sydney over July 20 to 26.

companies had 60 in the 1980 Show.

First held back in August 1976 in Sydney's Hilton Hotel, the show nearly four pavilions at Sydney's support and was closely associated

The reason given was insuf- Showground in Moore Park. The ficient bookings — only 34 Show started out as a hi-fi show for committed trade and public, along the lines of themselves, compared to nearly America's Chicago and Las Vegas electronics shows or the All Japan Audio Show.

For the first three shows our then grew year by year until it occupied sister publication Hi-Fi Review gave with the event. In 1979 the scope was broadened and ETI's July issue that year carried a Show Guide in a 228-page bumper issue. Whilst the bulk of exhibitors at the 4th C.E. Show displayed hi-fi and associated gear, there was much 'consumer' electronic equipment in evidence.

The 1980 Show had more exhibitors than ever before, but some who years were conspicuous by their absence. That trend clearly turned into a mass 'include me out' this

Various reasons have been advanced, from lack of promotional budgets of the size required to mount a stand at the C.E. Show to lack of interest by company managements. Certainly there was some rivalry amongst the big show exhibitors as to who could mount the 'most brilliant' stand in years past, and if a company couldn't mount an exhibit to match the had been prominent in previous brilliance of the Opera House then they risked looking second best. It's easy to understand the attitude of ... rather not be there than be second best'.





Sound safe.

Agfa SUPERFERRO-the sound safe-will record and store your music safe in sound, ready for when you want it. And we mean all the music. The outstanding performance of Agfa SUPERFERRO is achieved through the use of a particular form of ferric oxide particle that is uniform in shape and size. The second factor is an Agfa technique that enables more particles to be deposited per sq. mm of tape, with each particle separated and in line to eliminate cross-over interference.

The advanced technology of the SUPERFERRO tape results in five big improvements:

- 1. Reduced background noise.
- 2. Better maximum output level.
- 3. Improved dynamic range.
- 4. Improved high frequency output level.
- 5. Reduced harmonic distortion. In addition, Agfa SUPERFERRO cassettes feature a special mechanism for improved running properties.

Agfa SUPERFERRO-the sound safe you can bank on for outstanding performance.







Psst. Want a hot tip?

Think for a moment about the single most important element between your record and your ears. The cartridge.

Too often its the forgotten component even in expensive component stereo systems. That's sad.

A low-fi cartridge not only robs you of your stereo investment, it steals part of every record you buy, usually the "presence" and "definition" of the original recording.

Sony would like to recommend a sure thing. The Sony XL-55 Pro moving coil cartridge.

It's a highly original cartridge proved by exacting studio tests and critical home listening trials.

The moving coil cartridge, as compared with the moving magnet type of cartridge, uses a direct voltage generating system that obtains superior sound with extremely low distortion. Output voltage is very low and either a head amplifier or step-up transformer must be used. Sonv's HA-50 Head Amplifier offers extremely low-noise amplification for virtually all kinds of MC (Moving Coil) cartridges.

Sony's unique method of generating voltage in our XL-55 Pro is based on a simple figure-8 coil. Output is double that of conventional round coils.

To harness resonance, we adopted an extremely intricate three-layer cantilever mechanism. Tracking is sure and precise.

Specifications

Type: Output voltage:

NAB (lkHz, 5cm sec, 45°)

Moving-coil

Frequency response: Channel separation: Channel balance:

10-50 000Hz More than 30dB (lkHz) Less than IdB (lkHz)

DC resistance: Impedance: Load impedance: Compliance:

40Ω (lkHz) More than 40Ω 15x 10°cm dyne

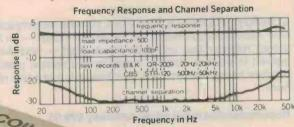
1.5-2.5g (recommended value 2.0g) Tracking force: Elliptical (0.3x 0.8 mil) Nude diamond Type of stylus: 22g (including the shell) Weight:

Installation dimensions: EIA

Design and specifications subject to change without notice.

Sony's top-of-the-line XL-55 Pro MC cartridge and the more economical XL-44 and XL-33 cartridges will surely change your listening life.

As only Sony can.



XI-55 Pro

SONY

BONE FONE

SPECIAL OFFER — EXCLUSIVE TO READERS OF ETI

CONVOY INTERNATIONAL PTY LTD were recently appointed sole Australian distributors for the BONE FONE — an AM/FM stereo receiver that you wear like a scarf — and they have agreed to make a number available at a special price to ETI readers to promote the unit as it has only just been released here.

Recommended retail price: normally \$79.95





Please supply	Bone Fone(s)
	plus \$2.50 each post and handling.
	Postcode

(Please allow up to four weeks	

The BONE FONE is an AM/FM stereo receiver constructed so that you can wear it like a scarf. The integral speakers provide stereo sound that the manufacturer claims is heard, or rather experienced, through your body by 'bone conduction'. The BONE FONE, unlike headphones or earpieces, does not block out external sounds. If you're active in any sport — jogging, ski-ing, cycling, horse riding, skating, etc — the unit can be secured by straps that permit free body movement. You can wear the BONE FONE whilst working, gardening or mowing the lawn — or just relaxing. The BONE FONE is powered by four penlight batteries. The sleeves may be changed (various colours available); a blue lycra spandex sleeve is supplied with these units.

The unit is warranted by Convoy International for 90 days after purchase and is supplied with a bone-shaped storage bag, straps, warranty card and instruction booklet.

OFFER CLOSES 30 SEPTEMBER

NOTE: This offer is made by Convoy International Pty Ltd and ETI is acting as a clearing house for orders only. Cheques or money orders should be made out to Bone Fone Offer and sent to:

ETI/Convoy Bone Fone offer ETI Magazine 15 Boundary St Rushcutters Bay NSW 2011

We will then process the order and pass it on to Convoy, who will send you the goods. Please allow up to four weeks for delivery. Offer expires 30 September.





If your present tobacco just doesn't deliver the satisfaction you want, then roll a Cannon.


A rich new blend of medium dark cigarette tobacco that's just a little bit stronger.

Cannon, for the taste you're missing out on now.

CANNON. SLIGHTLY STRONGER.



Sooner or later you'll need a Gregory's.



Portable video system from Sanyo

Sanyo Australia has added a portable Beta format video recorder system to its range of video equipment.

The system consists of a VTC 3000P portable recorder, a VRF 300P tuner/timer unit, an ac adaptor, a VBT 300 rechargeable battery pack, and a VCC 350P colour video/sound camera.

The VTC 3000P recorder has audio dubbing facility and a timer standby function. The recommended camera is equipped with Sanyo Australia Ptv Ltd. 225 Miller an optical viewfinder and a zoom St, North Sydney NSW 2060. (02) lens with rangefinder, but the Sanyo 436-1122. VCC 545P colour video/sound camera is also available as an alternative with electronic viewfinder for monitor playback.

When used as a home video system, the tuner/timer unit offers automatic recording over a oneweek period — five programmes on any channel. The VRF 300P tuner has UHF/VHF 12-channel selection with soft touch controls.

Recommended retail prices are: VTC 3000P portable recorder including carry case; VRF 300P tuner/timer -VAR 300 ac adaptor - \$159; VCC 350P colour camera - \$999; VBT 300 rechargeable battery pack

For further information contact



Toshiba releases 'Mini-Component'

Toshiba's SK-02 L-Component, designated 'little brother' to their SK-01 unit, combines an amplifier, AM/FM tuner and cassette deck in one stylish package measuring only 350 x 308 x 160 mm.

The SK-02 can be mounted directly on to a wall, or placed on a shelf, in a cabinet, on another piece of furniture - the 'L' in the designation is said to represent 'layout freedom'

The SK-02 has sleek modern lines, carefully spaced controls, and

a brushed aluminium finish, and features metal tape compatibility, a 'Music Track Skipping Selector' (MTSS), and a Dolby noise reduction system.

Any Toshiba dealer can provide more information on the SK-02 L Mini-Component.

Hitachi's Triple Cube

Hitachi have recently introduced what they claim to be the ultimate in hi-fi housing versatility, their 'Triple Cube' system.

of each other, as in the photo; the record storage cabinet can be placed quite separately from the other two units; or the three units may be placed alongside each other and fastened to a wall at a convenient height for operation. The loudspeakers could then be placed on the floor at each end of this horizontal configuration. Each unit of the series is also available separately, plus matching loudspeakers.

The cabinet modules are finished in simulated black ash, and the main cabinet will house any amplifier, tuner or cassette deck from the Hitachi slimline range, including the new FT 10RM tuner and the HT 10RM turntable.

An RM 1000 remote control unit is also available, which enables the hand-held RB 1000 transmitter unit with its 28 push keys to control the turntable, amplifier, tuner and cassette deck - all from the comfort of your armchair!

Each cubical unit is approximately 475 mm wide, 375 mm high

This equipment consists of three and 400 mm deep, while each of the cubical units which may be stacked loudspeakers is 254 mm wide, in a variety of configurations as best 470 mm high and 264 mm deep. suits your available space and taste. There is considerable space for The units may be stacked on top both disc and cassette storage.



Telex your tape recorder?

Telex Communications Inc. are now marketing what they call a new 'tape transport' - that is, a motor unit for tapes that is compatible with the Telex RP85 record/play preamp.

three-motor unit which accepts reels up to 101/2" (267 mm), and is available for 3.75 and 7.5 ips or 7.5 and 15 ips in 120 V/60 Hz or 240 V/ 50 Hz versions. One, two and fourchannel systems are available.

Amongst many other features, the 3000 has a variety of interchangeable head configurations from half track/single channel to quarter track/four channel. These are easily mounted on a heavygauge assembly plate which will accommodate up to four heads.

Suggested user price for the 3000 series tape transport begins (!)

The 3000 series transport is a at US\$1950, and further information may be obtained from Ron Taylor, Telex Communications Inc, 9600 Aldrich Avenue South, Minneapolis MN 55420, USA.




Test engineers to go automatic?

The North Ryde division of AWA, of which Mr. Barry J. Leather was recently appointed Instrumentation Department Manager, has designed and developed a new automatic audio transmission test system, claimed to set new standards for automatic monitoring and testing of mono or stereo sound transmission chains and associated equipment.

The S1100 is said to measure up parameters and report in approximately 3.5 seconds on sound and television broadcasting chains, telecommunications systems, bearer links and tape recorders, and can also be used during equipment production. This kind of testing is at present carried out manually by an engineer, but this automatic equipment is claimed to take over many of the duties of such an engineer.

Parameters tested include receive to 43 significant transmission absolute level, frequency response, total harmonic distortion, intermodulation distortion, RMS noise. stereo crosstalk and phase, peak level, wow and flutter, quasi-peak noise weighted and unweighted.

> For more information contact Brian M. Carey, Commercial Public Relations, 157 Walker St, North Sydney NSW 2060. (02)929-4911.



Two Sanyo 'bookshelf' hi-fi systems

Sanyo's new System 8 and System 10 hi-fi systems are both compact and slimline and incorporate an amplifier, tape deck, tuner and matching speakers.

The System 10 amp is 22 W RMS per channel with loudness contour control, volume, bass and treble controls. The AM/FM tuner has a five-LED signal strength meter, FM/Auto muting, fly-wheel tuning and a LED FM stereo indicator. The tape deck has bias and equalisation settings for all tape types, LED level meters, line/mic input selector and dual rotary input controls. The speaker system is a highperformance two-way type incorporating a 10 cm free-edge woofer and a cone tweeter. Rrp is \$886.

The System 8 output is also

22 V RMS per channel, and the amp has a subsonic filter, loudness control and LED function indicators. The AM/FM tuner has a fivepoint LED signal strength indicator, LED tuning indicator and a large tuning scale. The tape deck is equipped with Dolby, metal tape facility and LED record level meters fitted with separate left/right level controls. The speakers are similar to those in the System 10. Rrp is \$775.

For further information contact Mr. R. Hopwood, Sanyo Australia Pty Ltd, 225 Miller St, North Sydney NSW 2060. (02)436-1122.



The Mordaunt-Short Carnival Series 2 200 mm two-way system sells for a

Mordaunt-Short speakers from **Concept Audio**

As a result of a recent agreement with Mordaunt-Short Ltd of the UK, Concept Audio will shortly be marketing Mordaunt-Short loudspeakers throughout Australia.

Sales of speakers in the UK, their country of origin, are claimed to have reached unprecedented levels, and business in the USA has become so brisk that Mordaunt-Short have also established their own corporation there.

Concept claims that Mordaunt-Short speakers will be the most competitively priced fully imported speakers on the Australian market, citing the Carnival Series 2, an 8" two-way, finished in genuine walnut,

Mordaunt-Short as an example at \$398. The Pageant and Festival Series 2s and the newly released Signifers will complete the Mordaunt-Short range and will also be competitively priced.

Full reprints of world-wide reviews of Mordaunt-Short speakers are available on request, plus a fully descriptive catalogue, from Concept Audio Pty Ltd, 22 Wattle Rd, Brookvale NSW 2100. 938-3700.

New 'state of the art' Telex wireless microphone system

Telex Communications Inc. has introduced a VHF wireless microphone system utilizing new diversity reception circuitry.

shifted by the receiver for the best XLR-type connector. signal-to-noise ratio. The system is unique diversity circuitry.

of a package of cigarettes, this when desired.

The Telex FMR-1 operates as a transmitter is easily concealed conventional FM wireless micro- under clothing. A standard LEMO phone receiver when only one connector accepts the extremely antenna is installed, and auto- small Telex WLM-100 electret matically operates as a dual diversity lavalier microphone. A four foot receiver when two antennas are (1.22 m) adaptor cable is provided with each belt-pack transmitter for The combined signal of the instant adaptation of any low two antennas is automatically phase impedance microphone with a male

The Telex WHM-300 Handheld so effective against switching noise Transmitter/Microphone is lightand the common problem of 'drop- weight and extremely slim, and out' or 'picket fencing' that Telex there are no unsightly antenna has applied for a patent on the protrusions or trailing wires. Both a ball screen and slotted head screen A belt-pack transmitter, WT-100, are supplied with each unit to is battery powered; roughly the size instantly change the appearance



operates system in 150-174 MHz range and is crystalcontrolled single frequency. A full Ron Taylor, Telex Communications line of accessories is available, Inc, 9600 Aldrich Avenue South, including a log periodic antenna Minneapolis MN 55420, USA.

The Telex wireless microphone with high, unidirectional gain useful the in large stadiums and auditoriums.

For further information contact

MUSIC FOR YOUR EARS— CHANGE FOR YOUR POCKET

A budget loudspeaker is usually just that — cheap cabinet construction and poor quality drive units thrown together with little thought to the original aim - the faithful reproduction of music.


In the DM10, B&W have utilised all their in-house resources computer optimised drive units, a new crossover unit and craftsman built wood veneer cabinet.

In fact the same care and attention found in all B&W loudspeakers. Long ago B&W realised that all facets of construction including drive units and cabinets had to be under their own control. That's why the DM10 is fully imported into Australia and a solid 5 year warranty assures trouble-free listening. Hear and see the B&W DM10 at these dealers.

LOUDSPEAKERS

Distributed by Convoy International Pty. Ltd. 4 Dowling Street, Woolloomooloo, NSW 2011 Telephone: (02) 358 2088

Available from: N.S.W. — Leisure Sound City • Artarmon • Parramatta. 29 1364 • Russin Electronics, Ashfield. 799 2421 • Duty Free Travellers Supplies, Sydney. 290 1644 • Dave Ryall Electronics, Dee Why. 982 7500 • Singleton Hi Fi, Singleton. (065) 72 2793 • Springwood Hi Fi, Springwood. (047) 51 3091 • Pitmans, Wagga Wagga. (069) 25 2155 • Wollongong Hi Fi, Wollongong. (042) 28 3773. ACT — Duratone Hi Fi, Phillip. (062) 82 1388. VIC. — Tivoli Hi Fi, Hawthorn. (03) 818 2872 • Steve Bennett Audio, Geelong. (052) 21 6011 • Boon Sound, Wodonga. (060) 24 3388. QLD. — John Gipps Stereo, Brisbane. (07) 36 0080 • Mackay Audio Centre, Mackay. (079) 575 035 • Premier Sound, Rockhampton. (079) 27 4004. S.A. — Soundcraftsman, Hawthorn. (08) 272 0341. W.A. — Audio Distributors, Mosman Park. (09) 384 5455 • Audio Centre, Perth. (09) 322 5177. TAS — Bel Canto, Hohart. (002) 342 008 (09) 384 5455 • Audio Centre, Perth. (09) 322 5177. TAS - Bel Canto, Hobart. (002) 342 008.



10000KM Radio Australia or European stations: it's all the same to these brilliant receivers!



0.5/30 MHz Receiver

The most widely used communications receiver IN THE WORLD! Yaesu's famous FRG-7 covers all MF & HF bands (from 500kHz through to 30MHz) with outstanding sensitivity and selectivity. It uses the famous 'Wadley Loop' principle for superb stability. And now you can really save with the FRG-7! Our huge bulk buying has enabled us to slash the price! But hurry: this special price can only last for the current shipment.



The brilliant

If you want the most up-to-date shortwave communications receiver in the world, you want the Yaesu FRG-7700SW. Complete short wave band coverage, with ease of operation the others only dream about.

- Digital frequency display (also shows the time!)
- One dial pre-selector
- Timer for recording, etc
- Optional memory unit for instant popular frequency recall (up to 12 channels)
- Can be operated from 12 volts DC (240V AC normal) If you're serious about short wave monitoring, you can't go past this superb piece of solid state craftsmanship.

Cat No D 2841

Optional memory unit: Store & instantly recall up to 12 channels.\$ 145.00 Cat. D-2842

Optional Antenna Coupler/Attenuator: Get the most from your receiver. Cat. D-2843 \$69.50

(Saturday: 9am till 12 noon)
BRISBANE: Half hour earlier.
ANY TERMS OFFERED ARE TO
APPROVED APPLICANTS ONLY





613 Princes Hwy 818 George St 531 Pittwater Rd 147 Hume Hwy 162 Pacific Hwo

396 Lane Cove 30 Grose St 125 York St

648 0558 546 7744 211 3777 AUSURN BLAKEHURST BROOKVALE 93 0441 642 9822 GORE HILL 439 5311 888 3200

NORTH RYDE 683 1133 290 3377 61 1896 SYDNEY WOLLONGONG

ACT 96 Gladstone St 166 Logan Rd 842 Gympie Rd 60 Wright St 399 Lonsdale St

656 Bridge Rd Cnr Dandenong & Springvale Rds Cnr Wharf St &

Albany Hwy 414 William St

FYSHWICK 80 4944 BURANDA 391 6233 CHERMSIDE 59 6255 ADELAIDE MELBOURNE 212 1962 67 9834 RICHMOND 428 1614

SPRINGVALE 547 0522 CANNINGTON 451 8666


328 6944

PERTH

Mail Order Centre: PO Box 321, North Ryde 2113, Phone (02) 888 3200

28 3800

Introducing the Bose 901 Series IV Direct/Reflecting speaker.



No more power limit. Period.

The new Bose 901® Series IV loudspeaker has a new, all-aluminum helical-wound voice coil that virtually eliminates the heat build-up prob-

lems normally associated with driver failure. So Bose has removed all power limitations for home use. Yet you can still drive the speakers with as little as ten watts per channel.



Also, there are new equalizer controls that let you compensate for variations in room acoustics and speaker placements. The Bose 901* IV speak-

ers give you life-like, spacious sound unmatched by any other speaker.

BUSE

BOSE AUSTRALIA INC., 11 MURIEL AVENUE, RYDALMERE, NSW 2116. TELEPHONE (02) 684-1022, 684-1255.

Channel King

COLOR CROSSFIRES - MODELS CX9 to CX28

Six models to choose from. The aerials take over where the colorays leave off. The famous Color Crossfire series set a standard for superior broadband performance. Of logical periodical design, utilising the Channel Master Energy Abosrption principle to put more elements to work for flatter response, higher gain and directivity across the VHF TV/FM spectrum.

Also available from Channel King is an extensive range of hardware Cables, Amplifiers and M-A-T-V Distribution Equipment which can be seen at our show-

> 1117 Burwood Highway, Ferntree Gully, Victoria 3156 Telephone (03) 758-9111

POLOGY

RADIO PARTS GROUP NEW SHORT FORM SEMICONDUCTOR CATALOGUE WAS LATE IN PRODUCTION. THE PROBLEM HAS NOW BEEN OVERCOME AND WE CAN NOW OFFER THIS CATALOGUE EXSTOCK.

RADIO PARTS GROUP PRESENTS

THE ALL NEW R.P.C. • SEMICONDUCTOR SHORTFORM CATALOGUE BY PRODUCT CATEGORY • \$1.50 per copy INCL. POSTAGE


This catalogue is complete with a comprehensive price list, and quantity discount levels on all semiconductor devices stocked.

ADIO PARTS GROI

562 Spencer Street, West Melbourne, Phone (03) 329-7888 1103 Dandenong Road, East Malvern, Phone (03) 211-8122

Hold your P.C. board in any position ... and LOCK IT THERE with the new





Rotates and locks in 45° increments.

Tilts and locks at 4 angles - vertical, 45° - 90° - 120°

Offers 200mm of vertical adjustment to the work height.

Has a heavy cast iron base with bench mounting holes as option.

Retains the quick load facility of spring mounted arms to hold the P.C.B.

Offers cross bars to 750mm for large or multiple board work using extra sets of arms.

FOR FURTHER INFORMATION CONTACT:

(02) 546-6144 ADELAIDE, S.A. (08) 223-2261

SYDNEY, N.S.W. BRISBANE, QLD. (07) 221-1933 (079) 27-3370 TOWNSVILLE, QLD. HOBART, TAS. (077) 71-3448

(002) 34-2811

PERTH, W.A. (09) 381-4155

ROCKHAMPTON, QLD. LAUNCESTON, TAS. WELLINGTON, N.Z. (079) 27-3370 (003) 31-5545 85-9578 85-9578 AUCKLAND, N.Z. 57-4037



70022

Peak Performance Redefined A Triumph of Beauty and Technology

To carry the Nakamichi logo, a recorder must have special qualities. The 700 ZXL Computing Cassette deck is such a deck.

A marriage of classic beauty and technology is the essence of the 700 ZXL. Designed for the devotee of art as well as of music, the 700 ZXL will surprise you in its simplicity. All critical functions are carried out for you by computers.

carried out for you by computers.

For example, the time honoured art of user adjustment of a recorder to match each type of tape required test equipment and access to the right internal controls taking time and experience. But not with the 700 ZXL — its inbuilt A.B.L.E. auto calibration processor perfectly adjusts all

four major recording parameters — azimuth, bias, level and equalisation for the tape you are using to achieve a 24 kHz response — and all with the touch of a button!


And with the 700 ZXL's new subsonic encoding technique, true error-free random access to any program on tape is now a reality.

Is now a reality.

And with Nakamichi's DiffusedResonance transport, discrete 3 head technology, electronic tape counter,
50 dB range digital level meters and an optional remote control for all transport and RAMM functions, the 700 ZXL is truly a triumph of beauty and technology.

For complete information on Nakamichi's 700 ZXL Computing Cassette Deck, see your nearest dealer or write to Convoy International Pty Ltd, 4 Dowling Street, Woolloomooioo 2011.







Technics SB-10 speakers

Louis Challis gives the SB-10s the accolade of being "the finest Japanese loudspeakers I have yet heard". What more needs to be said?

Louis A. Challis

EVERY MANUFACTURER of loudspeakers will tell you that they are the weakest link in the reproduction chain of a hi-fidelity system. Most manufacturers, when releasing their latest or greatest loudspeaker, will claim that this product finally overcomes the deficiencies plaguing previous models.

On this rare occasion the manufacturer does not speak with a forked tongue; there is definite substance both in the claims made for the Technics SB-10 speakers, and more particularly in the subjective and objective results achieved.

In January of this year we discussed in ETI the extent to which the Japanese speaker manufacturers have been carrying out research work along parallel lines to English loudspeaker manufacturers. Matsushita Electric have undoubtedly been at the forefront of the Japanese manufacturers in developing their laser/holography and finite element method of loudspeaker enclosure analysis to determine the modal characteristics, not only of the cabinets but more significantly of the all-important loudspeakers themselves.

The approach

Technics' approach to this problem has been a little different from that of either K.E.F. or B & W in the United Kingdom, or for that matter from other Japanese manufacturers, the majority of whom have tended to stay with the conventional concept of a loudspeaker.

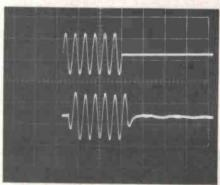
Technics' engineers decided that in order to achieve a true piston-like motion for a loudspeaker, the basic design philosophy used in the past of having a paper cone, a conventional voice coil and a conventional small magnet assembly would have to be discarded.

The conical shape of the conventional loudspeaker has never really been a virtue and had always resulted in speakers whose cones could be readily induced into resonance at one or more frequencies. These resonances cause poor linearity and destroy high-fidelity performance. Technics' aproach to this problem was to change from the basic concept of a cone to a flat diaphragm with strength and rigidity substantially better than in any loudspeaker previously constructed. They discarded such principles as aluminium or polypropylene stiffened fibre cones in preference to a material developed by the aircraft industry in the form of an aluminium honeycomb structure.


By using an axially symmetrical structure of honeycomb formed into a spirally wound disc with flat stiffening plates above and below, they were able to achieve a stiffness which is almost one hundred times that of comparable paper cone diaphragms. The primary fundamental resonance frequencies were then transposed up to the kilohertz region for the woofer.

The drivers

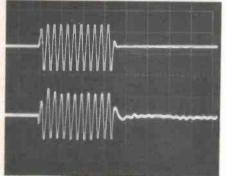
Obviously this approach could still create problems if the voice coil were considerably smaller than the diameter of the speaker diaphragm. To overcome this problem Technics developed a speaker voice coil with a diameter of 160 mm, which provided balanced drive to the face of the honeycomb speaker disc. A typical cross-section of the low frequency driver is shown on page 125' (for the 32 cm honeycomb disc woofer)



100 Hz (20 ms/div.)



1 kHz (2 ms/div.)



6.3 kHz (0.5 ms/div.)

Tone burst response of Technics SB-10, Serial No. BA0J20B008 (for 90 dB steady-state SPL at 2 m on axis). Upper trace is electrical input; lower trace is loudspeaker output.



and this shows how the resonance problems were minimised and the total voice coil power dissipation rating increased as a result. The 80 mm midrange driver is built on the same principles but the voice coil here is a more conventional 50.5 mm in diameter. The mid-frequency driver covers the frequency range 450 Hz to 5 kHz, and the top end of the response is provided by a leaf tweeter whose frequency response extends to beyond 100 kHz.

The top end of the frequency response must have caused Technics' engineers a great deal of concern and possibly even anguish. They had to produce a 'state of the art' solution that was efficient, provided a flat frequency response, low distortion and good dispersion.

The leaf tweeter that resulted is unusual, for Technics have developed a tweeter which provides a remarkably flat on-axis response. The frequency response extends to beyond 20 kHz—the upper frequency with which we are

normally concerned — and Technics claim that it works all the way to 120 kHz, which is way up above the range of human hearing. This tweeter makes use of a patterned polyimide film diaphragm with a heat-resistant aluminium voice coil to achieve a device with the characteristics of a ribbon tweeter but the impedance of a more conventional loudspeaker. As no transformer is required to match the tweeter to the rest of the system, phase and transient limitations are positively minimised.

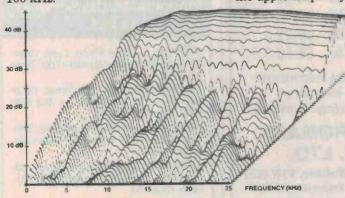
The loudspeakers

The SB-10 is an attractive loudspeaker system, featuring a black-lacquered, veneered cabinet with the same finish on all six faces. The front grille features an open-weave black cloth over a frame which latches into four sensible recessed catches on the front face. Behind this grille a tweeter and a separate midrange frequency contour control are located, which provide up to a nominal 20 dB of mid-range and high frequency attenuation in reference to the flat response setting.

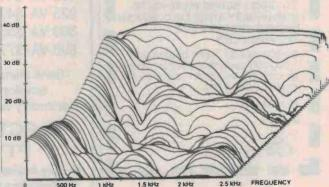
In addition to these two front-panel controls the designers have incorporated three separate self-powered protection circuits for the woofer, midrange and tweeters, so that in the event of excessive voltage drive the speakers are protected from an untimely demise.

The back of the cabinet features a simple pair of screw terminals in a recessed plastic moulding, which regrettably do not accept the conventional banana plugs I believe most users would prefer.

The speakers themselves have a particularly high standard of finish, incorporating not only the aluminium-faced honeycomb structure of the disc




Spectral decay plot to 25 kHz.



Spectral decay plot to 2.5 kHz, covering the bass and mid-range regions.





Using advanced winding technology, ILP Toroidal Transformers have only half the weight and height of their laminated equivlents and are appreciably more efficient. Induced hum is reduced by a factor of ten. Supplied with rigid mounting kit with centre bolt, steel and neoprene washers.

30 VA \$18.49 \$2.08 S.T. 50 VA \$23.27 \$2.62 S.T. 80 VA \$25.04 \$2.82 S.T. 120 VA \$29.39 \$3.31 S.T. 160 VA \$40.00 \$4.50 S.T. 225 VA \$47.99 \$5.40 S.T. 300 VA \$55.89 \$6.29 S.T. 500 VA \$77.36 \$8:70 S.T.

Send stamped, addressed envelope for a list of secondary windings available.

ELECTROMARK PTY, LTD.

40 Barry Avenue, Mortdale, NSW 2223 SA: Sonics Sound, Holden Hill, SA 5088

Verbatim.



MINIDISKS

Verbatim, the world's leading producer of minidisks, makes the widest range of minidisks available for word processing and data processing applications. Intent on maintaining this position of leadership, we constantly strive to make our minidisks even better.

Each Verbatim minidisk is equipped with a hub reinforcing ring to aid in registration, reduce errors and give better alignment repeatability. Our dual-sided, double density minidisks offer users higher storage capacity. Our new plastic box makes our minidisks easier to use, safer and more convenient to store. Our testing standards go beyond the industry standard because we insist on Verbatim being the industry standard of excellence.

Try new Verbatim disks for the performance of a lifetime.

"We play it back, Verbatim"

Magnetic Media Services Pty. Ltd.

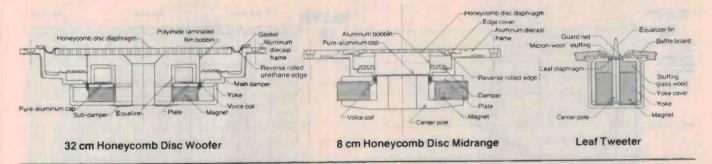
SYDNEY: 5 Apollo Place, Lane Cove, NSW. 2066. Phone (02) 428-1100. Telex AA22703.

MELBOURNE: 100 Park Street, South Melbourne, Vic. 3205. Phone (03) 699-9688. Telex AA 35968.

BRISBANE: 123 Leichhardt Street, Brisbane, QLD. 4000. Phone (07) 229-1941. Telex AA42367.

CANBERRA: 25 Lonsdale Street, Braddon, ACT. 2601. Phone (062) 48-6751. Telex AA22703.

5000 review



but also the frames round the speaker basket. This finish is so good that many users may wish to discard the grille in order to impress their friends with the speakers!

On test


The objective testing proved exciting, as the SB-10s exhibit a remarkably flat frequency response which extends from below 35 Hz to beyond 20 kHz. The onaxis tweeter response in particular is remarkably smooth, whilst at 30° to the main axis it is still only 6 dB down at 20 kHz. The off-axis response does exhibit some interaction between the tweeter and mid-range unit, but the ripples that result come from the interaction of the two halves of the driver's phase responses as one moves to one side or the other.

The phase response of the SB-10 is remarkably smooth and shows how well the honeycomb disc speakers overcome the phase problems and the normal cavity effect created by the conventional cone loudspeaker.

The speaker's fundamental resonance occurs at 43 Hz, with a fairly significant rise in impedance, approaching 30 ohms. This value drops down to a stable 6-7 ohms in the 100 Hz region and then fluctuates between 16 ohms and 8 ohms across the



The 'axially symmetric' honeycomb core of the driver diaphragms compared to normal 'linear' honeycomb structure. The honeycomb core is sandwiched between thin aluminium sheets.

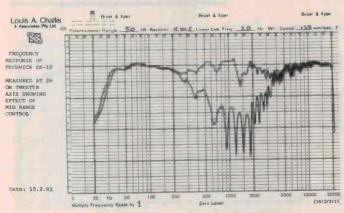


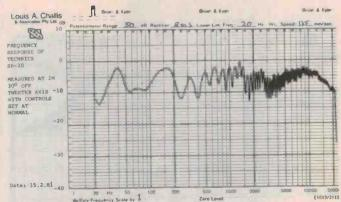
Illustrating how the range of 'pistonic motion', and thus frequency response, is increased by nodal drive.

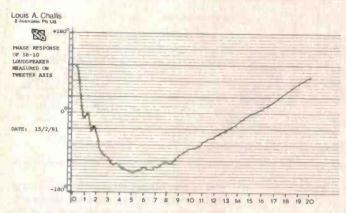
rest of the range. Whilst the mid-range and tweeter contour controls do enable one to change the characteristics of the loudspeaker, it is questionable whether anybody would really want to make use of the controls because of the resulting non-linearity.

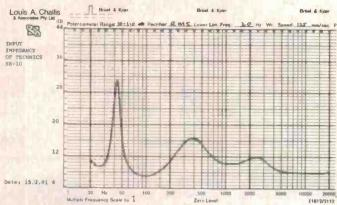
The decay response spectrum of the SB-10 is remarkably smooth and exemplary. Whilst there are some observable ripples 20 or more decibels down compared with the fundamental, these come from the speaker basket and the residual cabinet resonances. This speaker comes close to matching the performance of the B & W 801 that we reviewed in the January issue — and that performance was a particularly hard act to follow.

It is clear from the decay response spectrum that Technics have achieved just about everything they claim in terms of minimisation of speaker and cabinet resonances. The responses in the range 0-2.5 kHz and 0-25 kHz are as flat and as smooth as one could reasonably desire. Even the conventional tone-burst responses proved to be particularly good, and more importantly the total harmonic distortion measured over the range 100 Hz-10 kHz is amongst the lowest we have yet measured from any speaker at the 90 dB output at 2 m.









The subjective testing of the loudspeakers has to be related to the objective testing, and I kept the SB-10s at home for a number of weeks carrying out many direct comparison tests on an A-B basis with the standard monitors. with speakers I have not used for many years, and with a series of other including a pair speakers B & W 801s and a pair of Quad Electrostatics to provide reference standards for comparison.

The first, immediately obvious attribute is the magnificent stereo imaging the SB-10s provide. These speakers match the B & W 801s in this area and surprisingly come very close to matching the B & W 801s in most of the other prime areas, including frequency response, power handling capability, efficiency and overall linearity. Whilst there are subtle differences between the SB-10s and the B & W 801s they do, nonetheless, have many features in common, and it is a credit to both systems how well they perform.

In playing a wide range of high quality records, including two new ones "Yehudi Menuhin and Stephan Grappelli — Strictly for the Birds" on Angel Records DS-37710 and "Morton Gould and the London Symphony

Orchestra - Digital Space" on Verese Sarabande VCDM 1000.20 - it became evident that the SB-10s are able to handle without significant problems subtle transients and high-powered signals that would normally destroy or disturb other speakers. Thus at sound pressure levels in excess of 100 dB there is absolutely no trace of distortion, no audible colouration, and they are able to handle the signals in a manner that is comparable to large professional rock group speakers. The response is however far cleaner and the intermodulation distortion much lower.

Well ... ?

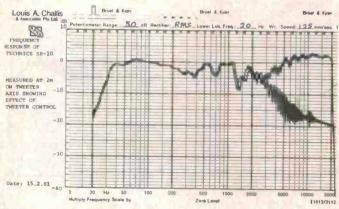
If you have ever believed Japanese manufacturers can't produce loudspeakers as good as those from other countries, the SB-10s will prove you wrong. These speakers are avant garde not only in terms of their technical features and proven performance but more importantly in terms of their acoustic fidelity.

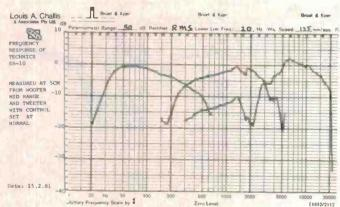
I must rate the SB-10s as being the finest Japanese loudspeakers I have yet heard and acknowledge that they provide a performance only surpassed by speakers selling at more than twice the price.

	IAL NO. E		DENICS SB-10
FREQUENCY RESPONSE:	32Hz = 20Khz		
CROSSOVER PREQUENCIES:		300Hz - 3kHz	
SENSITIVITY: (for 90dB average a	t 2m)	9 V R	M5 = 10.1 Watts munaf into 80)
HARMONIC DISTORTION			
(for 90dB) at 2m)	100Hz	I ld-tz	6.3kHz (@ 87dB)
2nd	-45.3	-53.1	-48.4
	64.8	-49.9	-48.5
4 th	-	-	
5th		-65.2	-
T.H.D.	0.5%	0.39%	0.53%
INPUT IMPEDANZE:		100Hz	7.2Ω
		lidtz	10.4Ω
		6.3kHz	8.00
Minimum at 100H	2		7.28

TECHNIC	S SB-10 SPEAKERS
Dimensions:	711 mm high x 402 mm wide x 318 mm deep
Weight:	32 kg
Manufactured in:	Japan by Matsushita Electric
Price:	\$1598 pair
Distributed by:	National Panasonic,
	P.O. Box 319, North Ryde NSW 2113.

Absolute copyright in this review accompanying measurements is owned by Electronics Today International. Under no circumstances may any review or part thereof be reprinted or incorporated in any reprint or used in any advertising or promotion without the express written agreement of the Managing Editor.





What's new decks in cassette

For starters, you won't find any belts, cams or gears in the capstan drive system of the new D-550M cassette deck. They've all been eliminated in the name of speed precision and transport reliability.

This simplified transport utilizes a newly-devel-This simplified transport utilizes a newly-developed direct drive motor for capstan drive. A built-in FG (Frequency Generator) Servo system regulates it with unerring electronic accuracy while a completely independent second motor drives the reels. It's no wonder the wow and flutter specification of the D-550M is one of the lowest in its price range—less than 0:035% (WRMS).

Another new feature is the Dyna-Scrape Filter (pat. pend.) that reduces undesirable modulation noise caused by tape vibration at the heads.

The three-head D-550M uses a combination

Rec/Play head for no-compromise performance Each head has its own amp (complete with a Dolby* noise reduction circuit) to enable you to monitor if you wish.

Sansui gives you other features, some new, some great: backlit light-touch, logic-controlled transport buttons, selectable automatic modes, bias fine adjustment and LED peak level meters with peak

So whether you opt for the 3-head D-550M or the almost as capable 2-head D-350M, you're getting the newest and best in advanced Sansui technology, convenience and sound quality. And that's

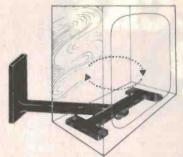


D-550M

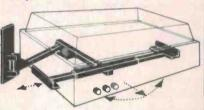


SANSUI ELECTRIC CO., LTD. 14-1 Izumi 2-chome, Suginami-ku, Tokyo 168 Japan VANFI (AUST.) PTY. LTD. 297 City Road, South Melbourne, Victoria 3205, Australia Tel: 690-6200 283 Alfred Street, North Sydney, N.S.W. 2060, Australia Tel: 929-0293

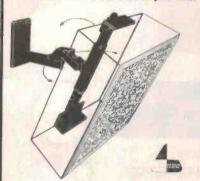




- . 5 different models available.
- Holds anything from 195 mm to 1204 mm in width (7" to 4").
- . Holds up to 110 kilograms in



- Available with horizontal pivot and vertical tilt.
- Saves valuable floor space. Complete with all necessary fixings.
- · Solid high grade steel, finished in matt black or gloss white.



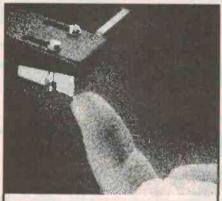
NOW AVAILABLE IN AUSTRALIA

Please send me free brochure/price list

Postcode

ASSOCIATED STEEL EQUIPMENT P/L Sole agent in Australia 11 Horscroft Place, Moorabbin, Victoria, 3189 Phone (03) 555 9921

Perth: Gibson Benness Ind. 323 8686 Adelaide: Orion Distributors 332 3777



SC-2 gives your cartridge more than The Finger!

The famous SC-1 stylus brush (standard of the record and hifi industries) now has a synergistic fluid called SC-2.

SC-2 Fluid enhances and speeds cleaning and yet protects diamond adhesives, cartridge mounting polymers and fine-metal cantilevers against the corrosive effects of many other "cleaners."

The Discwasher SC-2 System. Stylus care you can finger as clearly superior.







designed for SPEAKER KITS

S&R Furnishings make high quality speaker cabinets individually designed to suit your needs.

S&R FURNISHINGS

Factory 4 4 Kinwal Court **MOORABBIN 3189** Telephone 553-0169 After Hours

557-1603

Boost the output of your portable radio-cassette

THIS AMPLIFIER was primarily designed for use as a booster to enable output powers of around 4 to 5 watts RMS to be obtained from a radio/cassette unit. Using a portable radio or cassette unit as a signal source will not provide hi-fi results, but using this set-up in conjunction with a speaker of reasonable quality and efficiency gives quite good results at low cost.

Of course, the amplifier is also suitable for other applications. It has an input sensitivity of approximately 350 mV rms into 10k for maximum output, and an output intended to feed an 8 ohm load.

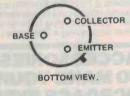
The circuit uses a well-known configuration which has common emitter input stage (Q1) direct coupled to a common emitter drive stage (Q2), which is in turn direct coupled to the complementary emitter follower output stage (Q3-Q4). R7 provides virtually 100% negative feedback at dc, giving the circuit approximately unity voltage gain at dc. R1, R2 and R4 form a potential divider which biases the input of the amplifier to about half the supply

potential. The output is also biased to about this level due to the dc unity gain. This bias level gives the optimum unclipped output voltage swing. R1 and C2 filter out any hum or noise which might otherwise be coupled from the supply lines to the input via the bias circuit. R6 and C5 are used to decouple some of the feedback at audio frequencies, and thus give the unit a useful voltage gain at these frequencies.

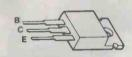
D1 is used to give a small standing bias to the output transistors, and together with the fairly substantial amount of negative feedback used, reduces crossover distortion to an unnoticeable level. The emitter follower output stage gives the circuit a low output impedance so that the low impedance load can be efficiently driven with the high output currents involved

here. Q3 drives the speaker during positive-going output excursions while Q4 drives the speaker during the negative output excursions. C6 provides dc blocking at the output, and C3 provides the same function at the input. R1 and C4 aid the stability of the circuit. RV1 is a volume control, and in the amplifier's intended application, results will probably be best if the volume control on the cassette radio is set for a fairly high output (but not so high as to cause clipping), and the volume is adjusted using RV1.

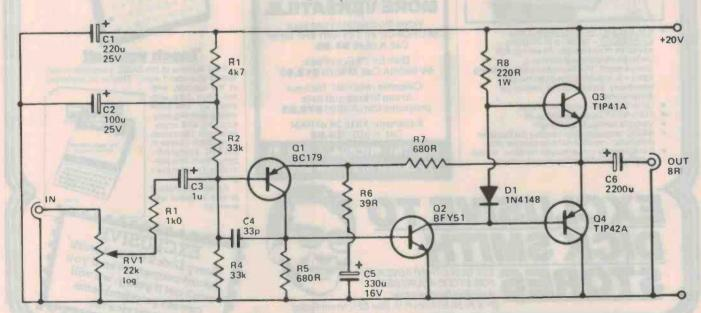
The circuit requires a stabilised supply of about 18 to 22 volts that is capable of providing up to 400 mA. Q2 should be fitted with a clip-on TO5-size heatsink. Q3 and Q4 are both fitted with commercially made, finned, bolt-on heatsinks.



BFY51, BC179



TIP41, TIP42



ANTASTIC CROCOMPUTER crofice Build-it-you

*Software compatible with the very popular ZX80 *An ideal introduction to computer technology

*The world's lowest price computer.

Unique component parts

The MicroAce is not just another personal computer. Quite apart from its exceptionally low price, the MicroAce has two uniquely advanced components: the powerful BASIC interpreter, and the simple teach yourself

The unique versatile BASIC Interpreter offers

- remarkable programming advantages:

 <u>UNIQUE 'ONE-TOUCH' KEY WORD</u>

 <u>ENTRY:</u> the MicroAce eliminates a great deal of tiresome typing. Key words (RUN, PRINT, LIST, etc.) have their own single-key
- entry,
 UNIQUE SYNTAX CHECK. Only lines with
 correct syntax are accepted into programs.
 A cursor identifies errors Immediately. This prevents entry of long and complicated programs with faults only discovered when you try to run them



- EXCELLENT STRING-HANDLING CAPABILITY—takes up to 26 string variables of any length. All strings can undergo all relational tests (e.g. comparison). The MicroAce also has string input—to request a line of text when necessary. Strings do not need to be dimensioned.
- Up to 26 single dimension arrays. FOR/NEXT loops nested up 26.
- Variable names of any length.
- BASIC language also handles full Boolean
- arithmetic, conditional expressions, etc. Exceptionally powerful edit facilities, allows modification of existing program lines.

Excellent value

For just \$199.00 you get everything you need to build a personal computer at home ... PCB, with IC sockets for all ICs; case; leads for direct connection to a cassette recorder and television (black and white or colour);

everything!
Yet the MicroAce really is a complete, powerful, full-facility computer, matching or surpassing other personal computers at several times the price

The MicroAce is programmed in BASIC, and you can use it to do quite literally anything, from

playing chess to managing a business.
The MicroAce is pleasantly straightforward to assemble, using a fine-tipped soldering iron. It immediately proves what a good job you've done: connect it to your TV . . . plug in a mains adaptor . . . and you're ready to go.

Fewer chips, compact design

The MicroAce owes its remarkable low price to its remarkable design: the whole system is packed on to fewer, newer, more powerful and advanced LSI chips. A single SUPER ROM, for instance, contains the BASIC interpreter, the character set, operating system, and monitor. And the MicroAce 1K byte RAM (EXPANDABLE TO 2K ON BOARD) is roughly equivalent to 4K bytes in a conventional computer-typically storing 100 lines of BASIC (Key words occupy only a single byte.)

ACCESSORIES TO MAKE YOUR MICROACE EVEN MORE VERSATILE.

Video Modulator to use your MICROACE on TVs with VHF tuner Cat: K 6040 \$4.95

Dick Smith Plug Pack. 9V 600mA Cat: M 9560 \$12.95

Cassette recorder 'National' brand to load and save programs Cat: A 4095 \$79.95

Expansion kit to 2K of RAM Cat: K 6501 \$9.95

YES! THE MICROACE CAN BE **EXPANDED TO 2K - ON BOARD!!**

INCLUDES

P.C. Board with IC Sockets for all ICs. All components

Sockets fo

Cassette

Recorder,

supply

and power

RAM chips

Boom for


extra RAM

ROM chip

supplied New, wipe clean touch sensitive keyboard.

Stylish moulded case Leads and Plugs. (For cassette and TV con-

Free BASIC programming book-course.
Coaxial TV antenna connection switch.



Teach yourself

If the features of the BASIC interpreter mean

little to you—don't worry. They're all explained in the specialty written book free with every kift The book makes learning easy, exciting and enjoy-able, and represents a complete course in BASIC programming-from first principles to complex programs.

A hardware manual is also included with every kit.



EXCLUSIVE TO SEE OUR OTHER ADVERTS FOR STORE ADDRESSES. Available by mail order (P. & P. \$5.50 from P.O. Box 321, North Ryde)

EXCLUSIVE Sorry Dick it doesn't work' return coupon; even if you can't get it going, we will correct your problems for a service fee.

The Series 4000/1 4-way loudspeakers— a personal revamp

Our reader had constructed a pair of ETI-439 3-way loudspeakers (Dec. '75), adding concrete damping and extra bracing, and was very pleased with them. He couldn't resist applying his 'treatment' to David Tilbrook's Series 4000 4-ways — with surprising, and pleasing, results! He reveals here details of 'the treatment'.

Garth Pennington

11 Moldavia Wlk, Osbourne S.A. 5017

WHY SHOULD I go to the expense and effort of building another set of speakers when my old concrete-braced 439s gave me very clean and dynamic sound? The answer is simple — I am bitten by the most addictive and subjective bug in our society — hi-fi. When a new system is offered, one can't help but wonder if the technical changes reveal any obvious sonic improvement.

I am not one who enjoys working long hours in the shed. The only consolation was the promise of better speakers. It took much patience to go carefully through the steps I had planned for their construction, without any short cuts.

The objects

The objects of the variations detailed here were:

- Increasing box strength by using —
 18 or 20 mm high-density chipboard.
 - liberal use of internal bracing.
 - coating internal surfaces with thinned Estapol.
 - adding a layer of concrete to the front baffle.
- 2) Reduction of standing/reflected waves on the front baffle by
 - mounting the midrange and tweeter on sound-absorbing material.
 - raising all drivers off the front baffle to enable the grille frame to be recessed, thus removing the reflective front edge, even when the grille frame is in position.



I feel anyone attempting these boxes should have some handyman experience and much patience, as they take considerable time and effort to build. The following notes should be taken as hints to construction, supplementary to the original article (February 1980), and should enable you to construct your own boxes in the manner I have.

Note that, amongst the obvious mechanical alterations, I have made a slight modification to the exterior appearance by putting in a chamfer 100 mm up from the base, as can be seen in the drawings and pictures.

I have largely illustrated this article with pictures as they show more clearly the construction techniques I have employed.

NOTE

This article should be read in conjunction with the constructional article on the Series 4000/1 4-way loudspeakers, published in the February 1980 issue of ETI, also reprinted in Top Projects Vol. 6. The detalls of the revamp given here are additional to the basic construction details given in the original feature. We present this article as one reader's ideas and experience with particular modifications of his own design. Whilst we have checked their feasibility, we have not been able to verify the results for ourselves. Readers wishing further information should contact the author.

Roger Harrison Editor, ETI



Top Projects Vol. 7

Over 20 of our top-popularity projects from recent years' ETIs plus several projects from a few years back that have enjoyed renewed interest. All assembled in one big volume — there's something to suit every electronics enthusiast's interest, from the ETI-250 Simple House Alarm to the ETI-1500 Discriminating Metal Detector, from the ETI-325 Auto-probe to the ETI-562 Geiger Counter, from the ETI-724 Microwave Oven Leak Detector to the ETI-565 Laser. TWENTY projects, in all - PLUS: 'An Introduction to Lasers', 'pH - the Acid Test' and 'Experimenting With Ultrasonics'. Top Projects Vol. 7 also contains a Shoparound guide on where to obtain pc boards. front panels, kits and components for the projects between its covers.

ON SALE NOW AT NEWSAGENTS AND SELECTED ELECTRONICS SUPPLIERS. Or you can obtain a copy direct from ETI for \$3.95 plus 65 cents post and handling. Send your cheque or money order to ETI Magazine, 15 Boundary St, Rushcutters Bay NSW 2011. Ask for: 'Top Projects Vol. 7.'

A NEW STANDARD OF RECORD CARE

DISCWASHER D4 SYSTEM



NEW D4 FLUID

Inherently more active against record contamination. Inherently safe for record vinyl. Preferentially absorptive formula carries all contamination off the record.

NEW D4 FABRIC

Unique directional fibers preferentially remove fluid and contamination. D4 fabric results in clearly better cleaning, better drying and ultimately residue-free surfaces.

UNMATCHED VALUE

The Discwasher D4 System is enhanced by the durability and aesthetics of the hand-finished walnut handle. Included in the D4 System are the DC-1 Pad Cleaner and new instructions.



HI-FI DEALERS AND RECORD STORES

ELECTROCRAFT

Will put you in the picture



Wide Band-Amplifiers ast Make Gain Input Mhz

Input Mhz Output (ohm)	
40-860	
00-860 40 -2 50	
40-860 40-250	
4	

Distribution Amplifiers Ecraft Output Gain Input Mhi

-	output	Gam	input	Mhz
CUIOLET			Output	
16-100	100M/v	16dB	75-75 ohm	40-860
27-100	100M/v	27dB	75-75 ohm	40-860
16-500	500M/v	16dB	75-75 ohm	
27-500	500M/v	27dB		40-860
21-000	30010179	2700	75-75 ohm	40-860

All above amplifiers are available with diplexer separate VHF-UHF inputs Our Highest Gain

Amplifier
40-500 500M/v 40dB gain with High-Low band gains controls 40-860Mhz
10-1200 1.2 volts output 10dB gain power amplifier, can be used in series with 27-500 40-860Mhz will really push VHF-UHF Signal down the lines without cross modulation. Total of 37dB gain or if used with 40-500 50dB gain

Cables-Cables-Cables
Double screened 75 ohm (Aluminium braid & Aluminium Foil) insertion loss
3.59 at 216 Mhz 6.68dB at 692 Mhz per
100ft. \$44.00 for 152.4 metre roll

Splitter Amplifiers
8 models 4 at 16dB gain — 4 at
25dB gain. Very good for household
or small unit installations.
'SPECIAL WHILST STOCKS LAST'
British LabGear distribution amplifiers
40-86OMhz 20dB gain \$55.00
FREE VERBAL ADVICE GIVEN. WE

CANNOT ENTER INTO
CORRESPONDENCE.
INTERSTATE ORDERS — BANK
CHEQUE OR MONEY ORDER ONLY.

ELECTROCRAFT

68 Whiting Street, Artarmon, NSW 2064. PO Box 398. Phone (02) 438-4308 ext 6. Hours: Mon-Frl. 8am to 5pm. INTRODUCING A REVOLUTIONARY

DOT MATRIX PRINTER

WITH JUST ONE HAMMER.

AT AN INCREDIBLE PRICE—

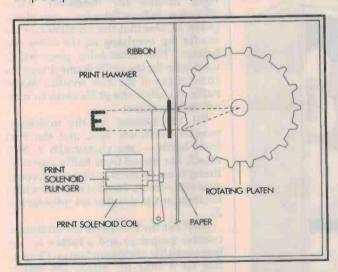
JUST \$495.

Cat. No. X-3252 P&P\$5.50

The Uni-Hammer Replaces Seven . . . or More.

Revolutionary? We don't know what else to call it. An impact printer with a single rugged hammer, rather than the seven or more individual solenoids and print wires found in conventional dot matrix printers.

At an incredible unit price of \$495!
Because of the unique Uni-Hammer
design, the X-3252 is smaller and simpler than
other dot matrix printers yet costs considerably
less. Which makes it a natural for the personal or
small business user who wants a quality, reliable
impact printer at the lowest possible price.



A Product of the Seiko Group

It took a company such as the Seiko group, world's largest watch manufacturer, with vast experience in the design of small, intricate, precision products, to come up with a totally new concept in dot matrix printing.

Fan Form Paper

2,000 sheets continuous fan form paper to suit printer
Cat. X-3254 \$27.50

Replacement Ribbons

Cat. X-3253 \$6.95

How the Uni-Hammer Works

The X-3252, which prints both graphics and alphanumerics, uses a rotating platen with protruding splines positioned behind the paper (see diagram). The character or graphics image is created by multiple hammer strikes in rapid succession as the print head advances across the paper. The precision gear train assures exact positioning of the print hammer relative to the splines on the platen, to provide excellent print quality.

A Complete Printer

The X-3252 has features comparable to printers selling for thousands of dollars. These include upper/lower ASCII character sets, ribbon cartridge, 80 columns at 12 characters per inch, adjustable tractor feed, original and 2 copies, 30 characters per second, and full graphics with a resolution of better than 60 dots per inch in both horizontal and vertical axes.

Centronics Interface

The X-3252 DOT MATRIX PRINTER has a Centronics-type parallel data interface and is compatible with System 80, TRS-80, Sorcerer and Apple computers etc.

EXCLUSIVE TO DICK SMITH STORES

SEE OUR OTHER ADVERTS FOR STORE ADDRESSES. Available by mail order (P. & P. \$5.50 from P.O. Box 321, North Ryde)






Two identical front panels are cut and then a


cut is made around one about 25 mm in from

the edge, allowing for the woofer lip.



The battens for the midrange-tweeter enclosure are fitted to the box next, followed by the first (larger) front panel.

The second (smaller) front baffle is attached next — screwed and glued in place.



Start on the midrange-tweeter enclosure components next.

Series 4000/1

Construction

The boxes were assembled from a highdensity panel board called 'panel floor'. The internal volume of the boxes was increased slightly to make room for the volume taken up by the battens and bracing. All panels were cut with a jigsaw. The sides, top and bottom are assembled first by securing battens to the sides. With a little juggling they were glued and screwed and left to dry, being held square by a diagonal piece of wood tacked to the front. I used 14" (32 mm) by 6 gauge screws, drilled through the panel board into the battens. Drill a 7/64" (2.8 mm) root hole and a 9/64" (3.5 mm) clearance hole for each screw - this enables you to affix many screws without blistering your hands!

Next cut out two identical front panels. Plane each to fit the front of the box. Mark the driver holes in one with a compass and cut out the holes. Cut the driver holes in the second using the first as a template. Take the second front baffle and run a cut with the jigsaw right around the perimeter, about 25 mm or so from the edge - see photograph 1. Note that the cut allows for the woofer lip overhang at the sides and bottom. The rectangular piece left is used later for the grille frame. Plane the outer edges of the now smaller second baffle (to allow the grille cloth to wrap around the edges).

Fit the battens for the midrangetweeter enclosure next and the first front baffle — see photograph 2. Now attach the second front baffle, carefully lining it up, fixing it in place with epoxy glue and screws. I held it in place with a G-clamp while the glue set (photograph 3).

Next cut the baffles for the midrangetweeter enclosure and a batten for the bottom baffle of this enclosure. Plane to size for a snug fit. Attach the bottom baffle (photographs 4 and 5 refer). Don't attach the rear baffle of this enclosure yet. Note that I have added braces between the rear baffle of this enclosure and the front baffle of the box, placed either side of the third driver, as can be seen in photographs 4 and 5. Locate, mark and drill screw holes to secure these to the rear baffle of this enclosure.

The plinth on the base is attached next. Note that too much thickness on the piece going across the front of the cabinet will make the crossover

— a revamp

assembly protrude from the rear of the

I put the concrete mix on the rear of the front baffle next. Mix five parts of polystyrene beads (as used in 'bean' chairs) to four parts of sand and three parts of cement. Add a little PVA concrete additive and stir it all until you get a well-mixed, thick, sticky mixture. The internal face of the front baffle was first liberally coated with epoxy resin, which is also run up the sides for about 25 mm. Trowel on the cement mixture until it is around 22 mm thick, while the epoxy is still liquid. The result should turn out like photograph 6.

Horizontal braces are added to the internal baffle and the rear baffle before fixing them in place (see photograph 7). Glue and screw everything. Fill all the screw holes and sand the box down prior to veneering. I also added a brace from the bottom baffle of the internal enclosure to the rear baffle, running right


from the front baffle.

Now you can tackle the grille frame. I brazed together a frame to the dimensions of the frame cut from front baffle No. 2, using mild steel strip 10 mm wide by 3 mm thick. This was elevated from the chipboard part of the frame by a sufficient margin to keep the grille cloth a few millimetres or so out from the tip of the dome midrange (driver No. 3). I set some 1/8" (3 mm) diameter bolts into the chipboard part of the frame so they protruded far enough, and then cut their heads off. I then drilled 1/8" (3 mm) holes in the metal in corresponding positions. I screwed nuts on to each bolt so that only about 3 mm of thread protruded, and placed the metal part of the frame in position, holding it in place with epoxy glue until I could stretch the grille cloth over the assembly.


The grille cloth is tacked in place to the rear of the chipboard grille frame.

I added sound-absorbing material to the front baffle before mounting the drivers. It runs from just above the top of the woofer to the top of the baffle. I used upholstering velvet for this job. Before you assemble baffle No. 2 to the front baffle of the box, first lay it on a large sheet of cardboard or paper and trace its outline. This is then used as a template to cut out the velvet to be stuck on the front baffle.


The final result can be seen in photograph 8 and the photograph used on the first page of this article.



(5)
Cut the rear baffle for the midrange-tweeter enclosure to size, but don't fit it in place yet.



The concrete mix applied to the rear (internal face) of the front baffle.

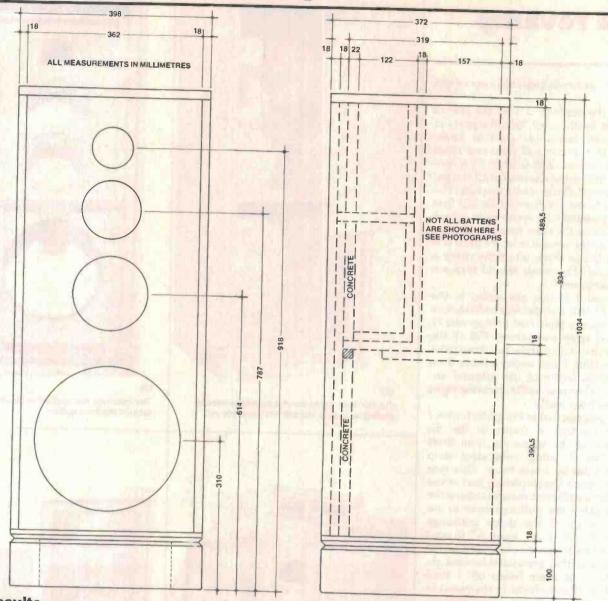


Horizontal braces are added to the internal enclosure baffle and vertical braces to the rear baffle before assembly.



ETI July 1981 - 135

Series 4000/1 — a revamp



The results

After four weeks of solid work, the time came to connect them up.

When I talk about differences I am referring to my old favourite 439 speakers. The first reaction on listening to Sky II, as the volume was advanced from a low level to a comfortably realistic one, was that they were just another set of good hi-fi speakers, the bass level being more prominent. Further listening revealed that there were definite differences; the trouble is working out whether there is an improvement or just a difference. A-B testing was not possible, but listening to well-known and liked albums, one can notice differences by comparing previously remembered musical impact.

As I listened to many favourite albums, the superb performance of these units gradually became evident, strikingly so at times.

One of my main hopes in a new pair of speakers was more accurate voice sounds. The 4000-1 give this on both male and female vocals, with extremely real definition to sibillants and other throat and nasal aspects of the human voice. Transient attack is excellent, offering brilliant attack to drums and cymbals, also trumpets. I could not, for instance, previously see the musical merit of the 'Tusk' track of the 'Tusk' album, Fleetwood Mac. The bass attack and clarity of the 4000-1 made me realise the sonic experience the producers must have been trying to achieve. On fortissimo passages of the 'Planets', an RCA record with Andre

Previn conducting the London Symphony Orchestra, I was able to follow the tuba passages in amongst other bass instruments.

The 'Windchase' track from the samename Sebastian Hardy album is one of my favourites. I am able to drift into the space known as the stereo image more easily, noticing subtle ambient details in the recording studio, even during sustained loud passages. This, I believe, could be due to lower distortion.

It is strange how much imagination plays in my music perception. On some less listened to albums I had listened for, or tried to emphasise in my mind, instruments on particular tracks. With the 4000-1 speakers these mistakes are less easy to make. This fully justifies all the effort put into constructing them.

Not Just Speaker Wire



Conventional speaker wire limits the performance of your sound system by decreasing power output, restricting dynamic range, and reducing clarity and definition. You can significantly improve the performance of your audio system by switching from your present speaker wire to Monster Cable.

Constructed of over 500 strands of high purity copper in a unique configuration, Monster Cable is specifically engineered for low resistance, low capacitance, and low inductance. The Results?

Deeper, tighter bass.
Maximum power transfer.
Increased clarity and definition.
Wider dynamic range.

Even low-powered systems show a remarkable improvement. Recommended by leading audio manufacturers, Monster Cable is safe to use with all amplifiers and receivers, regardless of design.

Don't be deceived by imitations. If it doesn't say Monster Cable you're not getting all the performance you paid for.

MONSTER CAGLE

DISTRIBUTED BY CONVOY SYDNEY (02) 358 2088

Available from: N.S.W. Leisure Sound, City • Artarmon • Parramatta 29 1364 • Russin Electronics, Ashfield 799 2421 • Woollahra Electronics, Woollahra 389 9625 • Pitman's, Wagga Wagga 25 2155 • Wollongong Hi-Fi, Wollongong 28 3773; A.C.T. Duratone Hi-FI, Phillip 82 1388 • Kingston Hi-FI, Kingston 95 7895; VICTORIA Tivoli Hi-Fi, Hawthorn 818 2872 • Natsound, Melbourne 67 3481; OUEENSLAND Stereo Supplies, Brisbane 221 3623 • Disco & Stereo Supplies, Townsville 72 4226; SOUTH AUSTRALIA Sound Craftsman, Hawthorn 272 0341 • Track Hi-Fi, Adelaide 223 7285 • Grenfell Plaza Hi-Fi, Adelaide 51 5017 • Blackwood Sound, Blackwood 278 0341; WESTERN AUSTRALIA The Audio Centre, West Perth 322 5177 • Japan Hi-Fi, Victoria Park 362 1466 • Sound-craftsman, Subiaco 381 5114; NORTHERN TERRITORY Radio Parts, Darwin 81 8508.

Forging new frontiers in speaker performance

Richard Allan

top quality English speakers now available

The Richard Allan range features Bextrene Cones to improve sound quality.

Now available DT20, DT30, LP5B, LP8B, HP8B, FB8, HP10B, CG12L, CG12, Super HP12B, HP12B Super.

Professional advice on all facets of speaker design and construction available.

Come and inspect our unique experimental speaker design facility.

The ACOUSTIC FOUNDRY Hi Fi

56 King William Road, Goodwood 5034 (08) 2710276

100/2/102/0.
Please forward me further details on Richard Allan speakers. (Trade enquirles also welcome).
NAME
ADDRESS
· · · · · · · · · · · · · · · · · · ·
POSTCODE

PRINTER SURPRISE:

Fan form paper ● 80/40/132 columns ● 9 x 7 dot matrix bi-directional impact printer.

Unbelievable Performance

125 characters/second or 64 lines per minute ● continuous printing ● many functions such as vertical format unit and more.

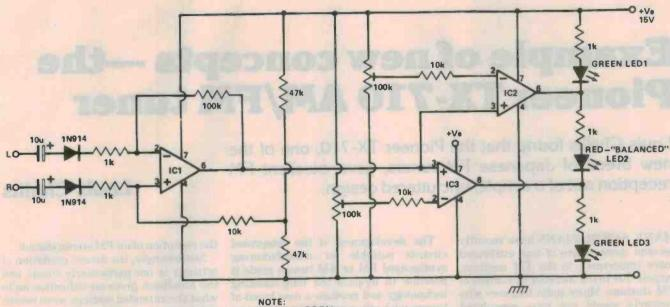
Unbelievable Quality

Full 96 characters, upper and lower case • adjustable sprocket feed, 115 to 240mm wide • 7-bit parallel interface - Centronics type.

Unbelievable Price

Available NOW at a substantial saving on our normal price • use cash, Bankcard, or Credit Terms (available to approved personal shoppers only).





LED1 LED2 LED3 DISPLAY LEFT RIGHT DOMINANT DOMINANT BALANCED

NOTE: IC1,2 & 3 ARE 741 ALL LEDS ARE 0.2" OR SQUARE

Stereo balance meter

G. Durant

BALANCE on a stereo amplifier is usually set by ear, but this of course can be very difficult to judge. If an amplifier has a balance meter at all, it is usually of the centre-zero moving coil type—bulky, old-fashioned looking and expensive. This circuit is designed to overcome all of these problems.

The outputs from each channel are fed to the two inputs of IC1, this being connected as a differential amplifier. If the left and right channels are of equal levels, the output of IC1 will have its output about halfway between the supply rails. If the left channel gets above the level of the right channel, the output of IC1 will approach the 0 V rail. If the right channel is loudest, the output becomes positive.

IC2 and IC3 are also differential amplifiers, but in this case they are driven by the output of IC1. LEDs form a display at the outputs of the two ICs.

Pin 2 of ICs 2 and 3 each go to a preset across the supply. In practice the preset in conjunction with IC2 is set to hold pin 2 slightly above 0 V and the preset connected to IC3 is set to hold pin 2 just below supply voltage. These settings, however, must be set by trial and error so that the circuit works accurately.

The output of IC1 is connected to the non-inverting inputs of IC2 and IC3. If the output of IC1 approaches the supply rail, the outputs of ICs 2 and 3 would be low, thus illuminating LED1. If the two channels were equal in amplitude, the outputs of ICs 2 and 3 would be high and low respectively, lighting up LED2.

The circuit can easily be added on to a ready-constructed unit without using up large amounts of panel space, or used as an add-on unit for a hi-fi system. The unit draws about 20 mA, so battery operation is practical.

EXCITING CAREER OPPORTUNITIES

Fairlight Instruments is one of Australia's fastest-growing computer manufacturers and inventor of the world-famous Computer Musical Instrument.

We require enthusiastic, selfmotivated staff in the following fields:

- Microcomputer circuit board testing and repair
- Microcomputer software, D.O.S. and applications
- Electronic drafting, mechanical drawing, layout, etc.
- Technical writing

Good pay and conditions working in our pleasant non-smoking environment at Rushcutters Bay.

Apply: Peter Vogel — 33-5222

Example of new concepts —the Pioneer TX-710 AM/FM tuner

Louis Challis found that the Pioneer TX-710, one of the new breed of Japanese FM tuners, gave excellent FM reception out of a simple, uncluttered design.

Louis Challis

MANY AUSTRALIANS have recently become more aware of and attributed more importance to the FM medium, largely due to the increase in number of FM stations. Many radio listeners who formerly would not have considered buying an FM receiver now regard it as worthwhile, there being a wide choice of stations with programmes catering for most tastes — classical, pop, rock and background music.

Most audiophiles are aware of the type of conventional FM receivers that used to be manufactured, but I doubt if many really know or understand the implication of what has happened to the design of FM tuners (or receivers) over the last two years. In that time the Japanese manufacturers have developed a wide range of new integrated circuits whose power, potential and cost have upstaged design concepts nowhere more than in the area of FM receiver design.

The new breed

Conventional FM receivers were previously designed with discrete components in the radio frequency and local oscillator stages. These incorporated conventional butterfly-type capacitor tuning gangs, expensive slide rule frequency tuning dials, and a major part of their cost was dominated by the mechanical hardware required for their operation. The majority of these tuners offered good performance, but generally with a price to match.

From the typical Japanese manufacturer's standpoint they constituted a pain in the proverbial **** as in their fabrication they required considerable expensive manual labour — a positive no-no in Japan today.

The development of the integrated circuits suitable for manufacturing synthesised FM or AM tuners made it possible to by-pass the long-standing technology and produce a new breed of tuners with other important attributes. These tuners replaced the slide rule dial with a digital frequency display, and the large scale integrated circuits offered the alternative solution that most Japanese manufacturers had long sought. The real advantage of these tuners came as a result of the manufacturer's ability to simplify or discard the bulk of that mechanical hardware.

The new generation of receivers bears little resemblance to the old generation and to the untrained eye they even give the appearance of cheapness, as they appear to contain very little in the way of components. In reality what they contain is some of the most complex electronics available in consumer electronics, but this complexity is hidden in large scale integrated circuits with as many as 42 pin connections which are veritable mini computers in their own right.

Features

The appearance of the Pioneer TX-710 synthesised stereo tuner is deceptively simple. It comes in a small, light, neat package featuring a brushed satin aluminium fascia, the front panel incorporating an inset display on the upper right hand side of the unit, with the minimal number of controls laid out in a row below. The display contains five green rectangular LEDs to display the signal strength. These provide indication at signal strength of 20, 30, 35, 39 and 48 dBf respectively. Another red rectangular LED is provided to indicate

the reception of an FM stereo station.

Surprisingly, the actual gradation of settings is not particularly linear and the handbook gives no indication as to what the intended settings were meant to be.


The selected frequency is shown by means of a five-digit display which has increments of 50 kHz on FM and 1 kHz on AM. The display also shows whether the selection is an AM or FM station and provides a display whose legibility is extremely good under almost any light condition.

The bottom row of controls consists of a rugged power on/off toggle switch on the left hand side of the unit, immediately below a red bezel light, and nine touch switches with their own green LEDs centrally located on the bottom of the fascia.

The first of these switches is for the FM local sensitivity threshold level, which comes into play in the auto tuning mode at an input signal strength of 50 dBf, compared with the normal capture capability of 25 dBf. The next switch is the memory activation switch, which, when depressed before selecting one of the switches 1-7, stores the frequency of the station which is displayed at that time.

Unlike some other tuners with internal memories, this unit does remember the stations selected, on both FM and AM, even when the unit has not been used for a week or more or when disconnected from the mains.

Two other toggle switches at the right hand end of the dial are for selection of FM and AM and the adjacent switch is the FM mode switch which, when in the auto position, will switch the reception to stereo if the pilot tone carrier is



detected and to mono if it is not. In the mono position this switches the incoming signal automatically to mono, a necessary feature with low strength signals. The two remaining controls at the extreme right hand end of the panel are downward and upward touch buttons which initiate an automatic frequency scan for a signal with sufficient strength to activate the automatic frequency control circuit. Obviously if the signal strength is too low, then the receiver will not lock on to the station and will continue its frequency scanning until it finds a station with suitable signal strength.

The rear of the receiver is particularly sparse and incorporates a 900 mm long, permanently wired output cable with two type RCA coaxial plugs on the end instead of the normal panelmounted coaxial sockets. The aerial output requirements are met by a 75 ohm coaxial socket for connecting

the FM aerial, together with screwed terminals for both 300 ohm feeder connection and external AM antenna inputs.

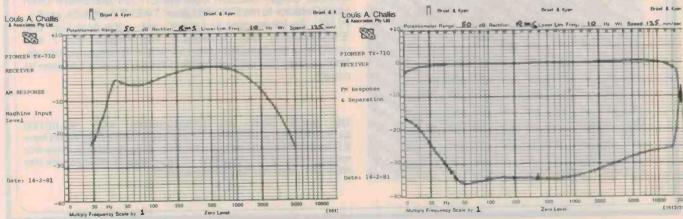
A conventional loopstick antenna is also provided, which incorporates a very effective universal joint to orientate the rod in a wide range of possible positions for optimum reception of local stations.

Inside the tuner

The inside of the tuner is remarkably simple compared with other tuners that we have recently seen. It makes use of one large mother board with nearly all the components mounted on it. The two exceptions to this are the power supply, which is mounted on its own separate board, and the frequency counter, the function indicator integrated circuits and the signal level indication drive ICs, which are mounted on a printed circuit board located behind the front panel.


The designers have gone to unusual lengths to provide all interconnections by means of flat ribbon cables, the majority of which are not colour coded. These ribbon cables are long and wide and even interconnect the power supply board to the mother board. Although one would expect them to provide a neater appearance, because of the way they are rolled over under the metal cover of the tuner, they detract a little from the otherwise neat appearance.

The FM tuning section is provided with a small separate electrostatic screen, but apart from this you could be excused for not knowing that you were looking at an AM/FM receiver. The chassis is of lightweight steel construction as is the cover, and is about as utilitarian as one could hope for. It provides simple but effective support and encapsulation for what is undoubtedly a very cleverly designed tuner.



IITACHI OSCILLOSCOPES





V550 50 MHz

\$1.795

Professional quality oscilloscope with many unique usable features: 50 MHz Dual Trace, Third Trace Trigger View, 1 mV/Div. Sensitivity, Delayed Sweep, X10 Sweep Magnification. Equivalent Oscilloscopes cost 100s of dollars more. Supplied under contract to the A.B.C.



Hitachi new generation oscilloscopes are unequalled for reliability, operating ease, technical features and value for money. You can confidently buy HITACHI Test Instruments for year after year of trouble-free use.

Prices + S/Tax 15%. Subject to change, FOT Sydney.



V302 30 MHz

\$955

Dual Trace 30 MHz 1 mV Sensitivity per division. Built in delay line plus many other features. Ideal for general purpose, transceiver and TV service, and digital use. The only 30 MHz 1 mV oscilloscope available for less than \$1,000. In use by the CSIRO.



* New Iow price. * V152 15 MHz

Dual Trace 15 MHz, 1 mV Sensitivity, XY operation, TV sync separator circuit. Sweep times magnifier (10 times) Trace rotation Z Axio Input. Excellent value for money. Supplied to many Government Departments and National TV Service Companies.

HITACHI AVAILABLE FROM:-

N.S.W. Radio Dispatch Service, David Reid Electronics, Standard Components, Emtronics, D.G.E. Systems Newcastle.

Vic. Ellistronics, G.B. Telespares, David Reid Electronics, ECQ Electronics, J. H. Magrath & Co. Pty. Ltd.

Qld. Audiotronics, ECQ Electronics, St. Lucia Electronics.

S.A. Bee Jay Electronics. W.A. Reserve Electronics.

Tas. George Harvey Electric Launceston and

Standard Components

Pty. Ltd. "STOCKISTS IN ALL STATES"

10 Hill St., Leichhardt N.S.W. 660-6066




HERE IT IS!

Over 20 of our top-popularity projects from recent years' ETIs plus several projects from a few years back that have enjoyed renewed interest. All assembled in one big volume - there's something to suit every electronics enthusiast's interest, from the ETI-250 Simple House Alarm to the ETI-1500 Discriminating Metal Detector, from the ETI-325 Auto-probe to the ETI-562 Geiger Counter, from the ETI-724 Microwave Oven Leak Detector to the ETI-565 Laser. TWENTY projects, in all -PLUS: 'An Introduction to Lasers', 'pH — the Acid Test' and 'Experimenting With Ultrasonics'. Top Projects Vol. 7 also contains a Shoparound guide on where to obtain pc boards, front panels, kits and components for the projects between its covers.

ON SALE NOW AT NEWSAGENTS AND SELECTED ELECTRONICS SUPPLIERS. Or you can obtain a copy direct from ETI for \$3.95 plus 65 cents post and handling. Send your cheque or money order to ETI Magazine, 15 Boundary St, Rushcutters Bay NSW 2011. Ask for: 'Top Projects Vol. 7.'





Our company has for sale 1500 of the most superbly made binders you've ever seen in your life!

We bought them for a data service which has since closed down. They are specifically intended to hold data sheets and similar material which must be referred to constantly. All those for sale are brand spanking new — but we can show you some old ones that have been in constant hourly use for over 20 years and they are still as new!

We know this sounds like hyperbole, but these devices can only be described by using superlatives. They're made (like a Rolls-Royce!) by the Swedish company Aggripa.

For example, the hinge assemblies are made of heavy-gauge plated steel. The spine and all outer edges of the covers are heavy-gauge enamelled steel. Apart from the steel hinges holding the covers, the spine itself is hinged down the centre, enabling the binder to lie completely flat for easy insertion and removal of material.

As may be seen from the pix, material is held in place by an eight-hole pin mechanism — actuated by a remote control trigger at the bottom of the spine.

These binders are ideal for housing valued reference material, data sheets, etc., etc.

These binders are not normally obtainable in small numbers
— if they were the retail price would be at least \$25 each.

We are offering them exclusively to ETI readers for the absolute bargain price of \$10 each (plus \$2.00 post and packing). See also inset table for quantity prices.

These binders may be inspected at our Sydney and Melbourne offices during normal working hours.

UNCONDITIONAL MONEY-BACK GUARANTEE.

ETI guarantees to return the purchase price in full and without query to any reader/s not totally satisfied with their purchase, providing the goods are undamaged and returned within seven days of receipt.

PLEASE FOR	WARD	(QTY) OF BINDERS.					
I ENCLOSE CHEQUE/POSTAL NOTE FOR							
Name							
Address							
	Postcode						
Please make out cheques to ETI and forward together with order to BINDER OFFER, Electronics Today International, 15 Boundary St, Rushcutters Bay NSW 2011.							
PRICES							
1-5	\$10 each \$9.00 each	plus \$2.00 each p & p.					
25 plus	\$8.00 each	free					

review

On test

The objective testing of the unit's performance reveals that the unit has lost little in the way of desirable characteristics as a result of the changes in

design philosophy.

The most important parameter is undoubtedly the FM sensitivity, which is 16 dBf for 26 dB signal to noise ratio on mono and 31 dBf for 46 dB signal to noise ratio on stereo. The mono figure is not quite as good as the manufacturer claims, whilst the stereo figure is slightly better. The signal to noise figures are, however, exactly as claimed by the manufacturer and the frequency response is almost exactly the specifica-

tion figures quoted.

The channel separation is better than 36 dB at 1 kHz and is certainly better than 25 dB at all frequencies between 20 Hz and 16 kHz. Overall the FM tuner section provides very clean performance that is well up to the needs of most fastidious listeners. By contrast, the AM tuner section has a frequency response of 35 Hz to 1.6 kHz and is typical of the poorer AM tuners that we have recently seen. The sensitivity of the loop antenna is 300 microvolts per metre and this is only just good enough for local reception. In poor signal strength areas in the major Australian cities this would require the supplementary connection of a trailing wire antenna to provide sufficient signal strength for acceptable reception.

The subjective performance of the tuner on FM is remarkably good. I listened to a wide range of FM programmes at home for over a month and found that its performance was truly excellent (and that the FM stations in Sydney are improving with age). Whilst its overall sensitivity is not quite as good as some of the other expensive tuners we have recently reviewed, its ease of tuning and the quality of the signal it produces are every bit as good. With only a simple folded dipole in my home, which is not in a particularly good signal strength area, all seven of Sydney's FM stations were received with adequate signal to noise ratio and generally better than 50 dB, during both day and night.

By contrast the AM reception with just the loop antenna falls short of a fully adequate performance and is further marred by the narrow band width of the AM section's intermediate frequency stage. Whilst the AM section is good enough for listening to the news,

it is, in my opinion, unsuitable for listening to music and is only little better than telephonic reception.

The TX-710 synthesised tuner has many attributes, the most important being the quality of its FM reception, its ease of usage, and the simplicity of its design. Given a reasonable aerial it provides excellent FM reception and would undoubtedly be an asset to anyone wishing to enter into the realm of FM reception or who is thinking of discarding an older and less effective FM tuner.

Dimensions: 420 mm wlde by 94 mm high

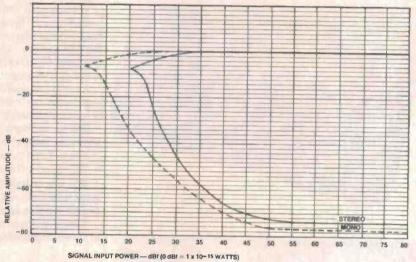
Weight: by 270 mm deep

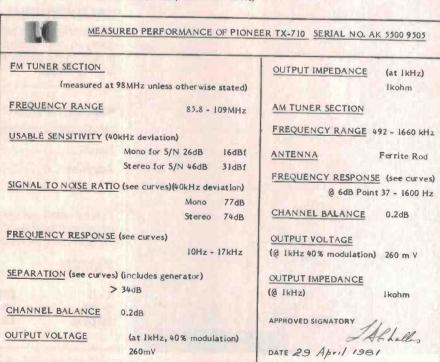
Manufactured in: Japan by Ploneer Electronic

Price: Corporation

Distributed by: Pioneer Australia Ptv. Ltd.

Absolute copyright in this review and accompanying measurements is owned by Electronics Today International. Under no circumstances may any review or part thereof be reprinted or incorporated in any reprint or used in any advertising or promotion without the express written agreement of the Managing Editor.





ALL CALCULATORS NOW POST FREE!

HEWLETT-PACKARD

HP41C \$318 (\$285) HP41CV \$412 (\$370) SYSTEM 1 HP41C and Card Reader \$630 (\$565) SYSTEM 2 HP41CV, Card Reader and Printer \$1066

Memory and Application modules \$39 (\$35) Quad Memory modules 1600 steps \$122 (\$109) Card Reader \$273 (\$245) Printer \$489 (\$439) Wand \$159 (\$142.50) HP32E \$69.95 (\$62.50) HP33C \$115 (\$103) HP34C \$192.50 (\$173)

42 FUNCTION SCIENTIFIC **CALCULATOR APF 5602**

Full statistics. functions too. 12 months warranty. \$17.50 (\$15) each 5 plus orders \$14.50 (\$12) each



TEXAS

Ti59 Calculator \$285 (\$255) PC100C Printer \$245 (\$219) PACKAGE DEAL Ti59 and PC100C \$510 (\$454) Ti58 Calculator \$157 (\$140) Modules for 58C/59 \$39 (\$34 50) Ti55 Calculator \$61 (\$54.50) (if any Texas models are offered at a lower price we will better it)

Prices in brackets exclude sales tax.

SUPER SPECIAL \$28.95 LOOK! YOU CAN OWN A **REAL COMPUTER NOW!**

YES ALL IN ONE BEAUTIFUL CABINET

with 80 character non glare screen, twin Z80A processors, 32K RAM, 350 KON disks. Your own "SUPERBRAIN"



ONLY \$3990 excl. tax

\$4580 incl. tax (from \$24 per week leasing)

Recommended price \$5542.50 — offer for July and August only.

BUSINESS COMPUTER SYSTEMS



DIABLO—SORD—INTERTEC
—NORTHSTAR

We have a package for you, and the facilities to customise a system to your exact needs just ask. No obligation.

alculator & omputer

3 ROWLEY STREET SEVEN HILLS NSW 2147 **PHONE 8.30 AM TO 3.30 PM** (02) 624-8849 (02) 624-8400 Open Thursday nights till 8.00 pm

PHILIPS LOUDSPEAKERS

Price per Box of 10 \$19.00 **OPUS UDC90** \$19.00 AMPEX 20/20 C90 \$33.00 AMPEX GMI C90 **AMPEX PROF C45** \$7.50 AMPEX PROF C90 \$14.90

Mail order charges: Up to 20 - \$2.75

20 to 50 — \$3.50 Over 50 - \$5.00

PROFESSIONALLY DESIGNED SPEAKER KITS

See us at Northpoint Hi-Fi for the new range of Philips Loudspeakers. We have the ETI-designed Series 4000 on display. Both the 4000/1 and 4000/2 can now be supplied fully assembled in timber veneer, or if you prefer to make your own boxes, we can supply the speaker components and networks.

We now also have a very efficient 50 watts 12" 3-way set of speakers available, ready to go, for only \$249 per pair.

Come in for an audition or write for further information.





you can have all the features of expensive commercial amps at a fraction of their price.

Contains IES!

Electronents the genuine non-standard hits with transformer!

Especially barts:

... when you build the

Playmaster Mosfet Amp MAGNIFICENT!
EVEN A NEW
RANGE OF
MAGNIFICENT
PRO-QUALITY
KNOBS - JUST
FOR THIS AMP!

designed from Playmestar stereo amplifier

Complete with our EXCLUSIVE 'Sorry Dick it doesn't work' return coupon.

This is it: the new Playmaster Power Mosfet Stereo Amplifier, as described in the current issue of Electronics Australia. It's the latest in the incredibly successful series of Playmaster amplifiers (over 10,000 Twin 25's & Forty/Forty's built!) but this one really has everything:

- State-of-the-art POWER
- Low-noise FET input preamps!
- Over 50 watts per channel!
 Speaker switching plus loudness & muting controls!
- And a brand new professional
- styling!

 Complete with our famous step-by-step instruction manual!

Cat. K-3610

SAVE OVER \$10.00:
This kit INCLUDES the optional loudspeaker protector circuitry:
AT NO EXTRA CHARGE

\$159°°

DICK SMITH Electronics




SEE OUR OTHER ADS FOR FULL ADDRESS DETAILS



NORTRONICS

AUDIO & DIGITAL TAPE HEADS



for long life extended response

- · Replacement heads for cassette decks, reel to reel decks, cartridges and cassette recorders. Also professional recorders and duplicators
- Will fit AMPEX, SCULLY, TEAC, ATC, GATES, PENTAGON and many more.
- Specification sheet of all Nortronics heads available on request.
- Complete range of Alignment tapes for cassette, reel to reel and cartridge decks.
- REGULAR MAINTENANCE ENSURES
 CONTINUED OPTIMUM PERFORMANCE. Nortronics manufacturers a full range of audio care products.

MAGNETIC TAPE DEVELOPER



ALIGNMENT



SPLICING BLOCKS



TAPE HEAD CLEANER




SPLICING TABS

- NORTRONICS audio care products are designed to care for and maintain your valuable recording equipment.
- SEND TWO 22c STAMPS FOR OUR FREE BROCHURE ON THE COMPLETE NORTRONICS ACCESSORIES RANGE.



2 Bengal Crescent, Mount Waverley, Vic. 3149. Ph: (03) 277-9989.



...and that's just for starters

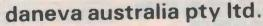
GENERAL INSTRUMENT'S new short form catalogue, an essential laboratory tool, has got the full story. Get one FREE from your local distributor or favorite electronics dealer. If he hasn't got one, tell him to call us.

Authorised Dealers: Sydney (02) E & M Electronics 51 5880 AED 632 6301 Applied Technology 487 2711 Wollongong (042) Macelec 29 1455 Newcastle (049) G.L. Electronics 69 5424

Brisbane (07) Baltec 36 5183 ACT (062) Ortex 82 4995

Perth (09) Micro Controls 325 2444

Adelaide (08) Rogers Electronics 42 6666 Melbourne (03) Ellistronics 602 3282 Ritronics 489 8131 Stewart Electronics 543 3733



66Bay Road, Sandringham, Vic., 3191. Ph: 598-5622 Telex: AA34439



MIRIONARI

Where readers can advertise — For Sale/Wanted/Swap/Join.

 We'll publish up to 24 words (maximum) totally free of charge for you, your club or your association. Copy must be with us by the 1st of the month preceding the month of issue. Please — please — print or type adverts clearly, otherwise it may not turn out as you intended! Every effort will be made to publish all adverts received however, no responsibility for so doing is accepted or implied. Private adverts only will be accepted. We reserve the right to refuse adverts considered unsuitable.

• Conditions: Name and address plus phone number (if required) must be included within the 24 words. Reasonable abbreviations, such as 25 W RMS or 240 Vac, count as one word. Adverts must relate to electronics, audio, communications, computing etcgeneral adverts cannot be accepted. Send your advert to:

ETI Mini-Mart, Modern Magazines 15 Boundary St, Rushcutters Bay NSW 2011

AUDIO

ETI 4600 synthesiser with excellent keyboard. **DBX 117** compressor/expander. Frequency counter. Any offers considered. Phone Christo (02)82-5502.

THE RECORDING SOCIETY of Australia, established 1964, invites you to join monthly demonstrations, lectures, live recordings, etc. For information and syllabus write to Don Patrick, 33 Argyle St, Macleod Vic 3085. Phone (03)459-1717.

WANTED TO BUY: ABC type 3 Model A54B, valve power amplifiers or similar. Will travel to buy. Phone John (02)869-1840, evening.

BOOMERANG TAPE RECORDING CLUB, Make friends all over Australia through taping. Come and join us. For information about the club, B.T.R.C., P.O. Box 155, Carlingford 2118.

WANTED: Wharfedale Super 12/RS/DD twin cone Mk II loudspeakers — any condition. M. Sheriff (02)949-2454.

ETI 4000/1 speakers with Pioneer Rondo 3000 amp/tuner, AR XB 77 turntable fitted with Shure V15/III cartridge, \$800 the lot. John (062)47-0491.

CAR RADIO/CASSETTE, Pioneer KP-4000A, with speakers. Hardly used, good condition. Complete with owner and installation manuals. Value at \$100. Phone G. Brooker, (049)63-4469.

DENON 103 cartridge and AU 320 transformer, A1 condition, little used, \$120 ono. R. Ellis, 40 Seaview Ave, Taroona Tas. 7006.

WANTED: High quality valve amplifiers or output transformers. Must be 50 watts rating or better. Details to L. Anderson, 30 Lycett St. Weston ACT 2611. (062)88-8183.

THE TAPE CLUB of Australia invites you to join in this club. Enter a whole new world through your tape/cassette recorder. Membership form and information from 7 Colemen Ave, Homebush, NSW 2140. Phone (02)76-5330 after 6 pm.

PLAYMASTER 50 W/RMS/ch MOSFET amp, fully built, tested and guaranteed for two years, \$195. Also graphic equaliser, \$135. Phone Jim (03) 878-8326, 7-8 pm.

FOR SALE: ETI 740 FM Tuner with electronic tuning and AM tuner built in, \$120 ono. Ring Salvatore after 5.30 pm. (02)660-5120.

MOBILE DISCO for sale, unit with graphic equaliser, speakers, amplifier, lights, mirror ball, records, accessories. Good condition, \$850. 140 Old South Head Road, Vaucluse 2030. (02) 337-1033

ETI 466, 300 watt amp module with massive heatsink and transformer. Module constructed but not tested, \$100. Phone Alec Simes (049)69-1198.

ORGAN kit, requires only final assembly. Schober Recital, including combination action, console, pedals, bench, speakers. K. Poole, 28 Devon Road, Claremont WA 6010. (09)384-0584.

COMMUNICATIONS

FOR SALE: Linear amp 150 W PeP. CB base station - 22 W. Work the world, 80 ch, and QSL cards to prove. 22 countries. \$300 or best offer. Box 27, Chadstone Centre, Melbourne 3128.

FOR SALE: FRG-7 com receiver, \$200. FT-101E transceiver, \$500 ono. Phone P. Walch, Ulverstone (004)25-2324.

CB RADIO: Signet SSB/AM mobile/base station. Separate SWR meter, power supply, 60ft coax, plugs, \$150 ono. Robert Begg (08)31-0310.

COMPUTERS

FOR SALE: ASR33 teletype. Fully operational and in very good condition, \$490. Phone Harry (03)848-

OSI C4P and documentation, Philips cassette and programs - urgent sale, \$915 ono. (02)692-3795, A. Valois.

EPROMS programmed to your requirements, types 2708, 2716, 2516 & 2532. For Information send stamped addressed envelope to T.S. Huett, P.O. Box 204, Springwood 4127.

TRS 80, Apple II, OSI owners: lists of tokens with notes on program storage and simple renumber program, \$3. P. Bessell, P.O. Box 1220, Southport

MICROPOLIS 1041 MOD-I 143K disk. Heaps of software included. BWD 504 6MHz CRO, ideal for micros. Power supply 25A 5V, 5A +/- 12V and caps 48000 uF. Any or all, Stephen Dennis. Phone (02)630-5552.

COMPLETE SYM-1 SYSTEM: Including KTM-2/80 keyboard, SYM microcomputer board and BASIC interpreter, but no power supply, \$650. Assembler ROMs also available. Ring Salvatore after 5.30 pm, (02)660-5120.

WANTED: S100 Expandoram dynamic memory board without RAM chips, and Vector MZ computer case with card guides, etc. Phone Mario Nicotra, Burwood. (02) 74-9762.

2650 COMPUTER with 4K RAM, 6 A power supply, EA VDU (300 baud) and cass. Interface, micro BASIC, lots software, \$300. Also Dream 6800, power supply, software and chipos manual, \$200. R. Van Bremer, 5 Morris Rd, Croydon, Vic (03) 723-1728 a.h.

ATTENTION SORCERER FANS: Anyone Interested in contributing to a national Sorcerer Magazine, ring Paul (02)30-1839.

FLOPPY DISK drive and disks. 8-Inch Memorex FDIV, 64 track, with controller (faulty) and all manuals, circults, etc. Drive perfect, 20 hrs use. \$300, (02)84-1961.

COPYRIGHT: The contents of Electronics Today International and associated publications is fully protected by the Commonwealth

Copyright Act (1968).

Copyright extends to all written material, photographs, drawings, circuit diagrams and printed circuit boards. Although any form of reproduction is a breach of copyright, we are not concerned about individuals constructing projects for their own private use, nor by pop groups (for example) constructing one or more items for use in connection with their performances.

Commercial organisations should note that no project or part project described in Electronics Today International or associated publications may be offered for sale, or sold, in substantially or fully assembled form, unless a licence has been specifically obtained so to do from the publishers, Modern Magazines (Holdings) Ltd or from the copyright holders.

LIABILITY: Comments and test results on equipment reviewed refer to the particular item submitted for review and may not necessarily pertain to other units of the same make or model number. Whilst every effort has been made to ensure that all constructional projects referred to in this edition will operate as indicated efficiently and properly and that all necessary components to manufacture the same will be available no responsibility whatsoever is accepted in respect of the failure for any reason at all of the project to operate effectively or at all whether due to any fault in design or otherwise and no responsibility is accepted for the failure to obtain any components parts in respect of any such project. Further, no responsibility is accepted in respect of any injury or damage caused by any fault in the design of any such project as aforesaid. The Publisher accepts no responsibility for unsolicited manuscripts. illustrations or photographic material.

SELL: SYM-1, 2708 burner and p/supply in console, 4 manuals; also single board 6502 micro, spare ICs, \$290 ono. J. Powell, 121 Victoria Rd, Punchbowl, (02)269-6959.

STRINGY FLOPPY, 25 wafers, \$300. Centronics 779 printer, I/case mod, \$800 or reasonable offer. R. Worley, 9 Henderson Court, Glen Waverley Vic. Phone (03)233-1986.

AIM65, \$250; 6 \$100 wirewrap cards, \$20 each; OAE papertape reader OP 80 A, \$40; ITT instructor microcomputer, incl course, \$250. T. Hooft, (02)807-3961.

TRACTOR FEED: 11' x 14" fanfold paper, 5-ply, \$8 a box; single ply \$17 a box. Model 15 governed motors, new, \$7.50. R. Long, 46 Gloucester St, Sydney. Phone (02)27-2982 a.h.

S100 RAM boards — A & T; 2 SME 16K static, bank select, 4 MHz 2114s - \$200 ea. 1 SSM8K static, 2112s - \$125. R. Young (055)72-3082 a.h.

SINCLAIR ZX80 USERS: 3K RAM expansion just plug in to use - plus over \$40 software on cassette. \$65 the lot. (03)729-5751 a.h.

CARD PUNCH IBM 24, recently overhauled, excellent condition, including circuit diagrams, \$200 ono. Phone P. Taylor, Beecroft NSW (02) 84-5335.

FOR SALE: OSI Superboard II, 8K RAM, RS232 & TTL interfaces, homemade box and power supply, lots of software and documentation, \$450. Ph. (076) 30-8122.

FOR SALE: JPC products TC-8 high speed cassette interface for TRS-80 with manuals and operating software, \$110. Phone (03)29-4194.

TEXAS TI-58 programmable calculator with constant memory, \$80. PC-100C printer/plotter, \$150. Maths/utilities module for TI 58/59, \$20. Phone (02) 570-6931 a.h. only.

SIGNETICS KT9500 (2650), assembled, never used, documentation included, as new condition, \$80. Phone (b.h.) (02) 217-2140, (a.h.) (043)

S2650 MACHINE LANGUAGE DEBUG: Singlestepping, execution trace, multiple breakpoint facilities for debugging programs, documented listing, \$10. C. Burrows, 45 KonInderie Pde, Narara NSW 2250. (043) 28-2671.

COMPUTERS: One ASR33 teletype with RS232 interface, together with full maintenance manuals, \$600 or nearest offer. Phone A. Leo (02) 638-0166, ext 286.

MINISCAMP computer, 90% assembled, complete kit, never run, all in as new condition, \$35. M. Gardiner, P.O. Box 132, Alstonville 2477. Phone (066) 38-3215.

2 MPI B52 Mini-floppies, power supply, case and manuals, never used, suits all micros. All for \$1100 or offer. John Hall, Double Bay (02) 36-5170.

FOR SALE: One KTM-2 keyboard/VDU unit, \$200 ono. R. Hall, c/- P.O., Southbrook 4352.

OSI USERS: Beginner, enthusiast, or "just looking". Our club can help. Meetings in Sydney, newsietter, information. Contact NOTICE, P.O. Box 250, Kingsford NSW 2032.

ETI-641 S100 PRINTER complete with printer working ok, \$200 ono. Contact P. Harbort, P.O. Box 23. Eldsvold 4627. Phone Eldsvold 9.

FOR SALE: Exidy Sorcerer 47K, complete with word processor pak, cassette, green VDU, micro 80 printer, console. Bought September. \$2100 ono. Phone (042)29-3867, Saturday mornings.

ASR-33 teletype, tape punch and reader, 240 V transformer in stand, 20 mA/RS232 interfaces, \$600 ono. Matt (ah) (02) 773-3383, Padstow NSW.

MISCELLANEOUS

SELL: 60/40 solder packs, \$1; radio module \$4; 240V/16V plugpak \$7; 240V/6V transformer \$5; JP 274 walkie talkie \$10. K. Howell, Box 405, Renmark 5341 S.A.

WANTED: VALVES 12AX7, 12AU7, 6CG7/6FQ7, 6SN7 GT, KT88, EL34, prefer new. Condition and prices to L. Anderson, 30 Lycett St, Weston ACT 2611. (062)88-8183.

PHOTOCOPIER: Apeco roll-fed photocopier, complete with one full roll of paper, three containers of replenisher, three ink refills. In need of T.L.C. Best offer accepted. Contact Jan Collins at ETI, (02)33-4282 during office hours.

COPY USA PATENT: The Echlin Stationary Amature Generator, designed to produce six times more output than input: \$6.00. G. Egel, 18 Sturt St, Loxton 5333.

WANTED: Electronic hobbyist penfriend, age 15. Write Charlie Loeven, 44 The Corso, Surfers Paradise Qld 4217, Australia.

SORCERER OWNERS

BUSINESS SOFTWARE: Tape based.

Management Report: See where & how money is spent Cashbk/journal, gen. ledger, P/L state sheet, Plus String Saver \$1: Moneychart: Analyse monetary flow, budget/actual \$58.00 Stock: Complete, easy, fast stock control \$109.50 Supercalc: Sorcerer becomes a 'Super Calculator' \$12.50 Barchart: Discover average/trend on p'ductivity etc.

Word Processor Pac: Exidy, easy to use

SORCERER PERIPHERALS: Sanyo Green Screen Monitor: Perfect resolution \$291.00

Vista V200-E Floppy Disk Systems 200K-800K from \$990.00 FDS Disk Systems 300K No expansion bus needed \$1190.00

Micropolis Quad Density Dual Disk Drives \$1699.00
'Economy' Impact Dot-matrix printer \$495.00
Epson MX-80. 80 column Dot-matrix printer ... \$990.00
FP-1500. Dalsy Wheel, Word processor printer \$1900.00

COMPUTER GAMES:

Galactic War: Aggro Klingons great graphics. 32K \$15.95
Fastgammon: Dynamic Backgammon from the Sorcerer

Audiotrek: Exciting trek battle c/w audio unit. 32K 524 Air Traffic Controller: Just like the real thing \$11. Graphic Games 2: Six games of skill & daring \$11. \$11.95

UTILITY SOFTWARE: Tape based String Saver: Save Exidy Basic string arrays Eddit: Merge/renumber/edit Basic programs Util 3: Use your development Pac efficiently

SPECIALIII
Complete tape based BUSINESS SYSTEM. Incl. 48K
Sorcerer Computer, Green Screen Monitor, Mini-printer,
Tape deck, Motor Control, Word Processor Pac, ALL
Business Software advertised above. Up and
Ready to Use
\$2795.00

Write for FREE Catalogue

tware P.O. Box 364
Edgecliff NSW ource 2027

Need Specialised Software/Advice Call us (02) 33 4536



Shop: 418 Bridge Road, Richmond, Vic. Mail: PO Box 347, Richmond, 3121, Vic.

OHIO - OSI - 6502

(SII, C1P unless specified)

HARDWARE

Ut Line renumberer

Superboard II; C1P, series 2 version.
Mother board system — mother board, 8K RAM board, VIA/PIA, floppy controller, cables, kits, assembled and tested, if required.
EPROM — DA BUG III — cursor control/single key basic —

Pascelf and level II

Superboard smoky cover, or metal box, or fibreglass case (holds case).

R.F. modulators, power supplies, monitor TV's. 2114

OHIO SOFTWARE

.\$8.95

U11 Modem — C2/4/8	\$11.95
U13 Word processor	\$39.00
U15 Dissassemblers	\$19.95
U19 Cursor control C1P or C2/4/8 (specified)	\$11.95
	\$19.95
U24 Full assembler	
121 Morse code: receiving - converter and tape	\$16.95
123 Light pen instruction	\$6,00
125 R.T.T.Y. for C1P: send /receive with tape	.\$16.95
IZO N. I. I. I. IUI UIT. SCHOMOCONO WITH TOPOLITION	
126 Cheap modern (data sheets) - C1P	34.95
B5 Mailing list	\$8.95
T1 The First Book of OSI (Aardvark)	\$16.95
TI THE THAT DOOR OF COST (PRIOREIN)	
T2 Aardvark Journal (\$2.50 each) 6 issue subscriptio	11.314.00
T5 OSI Basic in ROM (rewritten & expanded)	\$9.95
K2 Catalogue of over 100 pieces of softward	\$1 95
KS Catalodiffs of past 100 bieces of sourward	

Allow postage on software: 1-2 items \$1.00, 3-5 \$1.50, 6-9 \$2.00. 10 or more items \$2.50

All prices INCLUDE sales tax Prices subject to change without notice.

AIM-65 - SYM-1 Affordable Instrumentation



HDE Dual RS232 Communications Card A&T \$315

Dual ported communications card. 2 X 6551, programmable on card baud rate generator.



Music Synthesizer

8 bit D to A with filter and amplifier. A&T \$55

AIM and SYM software available.



PO Box 6502, Goodna 4300 Phone (07) 288-2757

BANKCARD available for Australian & NZ customers. Same P&P for NZ & Australia. Prices subject to change without notice. Plus sales tax if applicable.

The moving coil replacement from Stanton Magnetics... the revolutionary 980LZS!



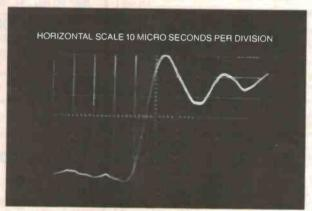
Now from the company to whom the professionals look for setting standards in audio equipment comes a spectacular new cartridge concept. A low impedance pickup that offers all the advantages of a moving magnet cartridge without the disadvantages of the moving coil pickup. At the same time it offers exceedingly fast rise time—less than 10 micro seconds—resulting in dramatic new crispness in sound reproduction—a new "openness" surpassing that of even the best of moving coil designs. The 980LZS incorporates very low dynamic tip mass (0.2 mg.) with extremely high compliance for superb tracking. It tracks the most demanding of the new so called "test" digitally mastered and direct cut recordings with ease and smoothness at 1 gram **\frac{1}{16}*

The 980LZS features the famous Stereohedron™ stylus and a lightweight samarium cobalt super magnet. The output can be connected either into the moving coil input of a modern receiver's preamps or can be used with a prepreamp, whose output is fed into the conventional phono input.

For "moving coil" audiophiles the 980LZS offers a new standard of consistency and reliability while maintaining all the sound characteristics even the most critical moving coil advocates demand. For moving magnet advocates the 980LZS provides one more level of sound experience while maintaining all

the great sound characteristics of cleanliness and frequency response long associated with fine moving magnet assemblies.

From Stanton... The Choice of The Professionals.



Actual unretouched oscilloscope photograph showing rise time of 980LZS using CBS STR112 record.



IMPORTERS AND EXPORTERS OF AUDIO EQUIPMENT

WA Head Office: 156 Railway Parade, Leaderville, 6007. Phone (09) 381-2930. NSW Office: 7 Jordan Road, Wahroonga, 2076. Phone (02) 487-2543.

	CIRCUITS CIRCUITS CIRCUITS Scale
and I ransistors	728555 55 55 55 55 55 55 55 55 55 55 55 55
200	## CIRCUITS 25K
Tor Japanese	\$ CONTROLLED BY THE PROPERTY OF THE PROPERTY O
\ \ \ \ \	TRANSISTORS
<u>-</u>	Sec 258 Sec 25.4 2.0 2.0 25.5 2.0 2.0 24.7 2.0 51.1 2.0 24.7 2.0 51.1 2.0 24.7 2.0 51.1 2.0 24.7 2.0 51.1 2.0 24.9 2.0 51.2 2.0 25.6 2.1 2.0 55.2 25.6 1.10 51.2 2.0 25.6 1.1 55.2 2.0 25.6 1.1 55.2 2.0 26.0 52.3 3.2 2.0 56.1 5.2 1.1 5.2 56.2 1.1 5.2 1.1 56.2 1.1 5.2 1.1 56.2 1.2 5.2 1.1 56.2 1.2 5.2 1.1 56.3 1.2 5.2 1.1 6.0 5.1 5.2 1.1 <



For further technical information contact your nearest Warburton Franki Office.

WF WARBURTON FRANKI

true RMS capability.

Now you can measure the exact power content of **any signal**... regardless of waveform. Beckman delivers the new TECH® 3030 multimeter with true Root Mean Square capability and many more fine performance features.

Unlike the common average responding multimeters calibrated to measure only sine waves, the TECH 3030 with true RMS capability glves you accurate readings of both sine and non-sine waveforms.

True RMS makes a significant difference in accuracy when measuring switching power supplies, flyback power circuits, SCR or TRIAC controlled power supplies or any other circuit generating a non-sine signal.

Measurement Comparison Chart					
Waveforms (Peak = 1 Volt)	Average Responding Motor	Bockman TECH 3030	Correct Reading		
Sine Wave	0.707V	0.707V	0 707V		
Full Wave Rectified Sine Wave	0.298V	0.707V	0.707V		
Malf Wave Rectified Sine Wave	0 382V	0.500V	0 500V		
Square Wave	1.110V	1.000V	T 000V		
Triangular Sawtooth Wave	0.545V	0.577V	0 577V		

The TECH 3030 also accurately measures the entire audio band up to 20 kHz. But that's not all you can expect from Beckman's finest multimeter.

You also get 0.1% basic dcV accuracy, Instant continuity checks, 10 ampere current ranges, a separate diode test function, 22 megohm dcV input impedance, and an easy-to-use rotary switch.

Enclosed in a rugged water-resistant case, the TECH 3030 can take a 2-metre fall onto concrete and still perform up to specification. And to further ensure reliable, trouble-free operation, the TECH 3030 gives you 1500 Vdc overload protection, RF shielding, 2000-hour battery life, gold switch contacts, and fewer electronic components to worry about.

- ADELAIDE (08) 356-7333
 BRISBANE (07) 52-7255
 HOBART (002) 28-0321
- MELBOURNE (03) 699-4999
 PERTH (09) 277-7000
 SYDNEY (02) 648-1711
- AUCKLAND N.Z. (09) 77-0924 WELLINGTON N.Z. (04) 69-8272



Electronics Today International is published by Modern Magazines (Holdings) Ltd, 15 Boundary St, Rushcutters Bay NSW 2011. It is printed (in 1981) by Offset Alpine, cnr. Wetherill and Derby Sts, Silverwater NSW, and distributed by Gordon and Gotch.

Editor Roger Harrison VK2ZTB Technical Editor David Tilbrook VK2YMI Production Editor Jane Clarke B.A. (Hons) **Editorial Staff** William Fisher B.Sc. (Hons) J.B. Scott B.Sc./B.E. (Hons) VK2YBN Graeme Teesdale Jan Vernon B.A. Phil Wait VK2DKN Art Direction and Technical Photography Ivy Hansen Layout **Bill Crump** Typesetting Lin Booth Reader Services Jan Collins

Managing Editor

Acoustical Consultants

Collyn Rivers

Mail enquiries: There is no charge for replies, but a foolscap-sized, stamped, addressed envelope must be enclosed. Queries relating to projects can only be answered if related to the item as published. We cannot advise on modifications to projects, other than errata or addenda, nor if a project has been modified or if components are other than specified. We try to answer letters as soon as possible. Difficult questions may take time to answer.

Phone enquiries: We can only answer readers' technical enquiries by telephone after 4.30 pm. In enquiring by telephone about back issues or photostats, please ask for the Subscriptions Department.

(02)33-4282

Editorial and Sales Office: 4th Floor, 15 Boundary St, Rushcutters Bay NSW 2011. Ph. 33-4282; TIx: 27243

Sales Manager: Bob Taylor Sales Admin: Jan Collins (address as above)

Melbourne: Virginia Salmon, 150 Lonsdale St, Melbourne Vic 3000. Ph: 662-1222; Tlx AA34543.

Adelaide: Admedia Group, 24 Kensington Rd, Rose Park SA 5067, Ph: 332-8144; Tlx AA82182.

Brisbane: Geoff Horne Agencies, 16 Bellbowrie Centre, Bellbowrie Old 4070. Ph: 202-6813.

Perth: Aubrey Barker, 133 St Georges Terrace, Perth WA 6000. Ph; 322-3184; Tlx: AA93810

New Zealand: Geoff Collins, P.O. Box 39163, Auckland NZ. Ph: (9)760-150.

United Kingdom: Australian Consolidated Press, Ludgate House, 107 Fleet St, London EC4A 2AL. Ph: 353-1040; Tlx: 267163.

Japan: Genzo Uchida, Bancho Media Services, 15 Sanyeicho, Shin Juku-Ku, Tokyo 160. Ph: 359-8866; Cable: Elbanchorito; Tix: BMSINC J25472 Tokyo.

USA: Peter Samuel, Australian Consolidated Press, 444 Madison Avenue, New York NY 10022. Ph: 751-3383; Tlx: 620892.

The publisher accepts no responsibility for unsollcited manuscripts, illustrations or photographic material.

Louis Challis & Asso	The publisher accepts no respon	nsibility for unsolicited ma	nuscripts, illustrations or photographic material.
ORDER FORM			
I enclose \$ for (tid Send orders to: ETI, 4th F	ck appropriate box/es). All prices include loor, 15 Boundary St, Rushcutters Bay N	postage. SW 2011. Phone: (02)33-4282.
Subscriptions	\$23.30 per year within Australia \$28.80 overseas (surface mail) Airmail rates on application	\$	NAME (Please print)
Back issues	\$2.50 from April 1977 on (October 197	'8 un a vail a ble)	ADDRESS
or photocopies Project No Project No Project No Project No Project No	\$2.50 per article per issue Month Year Month Year Month Year Month Year Month Year Month Year	\$	
Binders	No @ \$6.10 in NSW No @ \$7.50 in other states	\$	POSTCODE



'THE best laid plans of mice and men gang aft agley ...' said Robert Burns. That little gem is a literary refinement of Murphy's law, of course. It sprang to mind when Gary Johnston of Jaycar showed us an item from the Sydney Sunday paper, the Sun Herald, of April 26. Margaret Sydney runs a column of helpful household hints called 'You Say, We Pay'. Every week she has a number of Star Hints. The April 26 item is reproduced below — without further comment!



• If you intend to store batteries in the freezer (for longer life), make sure you wrap them well in foil to keep moisture out.

Penultimate pun-star?

Well, the computer punsters were out in force in an all-out effort to "have the last byte" at the Great Dregs Pun Competition, as Mike Scott of Palm Beach said, who sent two puns, but ...

P.J. Crawford of Glenhuntly in Victoria sent several; here's a sample — 'Don't say watt, say pardon!' Wayne Brown from Dromana in Victoria sent, 'Is a pull-up resistor an electronic policeman?' and Greg Bond of Cranbourne South (another Victorian!) sent one too long to publish. Sorry, Greg.

Our lucky final winner sent the following story: Two design technicians in a large electronics firm had just finished prototyping their new dotbar graph driver display. The board included only an IC and a handful of LEDs. All connections were accomplished cheaply using small wire bridges. Said one to the other, "It's nothing but the bare necessities. But what shall we call it?"

His mate replied, "How about ... bridge-it bardot!"

It certainly raised the most groans around the office! A copy of Test Gear Vol. 2 is on its way to Michael Carden of Belgrave South in ... you guessed it, Victoria!

That's it, no more — try our new competition.

(Incidentally — 'penultimate' means: the last but one. That's right, we're going to have the last pun-say. Watch for the story of Emo and his Stratocaster in a forthcoming issue!

New competition!

Even the very best of editors (i.e. past and present editors of ETI) have just occasionally been known to err. Our erudite managing editor has pointed out to Roger Harrison that his subheading on page 83 in May ('Play it again, RAM'), whilst amusing, was misquoted. Nowhere in the film 'Casablanca' does Bogart say "Play it again, Sam". Closest is Ingrid Bergman's "Play it once, Sam, for old time's sake". Later in the film Bogart says, "You played it for her, you can play it for me. Play it."

Before you all laugh **too** hard here are 15 well-known quotations. Every single one is incorrect. We're offering a couple of prizes to the first two readers to send us:

- a) the corrected versions if such exist.
- b) the origins of the (correct) versions.
- 1. Elementary, my dear Watson.
- 2. We are the masters now.
- 3. Come up and see me sometime.
- 4. Money is the root of all evil.
- 5. I knew him well, Horatio.
- 6. Survival of the fittest.
- 7. I want to be alone.
- 8. The stuff that dreams are made of.
- 9. To gild the lily.
- 10. I must go down to the seas again.
- 11. First catch your hare.
- 12. Lead on, Macduff.
- 13. Pride goeth before a fall.
- 14. All that glitters is not gold.
- 15. Thou shalt not kill but needst not strive officiously to stay alive.

On the basis that every right-minded reader already takes ETI regularly, we are offering two subscriptions to our competitive (competitive? — Ed) magazine, Electronics Australia.

First prize — one year's subscription to EA.

Second prize — two year's subscription to EA.*

(*No, we haven't got that wrong!)

Send your entries to Dregs' Quotes Competition, ETI magazine, 15 Boundary St, Rushcutters Bay NSW 2011.

UNTIL WE DEVELOPED THE STEREO GROOVE, HI-FI WAS PRETTY HO-HUM!



The world of hi-fi owes a lot to the original and continuing innovation of JVC. Few companies, if any, have done as much to help turn records and record-players into the virtual musical instruments they are today . . or to lead the way in developing so many firsts in the more recent concepts of sound amplifiers, cassette decks and computer-designed speaker

systems. Hi-fi, as we know it today, had its beginnings in 1956, with JVC's development of the 45°/45° groove for stereo records. The fact that this system still remains as the world standard is, in itself, outstanding testimony to the technology of JVC. The development revolutionised not only the record-making industry, in which we've been involved since 1930; it also paved the way for enormous advancement in the design and engineering of record-playing equipment. Now, hi-fi has expanded to



R-S77. Super-A FM/AM Stereo receiver

embrace a wealth of highly-sophisticated electronic equipment; and it's not surprising that JVC has continued to play a leading role in so much of its development.



HR-3660 EA. VHS Colour Video Cassette recorder

THAT WASN'T OUR ONLY FIRST, EITHER.

We also pioneered Japan's television industry, introducing their first TV receiver just over 40 years ago. A more recent innovation is VHS, the home video recording system now gaining world-wide acceptance as *the* system for such equipment. In the course of staying ahead, we've introduced a number of world *firsts* of radical importance: the Quartz Lock turntable is one of them.

THE QUARTZ LOCK TURNTABLE. MANY TIMES MORE ACCURATE.

It stands to reason that if your equipment is at the top end of the range, then your turntable must be capable of comparable performance. Only Quartz Lock ensures this, tying the speed of the turntable to the unvarying pulse of the atom, and providing a level of accuracy far in excess of conventional turntables.



MORE MILESTONES IN HI-FI.

To match the superb quality of Quartz Lock, we produced the S.E.A. graphic equalizer system. Then we refined it to such a degree it even compensates for the effect your furniture has on sound when it leaves the speakers! To expand the capabilities of tape, we designed ANRS and



SEA-80. Stereo Graphic Equalizer

Super ANRS — automatic noise reduction systems which not only reduce distortion and 'hiss' but actually extend the dynamic range of the tape. Similarly, with speakers: at JVC we employ computers in their design to help provide the ultimate in sound reproduction.

AND NOW, SUPER-A.

In its own way, as significant a hi-fi development as the stereo groove. Imagine an amplifier which combines the *best* features of the two recognised amplifier classes (A and B) ... an amp which combines the *efficiency* of one with the *low distortion* of the other. Some engineers said it couldn't be done; but not those at JVC. Enter the Super-A amplifier ... the *latest* JVC *first!*

Distributed and Serviced by....
HAGEMEYER



the right choice

THE FUTURE.

It's already with us. For instance, we were so far ahead in the new metal tape technology that our cassette decks were metal-compatible before the tapes were generally available. And now there's the JVC Electro-Dynamic Servo. Tonearm, damping tonearm resonance by means of a purely electronic system and two thinking linear motors. Who was it who dubbed JVC, the innovators?



TELETEXT

The Information Computer you access on your own Television



- STOCK BROKERS—SHARE MARKET ENTHUSIASTS—Get the latest Stock Exchange and Futures market reports.
- PUNTERS—Get the latest odds on a race and the earliest actual results and dividends.
- Who won the cricket, football, league, tennis—get all the important results.
- What were the lotto, lottery, pool numbers—how much did it pay?
 DID YOU WIN? The results are on Teletext.
- MUM—How much should you be paying for fruit and veggies, meat and poultry.
- DAD—Read the news at your leisure.
- KIDS—Enjoy mastermind, jokes, graphics and puzzles.
- What will the weather be like tomorrow in Brisbane, Sydney, Perth, New York, Athens, London—IT'S ALL ON TELETEXT.

GET ALL THIS INFORMATION and much more from the FREE electronic newspaper of the 80's—YOUR OWN television set with an ADAM 180 TELETEXT ADAPTOR by RADOFIN ELECTRONICS (AUST).

THE ADAM 180 TELETEXT ADAPTOR

RADOFIN ELECTRONICS (AUST)

5 Curlewis Street, Bondi, NSW 2026, AUSTRALIA

AMPOL PE

Telephones: (02) 309 1957 or (02) 309 1904